Affirmative Action Plan Southern Illinois University Edwardsville

Plan Effective Date: Plan Expiration Date:	January 20, 2024 January 19, 2025
EEO Administrator:	Mary Zabriskie Director of Equal Opportunity, Access, and Title IX Coordination
Prepared By:	Mindy Kinnaman Assistant Director of Equal Opportunity, Access, and Title IX Coordination
Establishment's Name:	Southern Illinois University Edwardsville Edwardsville Campus
Establishment's Address:	70 Hairpin Drive Edwardsville, IL 62026

PART ONE

Affirmative Action Plan for Women and Minorities

I. INTRODUCTION

A. History of the University

Southern Illinois University Edwardsville (SIUE) traces its origin to a recommendation in 1956 by the Southwest Illinois Council of Higher Education to locate an institution of higher education in the region bordering Missouri in the greater St. Louis area. The council was convinced that higher education facilities were needed in the Metro-East part of the greater St. Louis area. Council members hired consultants, whose reports documented that need and appealed to Southern Illinois University, 100 miles south, to establish satellite campuses. In 1957, SIUE opened "residence centers" in Alton and East St. Louis, Illinois. The University expected to enroll 800 students. Nineteen hundred applied. By 1959, the number of students had doubled to 3,800, greatly exceeding the physical facilities and demanding services faster than the University could develop and supply them. A planning team investigated sites in the Metro-East counties and selected one just south of Edwardsville. In 1960, the Illinois legislature authorized a bond issue for construction of a new state University campus. Voter approval came in November 1960. After two and one-half years of planning, University officials and area residents attended ground-breaking ceremonies for the first permanent buildings. The Edwardsville campus was created in response to these needs. Classes were first held on the Edwardsville campus in the fall of 1965.

The University Mission is to create an environment of learning, research, and public service that provides the people of Southern Illinois with opportunities and benefits of a comprehensive University. According to the <u>University Statement on Diversity</u>, "All societies and peoples have contributed to the rich mix of contemporary humanity. In order to achieve domestic and international peace, social justice and the development of full human potential, we must build upon diversity and inclusion. ... Integral to this commitment Southern Illinois University Edwardsville strives for a student body and a workforce that is both diverse and inclusive."

SIUE continues to provide educational services and opportunities to citizens of the state, but its commitment goes beyond Illinois. The University is also committed to preparing well-educated, sensitive, and responsible students to make positive contributions to the region, the nation, and the world.

B. Organizational Profile/Organizational Chart - See Appendix C

C. Requirements for Affirmative Action Plan

SIUE is a federal contractor and recipient of federal funds. This Affirmative Action Plan is required by Executive Order 11246, Illinois Human Rights Act as amended, and its implementing guidelines developed by the U.S. Department of Labor's Office of Federal Contract Compliance Programs. The Plan sets forth current and future action the University will take regarding affirmative action and equal employment opportunity. The Plan also includes sections for veteran categories and individuals with disabilities. This Affirmative Action Plan is available for inspection by any employee or applicant for employment upon request, during normal business hours, in the Office of Equal Opportunity, Access, and Title IX Coordination. Interested persons should contact the Office of Equal Opportunity, Access, and Title IX Coordination, Rendleman Hall, Box 1025, Edwardsville, IL, 62026-1025, 618.650.2333 for assistance. The Plan is also available online at http://www.siue.edu/EOA.

II. AFFIRMATIVE ACTION/EQUAL EMPLOYMENT OPPORTUNITY POLICY

A. Policy Statement

As a federal contractor, Southern Illinois University Edwardsville complies with several employment laws and regulations, including, but not limited to, the following:

- Equal Pay Act of 1963
- Titles VI and VII of the Civil Rights Act of 1964
- Executive Order 11246
- The Age Discrimination in Employment Act of 1967
- Title IX of the Educational Amendments of 1972
- Sections 503 and 504 of the Rehabilitation Act of 1973
- The Americans with Disabilities Act Amendments Act of 2008
- The Vietnam Era Veterans' Readjustment Act of 1974
- The Illinois Human Rights Act
- The Rules and Regulations of the Board of Trustees of the Southern Illinois University System.

Southern Illinois University Edwardsville (SIUE) is committed to an academic atmosphere and workplace free from inappropriate conduct of a discriminatory nature and that to the extent provided by the applicable laws, no person shall, on the basis of age, color, disability, marital status, national origin, race, religion, sex, sexual orientation, or veteran status, be denied the benefits of, or be subject to discrimination under, any program or activity which it sponsors or conducts. It is also SIUE's policy to maintain an environment free from discrimination on the basis of sexual harassment.

This policy also assures that employees will receive fair consideration for promotional opportunities and equitable treatment throughout their employment. This includes upgrades, transfers, promotions, recruitment, layoffs, terminations, and rates of pay or other forms of compensation, tenure, and promotions. This policy assures that applicants for employment receive fair consideration for employment opportunities. The Director of Equal Opportunity, Access, and Title IX Coordination is responsible for the continuing development, implementation, and monitoring of the Affirmative Action/Equal Employment Opportunity Policy by:

- Measuring the effectiveness of the University's Affirmative Action Program;
- Providing indications of need for remedial action; and
- Determining the degree to which University goals and objectives are met.

B. Affirmative Action/Equal Employment Opportunity Objectives

In support of this policy, specific objectives include, but are not limited to:

- 1. Recruiting, hiring, training, and promoting persons in all job classifications without regard to age, color, disability, marital status, national origin, race, religion, sex, sexual orientation, or veteran status;
- 2. Ensuring that wages, training, selection for training, transfers, demotions, layoffs, callbacks from layoff, recruitment, hiring, promotions, granting of tenure, discipline, terminations, and all other conditions and privileges of employment are job-related and comply with the principles of affirmative action and equal opportunity;
- 3. Ensuring that reasonable procedures are in place for responding to requests for disability, religious, national origin, and other types of accommodations;
- 4. Establishing goals and objectives to address underutilization and/or underrepresentation of women or minorities; and
- 5. Ensuring equal opportunity in all personnel actions.
- C. <u>Reporting and Monitoring Procedures</u>

The university utilizes internal auditing and reporting systems, which measure the effectiveness of the Affirmative Action Plan. These procedures are described in this Plan.

D. <u>Distribution of Policy</u>

The University's Equal Opportunity Policy statement is available to employees and applicants for employment. The policy is discussed with management employees having responsibility for making employment decisions.

External dissemination includes, but is not limited to, notifying recruitment sources, community organizations, and labor unions.

E. <u>Reaffirmation of Equal Employment Opportunity Policy</u>

Southern Illinois University Edwardsville reaffirms its support of affirmative action/equal employment opportunity as set forth in this policy. Full cooperation and assistance is expected from the University community. Questions regarding this policy should be discussed with the Office of Equal Opportunity, Access, and Title IX Coordination, Rendleman Hall, Box 1025, Edwardsville, IL, 62026-1025, 618.650.2333.

III. ADMINISTRATION OF THE PLAN

A. Overview

This Affirmative Action Plan sets forth action-oriented steps the University commits itself to achieve equal opportunity through affirmative action. This Plan applies to all organizational units administered by or affiliated with Southern Illinois University Edwardsville, including the School of Dental Medicine and the East St. Louis Center.

B. Authority and Responsibility

The primary authority and responsibility for implementing the Affirmative Action Plan resides with the Chancellor of Southern Illinois University Edwardsville. The Vice Chancellors, Deans, Directors, Chairs, and others having supervisory or administrative authority are responsible for ensuring compliance with the principles of affirmative action and equal employment opportunity.

The Director of Equal Opportunity, Access, and Title IX Coordination is responsible for daily implementation of the Affirmative Action Plan as outlined in Section IV.

C. Dissemination of Affirmative Action Plan

The Affirmative Action Plan is updated annually, and copies are distributed to appropriate University administrators. A copy of the plan is available at the Office of Equal Opportunity, Access, and Title IX Coordination and online at www.siue.edu/EOA.

IV. IMPLEMENTATION AND RESPONSIBLITY

A. Chancellor

The Chancellor, as the Chief Executive Officer of the University, assumes final responsibility for implementation of the Affirmative Action Plan.

B. Director, Equal Opportunity, Access, and Title IX Coordination

The Director of Equal Opportunity, Access, and Title IX Coordination is responsible for the continuing development, implementation, auditing, and monitoring of the Affirmative Action Plan. The Director of Equal Opportunity, Access, and Title IX Coordination reports to the Vice Chancellor for Anti-racism, Diversity, Equity, and Inclusion and has the support of higher-level management in carrying out this assignment.

Responsibilities include:

- 1. Developing affirmative action programs and guidelines;
- 2. Identifying affirmative action problem areas;
- 3. Assisting the administration in resolving affirmative action/equal employment opportunity issues;
- 4. Designing and implementing auditing and monitoring systems that:
 - a. Measure the effectiveness of the University's Affirmative Action Plan;
 - b. Provide indication of need for remedial action; and
 - c. Determine the degree to which the University's Affirmative Action goals and objectives are met.
- 5. Serving as liaison between the University and compliance agencies;
- 6. Serving as University liaison with minority and women's organizations and other groups concerned with employment opportunities for protected class members;
- 7. Keeping the University administration informed about developments in equal opportunity and affirmative action; and
- 8. Investigating discrimination complaints.
- C. Office of Institutional Research and Studies

The Office of Institutional Research and Studies will provide appropriate statistical data for analyses and reporting purposes.

D. <u>Human Resources</u>

Human Resources will assist with implementation, monitoring, and assessment of the Plan.

E. Vice Chancellors

The Vice Chancellors' responsibilities include:

- 1. Developing, implementing, and auditing Unit Action Plans when appropriate;
- 2. Assisting the Office of Equal Opportunity, Access, and Title IX Coordination in developing and meeting coordinated goals and objectives within their respective areas;
- 3. Communicating unit goals and objectives to administrators responsible for affirmative action and equal employment opportunity;
- 4. Assisting with reporting procedures required by the University's Affirmative Action Plan; and
- 5. Assuming responsibility for sensitizing administrators regarding their obligations to affirmative action, equal opportunity, and cultural diversity.
- F. Deans, Directors, and Chairs

The Deans, Directors, and Chairs' responsibilities include:

1. Assisting with establishing unit goals and objectives;

- 2. Communicating with minorities, women, students, and community service organizations to enhance recruitment efforts and results;
- 3. Monitoring unit personnel activities, such as hires, promotions, and terminations to determine whether goals and objectives are being met;
- 4. Reviewing qualifications of applicants and employees to ensure that minorities and women are given full consideration for employment opportunities;
- 5. Inspecting work locations to ensure that:
 - a. EEO posters are displayed;
 - b. Campus facilities are integrated; and
 - c. University programs and activities are open and accessible to all employees.
- 6. Conducting evaluations of supervisors' efforts in promoting affirmative action and equal opportunity;
- Assisting in developing Unit Action Plans when required, which summarizes:
 a. Good faith efforts; and
 - b. Goals and timetables for increasing the representation of minority and female employees where appropriate.

G. Managers and Supervisors

Managers and supervisors lend their individual and collective support to affirmative actions and equal opportunity by:

- 1. Identifying minorities and women for possible employment consideration;
- 2. Encouraging minority and female employees to apply for promotional opportunities; and
- 3. Endorsing principles of affirmative action, equal employment opportunity, and cultural diversity.

H. Hiring Officials and Employees

Each employee and hiring official shares the responsibility of ensuring nondiscrimination and achieving our affirmative action goals. It is through this shared responsibility that the University can fulfill its mission of having a diverse and inclusive work and learning environment.

V. RECRUITMENT AND SELECTION POLICIES

A. General Affirmative Action Policies and Guidelines

Southern Illinois University Edwardsville shall provide equal opportunity through the implementation of procedures outlined in this Affirmative Action Plan. Employment policies, practices, and procedures, which produce an adverse impact ¹on members of protected groups are prohibited. All populations of University employees are embraced by this Plan, which includes faculty, professional staff, administrators, Civil Service employees, student employees, veterans, employees with disabilities, and contractors

¹ Adverse impact occurs when a significantly different rate of selection in hiring or other employment decisions work to the disadvantage of a particular work group (minorities, men and/or women).

of services. Clarification and assistance in implementing these policies and guidelines may be obtained from the Office of Equal Opportunity, Access, and Title IX Coordination.

Several guidelines shall apply:

- Position descriptions, duties, and selection criteria shall be job related.
- Recruitment processes shall be conducted in a manner to attract a diverse pool of qualified applicants.
- All selection procedures shall be conducted according to law and this Plan.
- Training programs may be developed and implemented to enhance the University's commitment to affirmative action, equal opportunity, and diversity.
- Compensation, working conditions, and fringe benefits are provided in a nondiscriminatory manner.
- Affirmative action and equal opportunity measures may be taken to address underutilization of protected groups.
- Records pertinent to employment (e.g., copies of advertisements, letters of application, vitae, replies to applicants, recommendations, interview questionnaire notes, priority lists, letters offering appointments, and other pre-employment records) and applicant flow data shall be maintained by hiring units and/or the Office of Equal Opportunity, Access, and Title IX Coordination.
- University positions resulting from receipt of special funds (i.e., grants, gifts, and other external funding sources) may be advertised unless the hiring unit is granted a waiver as outlined in Part V, Section F of this Plan.
- The termination of employees shall be conducted in a non-discriminatory manner. Reasons for termination shall be unrelated to age, color, disability, marital status, national origin, race, religion, sex, sexual orientation, or veteran status, or other factors prohibited by law and this Plan.
- All employees shall have equal and ready access to appropriate University grievance procedures for the redress of alleged discrimination.

B. Policies and Guidelines for Faculty

The governance of the University grants the faculty original jurisdiction in academic matters within the guidelines established by the Board of Trustees, University policies, and other related legal requirements.

The Office of Equal Opportunity, Access, and Title IX Coordination will recommend specific reporting systems and procedures to monitor and implement the following policies and guidelines. When appropriate, the Office of Equal Opportunity, Access, and Title IX Coordination may determine affirmative action deficiencies and recommend specific strategies for schools, departments, or units. All goals and strategies will be established in a manner consistent with the letter and spirit of this Plan.

- 1. Policies and Guidelines for Full-Time Faculty:
 - a. Each unit requesting permission to employ a faculty member shall develop a position description and specific selection criteria that are job-related. Consideration shall also be given to the unit's affirmative action goals and timetables.
 - b. Faculty vacancies shall be advertised openly for a length of time sufficient to allow individuals to apply. Hiring units shall also take steps to identify qualified members of protected groups and inform them of available positions and the University's commitment to affirmative action and equal employment opportunity.
 - c. Hiring units shall affirmatively seek participation and suggestions from members of protected groups during the recruitment/selection process. Every reasonable effort shall be made to diversify the composition of the search and interview committee. The assistance of protected group members is encouraged. Complete records of recruitment/selection activities shall be maintained by the hiring unit for a period of not less than three years.
 - d. When hiring units are deficient in women and minorities, qualified applicants identified as members of a protected group may be interviewed. Such factors as race or gender may be considered as factors (but not the only factor) in the selection process where there are affirmative action goals. A minimum of three qualified applicants generally shall be identified for each full-time faculty position, unless, for compelling reasons, an exception is granted by the Office of Equal Opportunity, Access, and Title IX Coordination as outlined in Part V, Section F of this Plan. If three qualified applicants are not identified, the Office of Equal Opportunity, Access, and Title IX Coordination may recommend further affirmative action efforts as appropriate.
 - e. Conditions and privileges of employment (e.g., research opportunities, teaching loads, committee assignments, and use of facilities) shall be uniformly and without discrimination applied to all individuals performing essentially the same duties with essentially the same competence. Each unit shall provide a working environment that fosters cooperation and participation among all faculty members. Qualified members of protected groups shall be invited to

participate in major research projects, serve on important committees, and participate fully in all other academic matters.

- f. Opportunities for career development, promotion and tenure, salary increases, and fringe benefits shall be provided on an equal basis and in accordance with the law, University policies, and the spirit of this Plan. Units shall be responsive to the potential and unique abilities of all faculty members. Members of protected groups shall be encouraged to take advantage of development opportunities and fringe benefits.
- g. A written offer(s) of employment shall be extended to a successful applicant(s) within 30 days from the date the Office of Equal Opportunity, Access, and Title IX Coordination has approved the search and selection process.
- 2. Policies and Guidelines for Part-Time Faculty
 - a. Units requesting permission to employ a part-time faculty member shall develop position descriptions and specific selection criteria that are job-related.
 - b. Part-time faculty positions shall be advertised locally or regionally for a length of time sufficient to allow interested individuals to apply. Position announcements shall be readily available to members of the protected groups. Hiring units shall also take positive steps to inform qualified women and minorities of the available positions and the University's commitment to affirmative action and equal employment opportunity. The hiring unit shall maintain complete records of the recruitment/selection activities for a period of not less than three years.
 - c. When the hiring unit is deficient in protected group representation, qualified applicants identified as members of a protected group may be interviewed. Such factors as race or gender may be considered, but not the only factor, when there are affirmative action goal deficiencies. Hiring units shall maintain clear and specific justifications for all selections and rejections for a period of not less than three years.
 - d. Benefits, privileges, compensation, and conditions for part-time appointments and opportunities shall be provided on an equal basis and in accordance with the spirit of this Plan and applicable University policies.
 - e. A written offer(s) of employment shall be extended to a successful applicant(s) within 30 days from the date the Office of Equal Opportunity, Access, and Title IX Coordination approved the search and selection process.
- 3. Policies and Guidelines for Distinguished Visiting Faculty:

- a. Units employing a distinguished visiting faculty member shall conduct a selection process in accordance with this Plan and University policies. Units shall remain aware of the University's commitment to affirmative action and seek to ensure the inclusion of qualified members of protected groups as distinguished visiting faculty members.
- b. A written offer(s) of employment shall be extended to a successful applicant(s) within 30 days from the date the Office of Equal Opportunity, Access, and Title IX Coordination approved the search and selection process.
- 4. Policies and Guidelines for "Acting" Academic Positions:
 - a. When pressing administrative concerns preclude normal recruitment and selection procedures, individuals may be appointed to serve in an "acting" capacity. The Unit shall present clear and specific documentation of the reasons for the "acting" appointment and justification for the selection to the Office of Equal Opportunity, Access, and Title IX Coordination.
 - b. The Unit shall conduct a search for the permanent position within one calendar year. The Unit shall follow University procedures and guidelines for the recruitment/selection for the permanent position unless an approved exception is granted (see Part V, Section F).
 - c. A written offer(s) of employment shall be extended to a successful applicant(s) within 30 days from the date the Office of Equal Opportunity, Access, and Title IX Coordination has approved the search and selection process.
- 5. Policies and Guidelines for Graduate Assistant Positions:
 - a. Units requesting graduate assistants shall develop a position description and specific selection criteria that is job-related.
 - b. Graduate assistant positions shall be advertised for a length of time sufficient to allow interested individuals to apply. Hiring units shall take positive and demonstrable steps to identify qualified members of the protected groups and inform them of the available position and the University's commitment to affirmative action and equal employment opportunity.
 - c. Benefits, privileges, compensation, and conditions of a graduate assistant position shall be provided on an equal basis in accordance with applicable University policies.
 - d. Hiring units shall maintain clear and specific justifications for all selections and rejections for a period of not less than three years.
- 6. Policies and Guidelines for Consultants and Contracted Services

- a. Units seeking consultants and contracted services shall take positive steps to identify members of the protected groups who are qualified to render the needed services.
- b. Units shall maintain records of the services received, as well as affirmative action profile data on selected consultants.

C. Policies and Guidelines for Administrators and Professional Staff

Administrators and professional staff perform a variety of specialized managerial functions. All goals and strategies pertaining to employing administrators and professional staff will be established in a manner consistent with this Plan.

- 1. Policies and Guidelines for Full-Time Administrators and Professional Staff:
 - a. Each unit requesting permission to employ a full-time administrator or professional staff employee shall develop a position description and specific selection criteria that are job-related.
 - b. Administrative and professional staff openings shall be advertised for a length of time sufficient to allow interested individuals to apply. Hiring units shall also take positive steps to identify qualified members of the protected groups and inform them of the openings and the University's commitment to affirmative action and equal opportunity.
 - c. Hiring units shall affirmatively seek participation and guidance from members of protected groups during the recruitment/selection process. Every reasonable effort should be made to diversify the composition of search and interview committees. The participation of protected group members is encouraged. Complete records of the recruitment/selection activities shall be maintained by the hiring unit for a period of not less than three years.
 - d. Race or gender may be considered as factors (but not the only factor) in the selection process when there are affirmative action goals.
 - e. A minimum of three qualified applicants shall be identified for each full-time administrative and professional staff position. If three qualified applicants are not identified, the Office of Equal Opportunity, Access, and Title IX Coordination may recommend further affirmative action efforts as appropriate.
 - f. Conditions and privileges of appointment (e.g., fiscal authority, office space, support budgets, and other conditions of appointment) shall be provided uniformly and without discrimination to individuals performing essentially the same duties with essentially the same competence. Each unit shall provide a

working environment that fosters cooperation and participation among all employees.

- g. Opportunities for career development, promotion, salary increases, and fringe benefits shall be provided on an equal basis and in accordance with applicable University policies and this Plan. Members of protected groups shall be encouraged to take advantage of available developmental opportunities.
- h. A written offer(s) of employment shall be extended to a successful applicant(s) within 30 days from the date the Office of Equal Opportunity, Access, and Title IX Coordination approved the search and selection process.
- 2. Policies and Guidelines for Part-Time Administrators and Professional Staff:
 - a. Units requesting to employ a part-time administrative or professional staff person shall develop a position description and specific selection criteria that relate directly to job functions.
 - b. Part-time administrative and professional staff positions shall be advertised openly for a length of time sufficient to allow interested individuals to apply. Position announcements shall be readily available to members of the protected groups. Hiring units shall also take positive steps to identify qualified members of the protected groups and inform them of the available position and the University's commitment to affirmative action and equal opportunity. Complete records of the recruitment/selection activities shall be maintained by the hiring unit for a period of not less than three years.
 - c. The benefits, privileges, compensation, and conditions of part-time administrative and professional staff appointments, opportunities for career development, promotions, and other related employment decisions shall be provided on an equal basis and in accordance with the applicable University policies and this Plan. Qualified members of protected groups shall be encouraged to seek the full benefit from development opportunities.
 - d. Changing the status of part-time administrative and professional staff employees shall be conducted in a manner consistent with the affirmative action, personnel, and University policies.
 - e. A written offer(s) of employment shall be extended to a successful applicant(s) within 30 days of the date of approval of the selection and hiring process by the Office of Equal Opportunity, Access, and Title IX Coordination.
- 3. Policies and Guidelines for "Acting" Administrative and Professional Staff Positions:

- a. When pressing administrative concerns preclude normal recruitment and selection procedures, individuals may be appointed to serve in an "acting" capacity. Units requesting an "acting" appointment shall review the professional qualifications of various employees who could, with minimal or no training, fill the "acting" position, giving particular attention to all qualified individuals. The unit shall present clear and specific documentation of the reasons for the "acting" appointment and justifications for the selection to the Office of Equal Opportunity, Access, and Title IX Coordination.
- b. The unit shall conduct a search for the permanent position within one calendar year. The unit shall follow University procedures and the guidelines of this Plan in the recruitment/selection process for the permanent position, unless an exception is granted (see Part V, Section F).
- c. A written offer(s) of employment shall be extended to a successful applicant(s) within 30 days from the date the Office of Equal Opportunity, Access, and Title IX Coordination approves the search and selection process.
- 4. Polices and Guidelines for Consultants and Contracted Services:
 - a. Units seeking consultants and contract services shall take positive steps to identify members of the protected groups who are qualified to render the needed services.
 - b. Units shall maintain records of the services received, as well as affirmative action profile data on the selected consultants.

D. Policies and Guidelines for Civil Service Employees

The selection and hiring process for Civil Service staff at SIUE is governed by the State Universities Civil Service System, negotiated contracts, and/or memoranda of understanding. The specific employment policies and procedures of the Civil Service System may vary according to position classifications.

- 1. Policies and Guidelines for Full-Time Status Civil Service Employees:
 - a. Each unit requesting the employment of a full-time Civil Service employee shall use the Civil Service position descriptions and qualifications appropriate for the job classification as determined by Human Resources. When the hiring unit is deficient in protected group representation or if the available position classification underutilizes the protected groups, the unit may consider employing an apprentice, learner, or trainee for available positions, provided the unit has adequate personnel and resources to offer appropriate training programs.

- b. With some exceptions related to collective bargaining agreements or to memoranda of understanding, available full-time status Civil Service positions shall be advertised openly for a length of time sufficient to allow interested individuals to apply. In addition, positive steps shall be taken to identify qualified protected group members and inform them of the available positions and the University's commitment to affirmative action.
- c. Employment examinations and/or oral board reviews shall be conducted in accordance with Civil Service rules in a non-discriminatory manner. Special testing accommodations shall be available for individuals with disabilities. Efforts shall be made to include qualified members of the protected groups on examining boards.
- d. After completion of the recruitment process and the entry of applicants to the appropriate register, the hiring unit shall interview and select the applicant from those referred by Human Resources in accordance with Civil Service rules and this Plan. Hiring units shall maintain clear and specific justifications for selections and rejections for a period of not less than three years.
- e. Rates of compensation shall be determined by the position classification and the skills and experience of the applicant, according to Civil Service rules, University policies, and/or collective bargaining agreements.
- f. Fringe benefits and conditions of employment (e.g., insurance programs, retirement benefits, leaves, credit union privileges, and other benefits) shall be provided uniformly to all individuals performing essentially the same duties in accordance with law, Civil Service rules, collective bargaining agreements, and/or University policies.
- g. Opportunities for career development, promotion, and retraining shall be available to all full-time status Civil Service employees in a non-discriminatory manner and in accordance with Civil Service rules, collective bargaining agreements, applicable University policies, and the spirit of this Plan. Members of the protected groups shall be encouraged to take advantage of available development opportunities and benefits.
- 2. Policies and Guidelines for Part-Time Status Civil Service Employees:
 - a. Units requesting a part-time status Civil Service employee shall use the Civil Service position descriptions and qualifications appropriate for the job classification as determined by Human Resources.
 - b. With the exception of those part-time status Civil Service positions governed by collective bargaining agreements, part-time status Civil Service positions shall be advertised openly for a length of time sufficient to allow interested individuals to apply. Positive steps shall also be taken to identify qualified

members of the protected groups and inform them of the available position and the University's commitment to affirmative action.

- c. All employment examinations and/or oral board reviews shall be conducted in accordance with Civil Service rules in a non-discriminatory manner, without regard for such factors as age, color, disability, marital status, national origin, race, religion, sex, sexual orientation, or veteran status. Special testing accommodations shall be available for qualified disabled individuals. Efforts shall be made to include qualified members of the protected groups on examining boards.
- d. After completion of the recruitment process and the entry of applicants to the appropriate register, the hiring unit shall interview and select an applicant from those referred by Human Resources in accordance with Civil Service rules and this Plan. Hiring units shall maintain clear and specific justification for all selections and rejections for a period of not less than three years.
- e. Fringe benefits and conditions of employment (e.g., insurance programs, retirement benefits, leaves, credit union privileges, and other benefits) as applicable for part-time Civil Service positions shall be provided uniformly and without discrimination to all individuals performing essentially the same duties in accordance with law, Civil Service rules, collective bargaining agreements, and/or University policies.
- f. Opportunities for career development, promotion, and retraining opportunities shall be provided in a non-discriminatory manner and in accordance with Civil Service rules, collective bargaining agreements, applicable University policies, and this Plan. Members of protected groups shall be encouraged to take advantage of such opportunities and benefits available to part-time Civil Service employees.
- g. Changing the status of part-time Civil Service employees shall be conducted in a manner consistent with Civil Service rules, applicable collective bargaining agreements, and the affirmative action goals and timetables of the unit.

E. Policies and Guidelines for Student Employees

Students are employed to perform a variety of functions throughout the University. The Office of Student Financial Aid shall develop and implement general policies and procedures that govern the Student Work Program in accordance with the law, Board of Trustees and University policies, and the general employment policies of this Plan. The Office of Equal Opportunity, Access, and Title IX Coordination may develop guidelines for monitoring student work positions.

1. Units desiring to hire a student worker shall develop a position description and specific selection criteria that relate directly to job function.

- 2. All student work positions shall be advertised for a length of time sufficient to allow interested individuals to apply. The Office of Student Financial Aid shall take positive steps to inform members of protected groups of available positions and the University's commitment to affirmative action and equal employment opportunity.
- 3. The Office of Student Financial Aid shall refer applicants in accordance with appropriate University policies and without regard for such factors as age, color, disability, marital status, national origin, race, religion, sex, sexual orientation, or veteran status.
- 4. Hiring and selection decisions shall be based on non-discriminatory job-related criteria.
- 5. Salaries and/or wages paid to students shall be consistent with the Office of Student Financial Aid and the University's pay guidelines.
- F. Waiver of Search Requirements

Every effort should be made to advertise, post, and evaluate applicants for vacant positions. Additionally, promotional opportunities should generally be filled through a competitive process. Search procedures have been developed in order to ensure an open and competitive process to fill vacant positions. Filling vacancies through the search process assures that the University maintains compliances with Federal and state affirmative action legislation, in addition to offering assurance that units are hiring the most qualified candidates. However, in rare instances, a limited number of appointments and some promotions may be made without going through standard search procedures.

These positions are eligible for search waiver requests due to (a) the existence of University policy guidelines governing the appointment or search process; (b) urgent departmental/unit teaching needs that cannot be addressed through the normal search process (i.e., increased class enrollment at the beginning of a semester requiring an immediate teaching appointment); or (c) the unique talents and skills required for the position. Any request for a search waiver should include documentation of how the individual for whom the waiver is sought was identified.

Note: The eligibility of a position for a search waiver does not exempt a position from affirmative action requirements and equal employment opportunity regulations, including documenting good faith efforts to achieve diversity and ensuring non-discrimination.

To obtain a waiver, a Request for Waiver of Search Process form must first be approved by the appropriate Vice Chancellor and then submitted for consideration and approval to the Office of Equal Opportunity, Access, and Title IX Coordination. Refer to the EOA website regarding "Hiring Forms" for more information. https://www.siue.edu/eoa/affirmative-action-planning-hiring/hiring-forms.shtml.

VI. ANALYSES

To meet compliance requirements, the University prepares a series of reports. These reports are a major component of the compliance function and the basis for conducting analyses required by Executive Order 11246. These analyses help identify areas of progress and good faith efforts, as well as areas needing further attention. The Office of Institutional Research and Students and Human Resources provide employment data for these analyses.

A. Workforce Analyses

1. Utilization Analysis

The Utilization Analysis is comprised of three reports summarizing certain aspects of the University Workforce. These reports include the Job Group Analysis, Availability Analysis, and the Underutilization Analysis. The Job Group Analysis displays the Workforce combined into job groups (defined as one or more jobs with similar content, wage rates, and opportunities) and shows where women and minorities are employed throughout the University.

The Availability Analysis calculates availability estimates for women and minorities for each job group. These estimates are used in the goal-setting process.

The Underutilization Analysis compares the current availability rates to current incumbency rates for women and minorities. This comparison is the basis for the establishment of placement goals for women and minorities. Data on women and minorities are analyzed separately to determine their respective utilizations, availability rates, and placement goals. After accomplishing the utilization analysis and determining whether or not underutilization exists², goals equal to availability rates are set in job groups in which underutilization occurs. Only full-time employee counts are included in the analyses.

2. EEO-6 Categories

The University's workforce is grouped into seven macro-groups for reporting purposes. These categories and their corresponding 2-digit identification codes are:

- 01 Executive, Administrative, Managerial
- 02 Faculty
- 03 Professional/Non-Faculty

² If the availability rare for a particular job group is larger than the corresponding utilization rate, then that job group is cited as being underutilized for that affected class. Goals are not established for those job groups in which utilization is equal to or greater than availability.

- 04 Secretarial and Clerical
- 05 Technical and Paraprofessional
- 06 Skilled Crafts
- 07 Service Maintenance
- 3. Job Groups

Job Groups consist of job titles that are similar and based on guidelines outlined in 41 CFR 60-2.12:

- Contain similar job content, compensation, and opportunities.
- Parallel employment categories used in published data on the availability rates for minorities and women.
- Reflect, as nearly as possible, the logical structure inherent to the University.
- Where appropriate, a job group will contain a sufficient number of employees for valid statistical analysis.

Job Groups are listed in Appendix F.

4. Determination of Availability

Availability is an estimate of the percentage of qualified women and minority candidates that are available for employment for each job group. This estimate is used as a benchmark to determine if barriers exist to women and minorities in the University's workforce.

In accordance with 41 CFR 60-2.14, the University considered the following factors in determining availability:

- The percentage of women and minorities with the requisite skills available within what would be deemed a reasonable recruitment area (external availability).
- The percentage of women and minorities available within the SIUE workforce who are promotable, transferable, trainable (internal availability).
- 5. Reasonable Recruitment Area (Geographical)

The University's recruitment area has been identified for each job group through determining what may be the most likely and reasonable areas in which we may identify candidates for our positions. In determining the reasonable recruitment areas, SIUE takes appropriate measures to assure that areas are not drawn in such a way that may exclude potential women or minority candidates.

6. Determination of Internal Availability

SIUE analyzes promotion and other internal movements to determine which job groups serve as feeder groups. We use this data to determine who is promotable, transferable, and trainable within the institution. Furthermore, we have taken appropriate measures to ensure that internal availability is not constructed in such a way that has the effect of excluding women and minorities.

7. Goal Analysis

This analysis measures the overall goal performance of the University and identifies areas where good faith efforts occurred. Goals are established for job groups in which women and minorities are underutilized. Goals represent placement rates for the current year. For example, if the availability rate for female faculty is 20%, then the corresponding goal or placement rate is 20% for that year. Therefore, a unit having ten placement opportunities should hire two females.

The Office of Equal Opportunity, Access, and Title IX Coordination distributes and discusses unit goals with appropriate administrators. Vice Chancellors, Deans, Chairs, Directors, Managers, and Supervisors review goals established for their areas and develop plans to meet these goals. Human Resources also receives copies of this information to assist units with meeting goals.

8. Use of Placement Goals

Placement goals are important because they provide a means for quantitative evaluation. Goals are not quotas and are not used to discriminate against any applicant or employee. Goals are established and reviewed annually. Moreover, the University's establishment of placement goals does not constitute a finding or admission of discrimination.

- B. Personnel Activity Analyses
 - 1. Applicant Flow and Hire Analysis

Affirmative Action information is maintained on applicants seeking employment with the University. The Office of Equal Opportunity, Access, and Title IX Coordination maintains applicant flow data on faculty, administrative and professional staff applicants, while Human Resources keeps information on applicants applying for Civil Service positions. This analysis determines the rate at which applicants and employees apply for and are selected for employment opportunities.

2. Promotional Analysis

This analysis measures how successful women and minorities were in applying for and obtaining advancement within their areas of employment or in other areas within the University. This analysis is conducted for both faculty and non-faculty promotions.

3. Termination Analysis

Terminations are defined as any separation from University employment (voluntary or involuntary). The Office of Equal Opportunity, Access, and Title IX Coordination reviews terminations periodically to identify areas of potential adverse impact for women and minorities.

VII. <u>IDENTIFICATION OF PROBLEM AREAS</u>

Southern Illinois University Edwardsville performs in-depth analysis of its total employment process to determine if there are areas where minority and/or female groups may face impediments to equal opportunity. The following analyses are conducted in order to reveal any potential problem areas:

1. **Placement Goals:** An analysis of incumbency versus availability is performed to determine whether there are problems of minority or female utilization. Whenever a problem exists, as defined by the methodology Southern Illinois University Edwardsville uses, Placement Goals are set (see the Placement Goals report in Appendix B).

For job groups that have Placement Goals, steps will be taken to encourage and increase the percentage of qualified females and/or minorities applying for positions both externally and internally. These steps may include, as appropriate, but are not limited to the following:

- Recruiting at colleges and universities with a significant percentage of minority and female students;
- Publishing job advertisements in newspapers and/or magazines that target females and/or minorities;
- Offering mentorship programs for female and minority employees;
- Offering job training to females and minorities currently employed by the University in order to increase their chances of advancing within the University;
- Offering tuition reimbursement to employees to obtain training that will increase their chances of advancing within the University;
- Using recruitment companies that specifically target females and minorities; and
- Continuing to use the services of their State Employment Service.
- 2. Review of Employment Decisions: Review of employment decisions is made in order to determine whether or not females/minorities are selected at a less favorable rate than males/non-minorities.

Review of Hires/Promotions: Whenever females/minorities are selected at a lower rate than males/non-minorities, a review of the applicant flow is conducted to determine the possible reasons why females/minorities were not selected at a more favorable rate. If the University is attracting fewer than expected females/minorities that fit the qualifications for the job groups, good faith efforts will be put into place to attempt to improve the applicant flow of qualified females/minorities.

Review of Terminations: For non-voluntary terminations, if females/minorities are being terminated at a higher rate than males/non-minorities, a review of the employee files will be made to ensure that the University is applying its policies and procedures for termination equally for protected, as well as non-protected, classes.

3. **Compensation:** Compensation is reviewed at least annually in order to determine if there are significant discrepancies in pay when comparing female to male rates of pay and minorities versus non-minorities rates of pay. If discrepancies do exist, a thorough review is conducted to determine if the difference in pay is justified due to appropriate factors. If the difference in pay cannot be justified, Southern Illinois University Edwardsville will put a plan in place to address the issue.

VIII. <u>INTERNAL AUDITING AND REPORTING</u>

The University Auditing and Monitoring systems measure the overall effectiveness of the Affirmative Action Plan. These systems include procedures for auditing and monitoring goal progress, as well as analyzing employment activities. The Office of Equal Opportunity, Access, and Title IX Coordination is responsible for implementing these systems as outlined below.

A. Internal Audits

Internal Audits consist of periodically reviewing personnel activities (e.g., hires, promotions/transfers, terminations, and other related employment activities) by job groups having the greatest impact on the University's affirmative action goals and objectives. Other auditing steps include:

- 1. Reviewing the selection process, specifically how decisions are made, criteria used, and documentation supporting such decisions, especially where women and minorities are applicants.
- 2. Auditing selection and hiring processes in goal-related job groups.
- 3. Developing programs to assist units in meeting AA/EEO goals and objectives.

These and other audit tools enhance the University's ability to assess its equal employment opportunity commitment.

B. <u>Reports</u>

The University will maintain all necessary reports and supporting data necessary for auditing and monitoring purposes. These reports focus on goal progress, good faith efforts, problem areas, and include summaries of AA/EEO trends and patterns.

C. Monitoring

The University monitors its selection and hiring procedures to ensure that applicants and employees are afforded equal opportunity in employment and advancement opportunities. These include hires, promotions, transfers, and upgrades. To enhance this process, the Office of Equal Opportunity, Access, and Title IX Coordination will:

- 1. Monitor opportunities occurring in goal-related areas.
- 2. Inform hiring official or a search committee when a position is targeted for monitoring purposes. The committee or hiring official may:
 - a. Meet with the Office of Equal Opportunity, Access, and Title IX Coordination concerning monitoring procedures.
 - b. Develop a written recruitment plan designed to attract women and minority applicants.
 - c. Develop an interview questionnaire that:
 - 1. Is job-related, and
 - 2. Solicits information useful in selecting candidates.
 - d. Review applicant pool with the Office of Equal Opportunity, Access, and Title IX Coordination within the following stages:
 - 1. After the close of the advertising period but before the review and selection process starts;
 - 2. After the first "cut" of applicants; and
 - 3. After finalists are selected.
 - e. Provide specific reasons why candidates are selected or rejected, focusing on applicants' education, experience, and background.
- D. Documentation of Selection Process

Documentation of the selection process is an essential personnel practice, not only for affirmative action purposes but for use as a written record of how employment decisions are made. Departments are responsible for retaining all materials associated with personnel selection decisions for up to three (3) years. This includes copies of advertisements, resumes, correspondence with applicants, scoring or rating sheets, and other materials associated with the selection process. These materials are available to the Office of Equal Opportunity, Access, and Title IX Coordination upon request.

IX. ACTION-ORIENTED PROGRAMS

The University continually develops procedures to address areas cited in Appendix B during the currently plan year, including employment practices to ensure that equal employment policies and procedures are being carried out.

- The Office of Equal Opportunity, Access, and Title IX Coordination will continue Monitoring hiring practices in job groups where underutilization ³ or underrepresentation⁴ have been identified in Utilization Analysis.
- The Office of Equal Opportunity, Access, and Title IX Coordination will develop appropriate procedures to address the underutilization and concentration of women and minorities within the workforce.
- The Office of Equal Opportunity, Access, and Title IX Coordination will deliver ongoing search and selection training for search committees when the position is in job groups where underutilization or underrepresentation has been identified.
- The Office of Equal Opportunity, Access, and Title IX Coordination, in concert with Human Resources, will continue its outreach to recruit, hire, and retain Hispanic and American Indian/Alaskan Native applicants and employees.
- The Office of Equal Opportunity, Access, and Title IX Coordination continues to review personnel activities, including hiring, selection, and terminations to ensure that those activities are free from discriminatory actions.
- The Office of Equal Opportunity, Access, and Title IX Coordination will develop other appropriate auditing measures to assess the University's compliance status, where and when appropriate.

X. <u>COMPLIANCE GUIDELINES</u>

A. Sex Discrimination

SIUE is committed to maintaining work and educational environments free of discrimination. In keeping with this commitment, the University does not tolerate discrimination against any employee, student, or applicant because of gender or sex. Personnel policies and practices are reviewed to ensure that:

1) Policies and practices relating to promotion, training programs, and educational programs conform to these Guidelines and the Illinois Human Rights Act.

³ Underutilization occurs when there are fewer minorities and/or women in a specific job group than is reasonably expected by their availability.

⁴ Underrepresentation occurs when minorities and/or women are located in job groups in numbers significantly fewer than would be expected in terms of their overall representation in the University's Workforce.

- 2) Employment advertising contains no sex or gender bias and contains the words "SIUE is an equal opportunity employer."
- 3) Employment policies and practices apply equally to either gender.
- 4) Fringe benefits are accorded equally, regardless of gender.
- 5) Wages and salaries are set on the basis of job content and responsibility and not gender.
- 6) Employment will not be denied because of an applicant's pregnancy (The Pregnancy Disc. Act of 1978).
- 7) Personnel actions are not based upon general assumptions about employment characteristics of women, nor on stereotyped characterizations of the sexes, nor on arbitrary preferences of hiring personnel.
- 8) The University will consider women and men for all jobs unless sex is a bona fide occupation qualification.

B. Family Medical Leave Act

The Family Medical Leave Act of 1993 (FMLA or Act) allows "eligible" University employees to take job-protected, unpaid leave, or to substitute appropriate paid leave if the employee has earned or accrued it, for up to a total of 12 workweeks in any 12 months because of the birth of a child or to care for a newborn child, because of the placement of a child with the employee for adoption or foster care, because the employee is needed to care for a family member (child, spouse, or parent) with a serious health condition, or because the employee's own serious health condition makes the employee unable to perform the functions of their job. In certain cases, this leave may be taken on an intermittent basis, rather than all at once, or the employee may work a part-time schedule.

(a) An employee on FMLA leave is also entitled to have health benefits maintained while on leave as if the employee had continued to work instead of taking the leave.

(b) An employee generally has a right to return to the same position or an equivalent position with equivalent pay, benefits, and working conditions at the conclusion of the leave. The taking of FMLA leave cannot result in the loss of any benefit that accrued prior to the start of the leave.

(c) The University has a right to 30 days advance notice from the employee where practicable. In addition, the University may require an employee to submit certification from a health care provider to substantiate that the leave is due to the serious health condition of the employee or the employee's immediate family member. Failure to comply with these requirements may result in a delay in the start of FMLA leave.

Pursuant to a uniformly applied policy, the University may also require an employee present a certification of fitness to return to work when the absence was caused by the employee's serious health condition. The University may delay restoring the employee to employment without such certificate relating to the health condition which caused the employee's absence. [60 FR 2237, Jan. 6, 1995; 60 FR 16383, Mar. 30, 1995]

The University personnel policies comply with Federal and state guidelines in that employment will not be terminated or otherwise placed in jeopardy due to an employee's pregnancy, childbirth, or related medical conditions. Employees may be eligible for up to 12 workweeks of unpaid leave during any 12-month period.

C. Sexual Harassment

Sexual harassment is a form of discrimination and is prohibited by University policy. The University's Sexual Harassment Policy and Procedures gives examples of prohibited conduct, the discipline that can be expected for engaging in such behavior, and procedures for handling complaints and conducting investigations.

Individuals seeking more information regarding allegations of sexual harassment should contact the Office of Equal Opportunity, Access, and Title IX Coordination, Room 3310, Rendleman Hall, 618.650.2333. Copies of the University's Sexual Harassment Policy and the University's Sexual Harassment Complaint Procedures are available online at the following sites:

 $\frac{https://siusystem.edu/board-of-trustees/legislation/board-legislation-policies.shtml\#7D}{}$

https://www.siue.edu/policies/table-of-contents/2c5.shtml

D. Religion and National Origin

The University prohibits discrimination based on religion and/or national origin. Religious beliefs, religious observances and practices of students and employees may be accommodated, unless an accommodation causes an undue hardship on the University. To determine whether an accommodation is unreasonable, the University considers at least the following factors:

- University necessity,
- Financial cost and expenses to the University, and
- Personnel problems that may result from an accommodation.

Questions regarding religious and/or national origin accommodations should be addressed to the Office of Equal Opportunity, Access, and Title IX Coordination.

E. <u>Women and Minorities Not in the Workplace</u>

The University will notify women and minorities not currently in the workforce of employment opportunities. Openings will be posted with local and state agencies and groups and organizations with clients who are either women and/or minorities.

F. Review of Qualifications and Obligations to Individuals with Disabilities and Veterans

The University periodically reviews job descriptions and job qualifications to ensure that individuals with disabilities, disabled veterans, qualified protected veterans are not being unfairly eliminated from employment considerations. SIUE takes affirmative action to employ, advance in employment, and otherwise treat qualified individuals with a disability without regard to their disability, including, but not limited to, recruitment, employment, promotion, compensation, training, layoffs, transfers, terminations, and job benefits.

G. Identification Invitation

The University will post notices inviting veterans and individuals with disabilities to identify themselves for affirmative action purposes. These notices are posted in Human Resources. Such information is strictly confidential and used for affirmative action purposes.

H. Compensation

The University does not reduce an employee's wages or salary because of disability income, pension, or other similar sources of payment.

I. Age Discrimination

The University prohibits discrimination on the basis of age in employment, benefits, training, promotional opportunities, terminations, wages and hours, and other related employment activities. It is against University policy to discriminate against a person age 40 or older. It is also illegal to discriminate against individuals within the group based on age. For example, preferring someone in their 40s over someone in their 50s.

J. Listing of Employment Openings

The University provides copies of current openings to the Vietnam Veterans Outreach Programs, the Illinois Employment Security Agency, and other related community organizations and agencies.

K. Coverage and Waivers

The University complies with all applicable coverage and waivers concerning affirmative action for individuals with disabilities, disabled veterans, and qualified protected veterans when appropriate.

L. Physical and Mental Qualifications

- 1. The University makes known its policy regarding physical and mental qualifications of individuals with disabilities, disabled veterans, and qualified protected veterans.
 - a. The University takes affirmative action to employ, advance, and otherwise treat individuals with disabilities, disable veterans, and qualified protected veterans without discrimination.
 - b. The University complies with rules, regulations, and relevant orders of the Secretary of Labor, issued pursuant to Section 503 of the Vocational Rehabilitation Act of 1973, Sec. 402 of the Vietnam Era Veterans' Readjustment Assistance Act of 1974, and the Americans with Disabilities Act of 1990.
- 2. The University may require an employee to undergo a comprehensive medical, mental, physical and/or psychological examination prior to employment or promotion provided that the results of such examination are used to meet the requirements of this Plan.
- 3. The University maintains confidential information obtained from any source regarding an applicant's or employee's physical or mental condition, except under the following conditions:
 - a. Supervisors and Managers are informed of restrictions of work or duties of individuals with disabilities regarding accommodations.
 - b. Medical and safety personnel are notified if a condition requires emergency treatment.
 - c. Government officials are provided relevant and appropriate information when reviewing compliance requirements or complaints.

M. Promotions and Transfers

The University will make a good faith effort to advance and promote qualified individuals with disabilities, disabled veterans, and qualified protected veterans, when appropriate, through affirmative action efforts.

N. Good Faith Efforts

The University will make a good faith effort to recruit qualified individuals with disabilities, disabled veterans, and qualified protected veterans not currently in the workforce, through affirmative action efforts.

O. Individuals with Disabilities

The University fully embraces the policy of affirmative action and equal opportunity for individuals with disabilities as required by the Rehabilitation Act of 1973, the Vietnam Era Veterans' Readjustment Assistance Act of 1974, the Americans with Disabilities Act Amendments Act of 2008 (ADAAA), and the Illinois Humans Rights Act as amended. The University prohibits discrimination on the basis of disability in employment practices and policies or the provision of services, educational programs and activities, and other programs or benefits offered by Southern Illinois University Edwardsville.

University employees, students, applicants for employment and others needing information or seeking assistance regarding accommodations or complaint procedures may contact the University's ADAAA Coordinator in the Office of Equal Opportunity, Access, and Title IX Coordination, Room 3310, Rendleman Hall, 618.650.2333. Students seeking assistance or information can contact ACCESS. Their website is located at <u>https://www.siue.edu/access/</u>.

P. Determination of Disability

The University may require an employee to provide medical documentation of impairment or may require the employee to undergo a medical examination to determine a person's disability and any reasonable accommodation if appropriate.

The University prohibits employment discrimination against "<u>qualified individuals</u> <u>with disabilities.</u>" A qualified individual with a disability is:

• An individual with a disability who meets the skill, experience, education, and other job-related requirements of a position held or desired and who, with or without reasonable accommodation, can perform the essential functions of a job.

A person with a "disability" is an individual who:

- Has a physical or mental impairment that substantially limits one or more of their major life activities;
- Has a record of such an impairment; or
- Is regarded as having such an impairment.

Q. Request for an Accommodation

The University will attempt to make good faith efforts to analyze requests (written or verbal) for an accommodation and enter into an interactive process with the requester, the requester's supervisor, the University ADAAA Coordinator, and Human Resources to determine whether a reasonable accommodation exists or is appropriate.

Individuals who feel their request for an accommodation was not given serious consideration may contact the EOA for assistance.

R. Filing Complaints of Discrimination

The University has adopted policies and procedures against discrimination and harassment. Any SIUE employee, student, applicant for employment or admission, or participant in an University program or activity who believes they have been unlawfully discriminated against on the basis of age, color, disability, marital status, national origin, race, religion, sex, sexual orientation, or veteran status may contact the Office of Equal Opportunity, Access, and Title IX Coordination, Rendleman Hall, Room 3310, 618.650.2333. Copies of the University's Non-Discrimination Complaint Procedures and Sexual Harassment Complaint Procedures are available at <u>www.siue.edu/EOA</u>.

S. <u>Title IX Compliance</u>

The University fully complies with the provisions of Title IX of the Education Amendment of 1972, which prohibits discrimination on the basis of sex in University activities and programs, including Intramural and Intercollegiate Athletics. See Appendix E for Title IX Policy Statement.

T. Illinois Laws

The University complies with appropriate provisions of the Illinois Constitution, the Illinois Human Rights Act, the State Officials and Employees Ethics Act, and other Illinois statues that prohibit discrimination⁵.

⁵ The IL Human Rights Act (775 ILCS 5/101), IL Worker's Compensation Retaliation Act (820 ILCS 305/4), IL Minimum Wage Law (820 ILCS 105/1), IL Equal Pay Act of 2003 (820 ILCS 112/1), The Victim's Economic Security and Safety Act (820 ILCS 180/1), Family Military Leave Act (820 ILCS 151/1), Civil Rights Act of 2003 (740 ILCS 23/1), IL Whistleblower Act (740 ILCS 174), IL Educational Labor Relations Act & Public Sector Labor Relations Act, and the IL Right to Privacy in Workplace (820 ILCS 55/1).

PART TWO

Affirmative Action Plan for Qualified Individuals with Disabilities and Qualified Protected Veterans

I. INTRODUCTION

This Section of the Affirmative Action Plan is designed to meet requirements that Southern Illinois University Edwardsville create an affirmative action plan for individuals with disabilities and covered veterans as required by Federal and state law.

II. POLICY STATEMENT ON DISABILITY AND VETERAN STATUS

Under the affirmative action obligations imposed by Section 503 of the Rehabilitation Act of 1973 and Vietnam Era Veterans' Readjustment Assistance Act of 1974 (VEVRAA), as amended, it is the policy of the University to provide Equal Employment Opportunities and to advance in employment qualified individuals with a disability as well as qualified protected veterans. This policy is designed to employ and advance all qualified individuals with a disability and qualified protected veterans at all levels of employment, including the executive level. The University's policy of providing Equal Employment Opportunities to qualified persons with a disability and qualified protected veterans shall apply to all employment practices, including, but not limited to: upgrading, demotion or transfer, tenure or promotion, layoff or termination, rates of pay or other forms of compensation, and selection for training. The University attempts to comply with all of the rules, regulations, and relevant orders of the Secretary of Labor and the Office of Federal Contract Compliance Programs (OFCCP), issued pursuant to Section 503 of the 1973 Rehabilitation Act and the 1974 Vietnam Era Veterans' Readjustment Assistance Act, as amended.

The University's Affirmative Action Program for qualified persons with a disability and qualified protected veterans is reviewed and updated annually. If there are any significant changes in the University's procedure, or if employee rights or benefits are modified as a result of an annual updating, these changes are communicated to employees and to applicants for employment.

On a strictly voluntary basis, the University invites all qualified protected veterans who are either employees or applicants for employment and employees who have a disability and who wish to benefit under the University's Affirmative Action Program to identify themselves to either their immediate supervisor or to the Office of Equal Opportunity, Access, and Title IX Coordination. Any individual who identifies themselves will not be subjected to any form of harassment or retaliation based on their status or self-identification. Further, this self-identification will be kept confidential.

Employees and applicants shall not be subjected to harassment, intimidation, threats, coercion, or discrimination because they have engaged in or may engage in any of the following activities: (1) filing a complaint; (2) assisting or participating in an investigation, compliance review, hearing, or any other activity related to the administration of Section 503 of the Rehabilitation Act of 1973, as amended, VEVRAA, as amended, or any other Federal, state, or local law requiring equal opportunity for disabled persons or qualified protected veterans; or (3) opposing any act or practice made unlawful by Section 503 of the Rehabilitation Act of 1973, VEVRAA or its implementing regulations in this part, or

any other Federal, state, or local law requiring equal opportunity for disabled persons or for qualified protected veterans; or (4) exercising any other right protected by Section 503 of the Rehabilitation Act of 1973, or its implementing regulations in this part of any other right protected by VEVRAA or its implementing regulations in this part.

The University reviews personnel activities to determine whether present practices give careful, thorough, and systematic consideration of the qualifications of individuals with disabilities, disabled veterans, and qualified protected veterans for employment opportunities filled either by hiring or promotion, and for all training opportunities offered or available.

SIUE will make good faith efforts to analyze requests (written or verbal) for an accommodation and enter into an interactive process with the requester, the requester supervisor, the University ADAAA Coordinator, and Human Resources to determine whether a reasonable accommodation exists, is appropriate, or unless it is demonstrated that an accommodation would impose an undue hardship on the University.

University employees, students, supervisors, applicants for employment, and others needing information or seeking assistance regarding this policy, accommodations, or complaint procedures may contact the University's ADA Coordinator in the Office of Equal Opportunity, Access, and Title IX Coordination, Room 3310, Rendleman Hall, 618.650.2333. Students seeking assistance or information regarding disabilities services or programs can contact ACCESS. Their website is located at https://www.siue.edu/access/.

III. REVIEW OF PERSONNEL PROCESSES

Southern Illinois University Edwardsville reviews annually its personnel processes to determine whether its present procedures ensure careful, thorough, and systematic consideration of the qualifications of known qualified individuals with disabilities and qualified protected veterans. This review covers all procedures related to the filling of job vacancies either by hire or by promotion, as well as all training opportunities offered or made available to employees.

In determining the qualifications of veterans, Southern Illinois University Edwardsville limits its consideration of a qualified protected veteran's military record, including discharge papers, to only that portion of the record, which is relevant to the specific job qualifications for which the veteran is being considered.

Based upon Southern Illinois University Edwardsville's review of its personnel processes, Southern Illinois University Edwardsville will modify the personnel processes when necessary and will include the development of new procedures in this Affirmative Action Program to ensure Equal Employment Opportunity.

IV. PHYSICAL AND MENTAL QUALIFICATIONS

The physical and mental job qualifications of all jobs have been reviewed and are reviewed as new ones are established to ensure that, to the extent that such qualification requirements tend to screen out qualified individuals with disabilities and qualified disabled veterans, job qualifications are consistent with business necessity and the safe performance of the job.

No qualification requirements were identified which had a screening effect. All job qualification requirements were found to be job-related and consistent with business necessity and safety.

The University will continue to review physical and mental job qualification requirements whenever a job is vacated and the University intends to fill it through hiring, promotion, or transfer and will conduct a qualifications review whenever job duties change.

If at any time Southern Illinois University Edwardsville should inquire into an employee's physical or mental condition or should conduct a medical examination prior to a change in employment status, Southern Illinois University Edwardsville affirms that information obtained as a result of the inquiry will be kept confidential, except as otherwise provided for in Section 503 of the Rehabilitation Act of 1973 regulations. The results of the examination or inquiry will be used in accordance with the aforementioned regulations:

- 1. Supervisors, managers, and University officials may be informed regarding restrictions and accommodations for the work or duties of individuals with a disability.
- 2. Employees familiar with first aid may be informed, where and to the extent appropriate, if an individual with a disability might require emergency treatment.
- 3. OFCCP officials investigating compliance with either the 1973 Rehabilitation Act or VEVRAA, as amended.

V. <u>REASONABLE ACCOMMODATION TO PHYSICAL AND MENTAL</u> <u>LIMITATIONS</u>

It is the University's policy to make a reasonable accommodation to the physical and mental limitations of any employee with a disability and qualified applicants with a disability unless their accommodation imposes an undue hardship on the University's business (41 C.F.R. - 741.44(d); 250-44(d)). In determining the extend of the University's accommodation obligations, the following factors, among others, are considered:

- 1. Business and necessity; and
- 2. Financial cost and expense.

Each applicant or employee is dealt with on an individual basis. Reasonable accommodations are made whenever possible, and ongoing efforts include revision of facilities to make them accessible. The University makes every effort to provide suitable employment for those employees who become disabled while employed by us.

Some examples of reasonable accommodations include:

- Job restructuring;
- Modifying work schedules;
- Reassignment to a vacant position;
- Acquiring or modifying equipment or devices;
- Adjusting or modifying examinations, training materials, or policies; and
- Providing qualified readers or interpreters.

The University is not required to lower quality or quantity standards to make an accommodation. Nor is the University obligated to provide personal use items, such as glasses or hearing aids, as accommodations.

VI. HARASSMENT PREVENTION PROCEDURES

Employees of and applicants to Southern Illinois University Edwardsville will not be subject to harassment, intimidation, threats, coercion, or discrimination because they have engaged or may engage in filing a complaint, assisting in a review, investigation, or hearing, or have otherwise sought to obtain their legal rights related to any Federal, state, or local law regarding EEO for qualified individuals with disabilities or qualified protected veterans. Any employees or applicants who feel that they have been subject to harassment, intimidation, threats, coercion, or discrimination because of their disability or status as a qualified protected veteran should contact the Office of Equal Opportunity, Access, and Title IX Coordination for assistance. This policy is posted for employees and applicants to view.

VII. <u>AUDIT AND REPORTING SYSTEMS</u>

The University has designed and implemented audit and reporting systems that:

- 1. Measure the effectiveness of the University's programs'
- 2. Document personnel activities;
- 3. Identify problem areas where remedial action is needed; and
- 4. Determine the degree to which Southern Illinois University Edwardsville's AAP goals and objectives have been attained.

Southern Illinois University Edwardsville's audit system includes periodic reports documenting Southern Illinois University Edwardsville's efforts to achieve its EEO/AAP responsibilities. Managers and supervisors are asked to report any current or foreseeable EEO problem areas and are asked to outline their suggestions/recommendations for solutions. During the reporting, the following occurs:

1. The Office of Equal Opportunity, Access, and Title IX Coordination will discuss any problems relating to significant rejection ratios, EEO charges, etc., with management; and 2. The Office of Equal Opportunity, Access, and Title IX Coordination will report the status of the University's AAP goals and objectives to management. The Office of Equal Opportunity, Access, and Title IX Coordination will recommend remedial actions for the effective implementation of the AAP.

VIII. <u>RESPONSIBLITIES AND OBLIGATIONS</u>

A. <u>Responsibility for Implementing Equal Opportunity Policy</u>

The Chancellor assumes final responsibility for implementation of the Equal Opportunity Policy. However, the Office of Equal Opportunity, Access, and Title IX Coordination is responsible for the continuing development, implementation, and monitoring of the policy. This includes:

- 1. Discussing and explaining provisions of the plan with top administration;
- 2. Designing and implementing auditing and monitoring systems that:
 - a. Measure the effectiveness of affirmative action for veterans and individuals with disabilities;
 - b. Indicate the need for remedial action; and
 - c. Determine the degree to which the University's goals and objectives are met.
- 3. Serving as liaison between the University and compliance agencies;
- 4. Serving as liaison between the University and veterans' organizations and community action groups concerned with employment opportunities for individuals with disabilities; and
- 5. Reviewing qualifications of employees with disabilities, disabled veterans, qualified protected veterans, to ensure that they are given full opportunities for transfers and promotions.
- B. <u>Development of Programs</u>

In establishing this section of the Affirmative Action Plan, the following guidelines apply:

- 1. Reviewing and modifying job qualification requirements when necessary;
- 2. Analyzing the selection process to ensure that employees and/or applicants with disabilities, disabled veterans, and qualified protected veterans have access to employment opportunities;

- 3. Training appropriate personnel involved in the recruitment, screening, selection, promotion, discipline, and other related personnel functions in affirmative action and equal opportunity guidelines;
- 4. Advising recruiting units of the Affirmative Action Plan and soliciting assistance in recruitment and placement of qualified individuals with disabilities, disabled veterans, qualified protected veterans; and
- 5. Including qualified employees with disabilities, disabled veterans, and qualified protected veterans on the Human Resources staff.

IX. DETERMINATION OF DISABILITY STATUS

In determining an individual's disability status, the University may:

- 1. Require an applicant or employee to provide medical documentation of impairment, or, in the alternative, may require the applicant or employee to undergo a medical examination at the University's expense.
- 2. Require a disabled veteran to submit documentation from the Veteran's Administration or military service or a release indicating their disability status. Such documentation should be updated as required.
- 3. Make determination of a disability under 41 CFR 60-250 and CFR 60-741 for affirmative action purposes only and is not used to exclude or otherwise limit employment opportunities of qualified veterans and individuals with disabilities.

APPENDIX A

Progress Report, Fall 2022 to Fall 2023

Women and Minorities in the Workforce Report

I. Introduction

The University employed over 1,900 full-time permanent employees in faculty, administrative, and professional staff. For this workforce, 59% identify as women, and 40% identify as men. In terms of racial composition, the workforce is 77% white, 13% Black, and 10% other races. This composition does reflect the diversity of the region.

II. Workforce Compositions, Changes, and Challenges

Based on current workforce, the Edwardsville campus has met its previously established goals for hiring women, Black, and Asian persons for roles in the Executive/Administration/Managerial job group; Hispanic and two or more races persons in the Professional Non-Faculty job group; women, Asian, Native American, and Pacific Islander person for roles in the Clerical/Secretarial job group; women and two or more races persons in the Technical and Paraprofessional job group; two or more races persons in the Skilled Crafts job group; and Asian and two or more races persons in the Service Maintenance job group. Minorities are underrepresented in the Executive/Administration/Managerial, Clerical/Secretarial. and Technical and Paraprofessional job group. Women and minorities are underrepresented in the Professional Non-Faculty and Skilled Crafts job groups.

The composition of the faculty closely mirrors the racial composition of the institution. Within the academic departments, however, there is variance, with some departments exceeding the goals for hiring women and minorities, while other departments still feature underrepresentation of women and/or minorities.

It is important to note the critical role that higher education plays in developing the pipeline of qualified candidates from diverse backgrounds. Because affirmative action goals are not quotas, the goals only influence the hiring of qualified candidates. Because systemic and structural barriers continue to exist for women and minority candidates in many fields, minority candidate pools are typically small, and competition for these candidates is robust. In order to increase these pools over time, colleges and universities must work actively to minimize the barriers to education which have historically limited minority candidates.

While this period's report shows some modest progress in some areas, the results also challenge the University to continue to develop initiatives and strategies to attract, hire, and retain women, minorities, and employees with disabilities.

III. Conclusion

The report shows the University's efforts in meeting its affirmative action and equal opportunity obligations during hard economic times. However, the University continues to maintain a positive level of women and minorities in all categories of employment. Areas

targeted for improvement during FY24-25 continue to be in faculty and staff job groups where underutilization and/or underrepresentation continue to exist.

APPENDIX B

Selected Glossary of IPEDS Terms⁶

- 1. <u>Clerical and Secretarial</u>: A primary function or occupational activity category used to classify persons whose assignments typically are associated with clerical activities or are specifically of a secretarial nature. Includes personnel who are responsible for internal and external communications, recording and retrieval of data (other than computer programmer) and/or information and other paperwork required in an office. Also includes such occupational titles as switchboard operators, including answering service; telephone operators; bookkeeping, accounting, and auditing clerks; payroll and timekeeping clerks; procurement clerks; file clerks; clerical library assistants; human resources assistants, except payroll and timekeeping; shipping, receiving, and traffic clerks; secretaries and administrative assistants; computer operators; data entry and information processing workers; desktop publishers; mail clerks and mail machine operators (except postal service); office clerks (general); office machine operators (except computer); and proofreaders and copy markers.
- 2. Executive, Administrative, and Managerial: A primary function or occupational activity category used to classify persons whose assignments require management of the institution or a customarily recognized department or subdivision thereof. Assignments require the performance of work directly related to management policies or general business operations of the institution, department, or subdivision. Assignments in this category customarily and regularly require the incumbent to exercise discretion and independent judgement. Included in this category are employees holding titles such as top executives; chief executives; general and operations managers; advertising, marketing, promotions, public relations, and sales managers; operations specialties managers; administrative services managers; computer and information systems managers; financial managers; human resources managers; purchasing managers; postsecondary education administrators, such as presidents, vice presidents (including assistants and associates), deans (including assistants and associates) if their principal activity is administration and not primarily instruction, research, or public service, directors (including assistants and associates), department heads (including assistants and associates) if their principal activity is administration and not primarily instruction, research, or public service, and assistant and associate managers (including first-line managers of service, production, and sales workers who spend more than 80 percent of their time performing supervisory activities); engineering managers; food service managers; lodging managers; and medical and health services managers.
- 3. <u>Faculty</u>: Persons identified by the institution as such and typically those whose initial service as a principal activity (or activities). They may hold academic rank titles of professor, associate professor, assistant professor, instructor, lecturer, or the equivalent of

⁶ For more information about the Integrated Postsecondary Education Data System (IPEDS), go to <u>http://nces.ed.gov/ipeds/</u>

any of those academic ranks. Faculty may also include the chancellor/president, provost, vice provosts, deans, directors, or the equivalent, as well as associate deans, assistant deans, and executive officers of academic departments (chairpersons, heads, or the equivalent) if their principal activity is instruction combined with research and/or public service. The designation as "faculty" is separate from the activities to which they may be currently assigned. For example, a newly appointed president of an institution may also be appointed as a faculty member. Graduate, instruction, and research assistants are not included in this category.

- 4. <u>Full-Time Instructional Faculty</u>: Those members of the instruction/research staff who are employed full time and whose major regular assignment is instruction, including those with released time for research. Also includes full-time faculty for whom it is not possible to differentiate among teaching, research, and public service because each of these functions is an integral component of their regular assignment.
- 5. <u>Graduate Assistants</u>: Graduate-level students who are employed on a part-time basis for the primary purpose of assisting in classroom or laboratory instruction or in the conduct of research. Graduate students having titles such as graduate assistant, teaching assistant, teaching fellow, or research assistant typically hold these positions.
- 6. <u>Other Professional (Support/Service)</u>: A primary function or occupational activity category used to classify persons employed for the primary purpose of performing academic support, student service, and institutional support, whose assignments would require either a baccalaureate degree or higher or experience of such kind and amount as to provide a comparable background. Included in this category are all employees holding titles such as business operations specialists; buyers and purchasing agents; human resources, training, and labor relations specialists; management analysists; meeting and convention planners; miscellaneous business operations specialists; financial specialists; accountants and auditors; budget analysts; financial analysts and advisors; financial examiners; loan counselors and officers; computer specialists; computer and information scientists, research; computer programmers; computer software engineers; computer support specialists; computer systems analysts; database administrators; network and computer systems administrators; network systems and data communication analysts; counselors, social workers, and other community and social service specialists; counselors; social workers; health educators; clergy; directors, religious activities and education; lawyers; librarians, curators, and archivists; museum technicians and conservators; librarians; artists and related workers; designers; athletes, coaches, and umpires; dancers and choreographers; music directors and composers; chiropractors; dentists; dietitians and nutritionists; optometrists; pharmacists; physicians and surgeons; podiatrists; registered nurses; therapists; and veterinarians.
- 7. <u>Professional Staff</u>: Employees of an institution whose primary function or occupational activity is classified as one of the following: faculty; executive, administrative, managerial; or other professional.

- <u>Race/Ethnicity</u>: Categories used to describe groups to which individuals belong, identify with, or belong in the eyes of the community. The categories do not denote scientific definitions of anthropological origins. A person may be counted in only one group. The groups used to categorize U.S. citizens, resident aliens, and other eligible non-citizens are as follows: American Indian/Alaskan Native; Asian/Pacific Islander; Black, non-Hispanic; Hispanic; White, non-Hispanic.
- 9. Service/Maintenance: A primary function or occupational activity category used to classify persons whose assignments require limited degrees of previously acquired skills and knowledge and in which workers perform duties that result in or contribute to the comfort, convenience, and hygiene of personnel and the student body or that contributes to the upkeep of the institutional property. Includes titles such as fire fighters; law enforcement workers; parking enforcement workers; police officers; security guards; lifeguards; ski patrol; cooks and food preparation workers; food and beverage serving workers; fast food and counter workers; waiters and waitresses; other food preparation- and serving-related workers; building cleaning and pest control workers; grounds maintenance workers; electrical and electronic equipment mechanics; installers and repairers; radio and telecommunications equipment installers and repairers; avionics technicians; electric motor, power tool, and related repairers; vehicle and mobile equipment mechanics, installers, and repairers; control and valve installers and repairers; motor vehicle operators; and parking lot attendants.
- 10. <u>Skilled Crafts</u>: A primary function or occupational activity category used to classify persons whose assignments typically require special manual skills and a thorough and comprehensive knowledge of the processes involved in the work, acquired through on-the-job training and experience or through apprenticeship or other formal training programs. Includes occupational titles such as welders, cutters, solderers, and brazers; bookbinders and bindery workers; printers; cabinetmakers and bench carpenters; plant and system operators; stationary engineers and boiler operators; water and liquid waste treatment plant and system operators; crushing, grinding, polishing, mixing, and blending workers; medical, dental, and ophthalmic laboratory technicians; painting workers; process workers and processing machine operators; and etchers and engravers.
- 11. <u>Technical and Paraprofessional</u>: A primary function or occupational activity category used to classify persons whose assignments require specialized knowledge or skills which may be acquired through experience, apprenticeship, on-the-job training, or academic work in occupationally specific programs that result in a 2-year degree or other certificate or diploma. Includes persons who perform some of the duties of a professional in a supportive role, which usually requires less formal training and experience than normally required for professional status. Includes mathematical technicians; life, physical, and social science technicians; agricultural and food science technicians; chemical technicians; geological and petroleum technicians; nuclear technicians; paralegals and legal assistants; miscellaneous legal support workers; health technologists and technicians; dietetic technicians; pharmacy technicians; licensed practical and licensed vocational nurses; medical records and health information technicians; opticians, dispensing; healthcare

support occupations; nursing aides, orderlies, and attendants; physical therapist assistants and aides; massage therapists; dental assistants; medical assistants; and pharmacy aides.

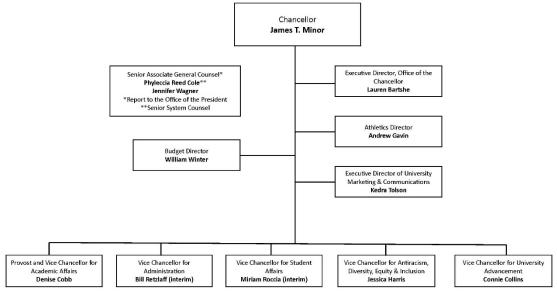
APPENDIX C

List of Organizational Charts

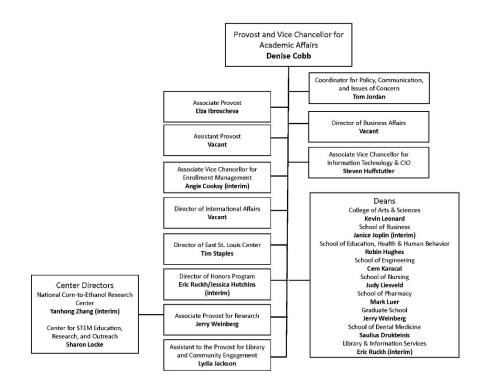
Chart 1.	Office of the Chancellor
----------	--------------------------

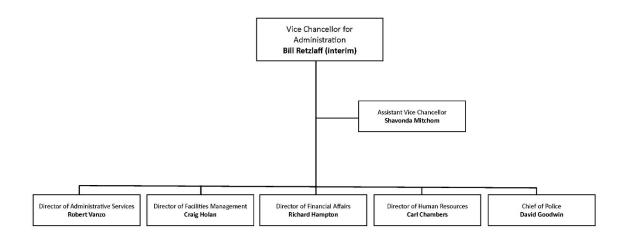
- Chart 2. Provost and Vice Chancellor for Academic Affairs
- Chart 3. Vice Chancellor for Administration
- Chart 4. Vice Chancellor for Student Affairs
- Chart 5. Vice Chancellor for Antiracism, Diversity, Equity, and Inclusion
- Chart 6. Vice Chancellor for University Advancement Chief Executive Officer for SIUE Foundation

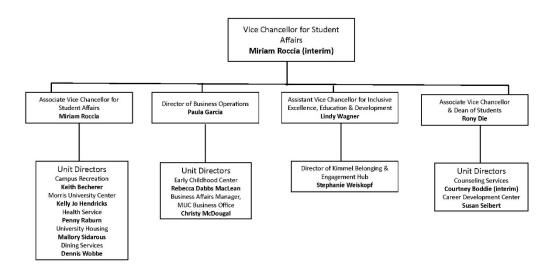
University Organizational Chart

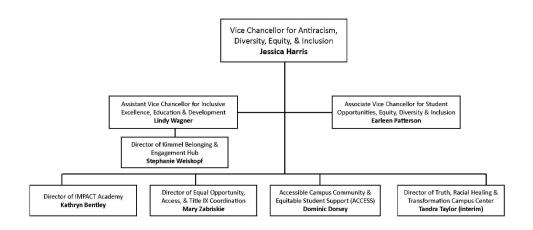


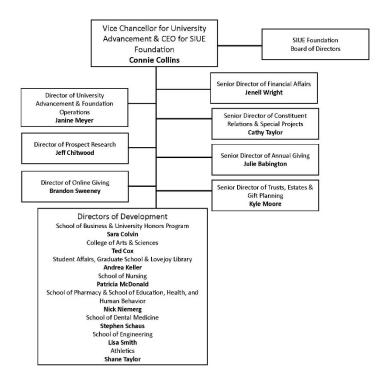
Updated 3/21/2024











APPENDIX D

Title IX General Policy Statement

Title IX General Policy Statement

It is the policy of Southern Illinois University Edwardsville (SIUE) to prohibit discrimination and harassment on the basis of race, color, national origin, ancestry, religion, sex, sexual orientation including gender identity, marital status, civil union status, age, physical or mental disability, military status, or unfavorable discharge from military service in regard to the administration of educational programs, admission of students, employment actions, athletics or other sponsored activities.

SIUE complies with the requirements of Title IX of the Education Amendments of 1972, which prohibits discrimination on the basis of sex in all programs and activities receiving federal financial assistance. To ensure compliance with Title IX, the University has designated the Office of Equal Opportunity, Access, and Title IX Coordination (EOA) as the contact office responsible for developing, adopting, and making this policy available to the University community. EOA will also coordinate Title IX compliance requirements with the Department of Intercollegiate Athletics and other University departments, as appropriate.

Any individual who believes they have been discriminated against or harassed because of their gender, who has been subjected to sexual harassment, sexual assault, sexual misconduct, or relationship violence in violation of University policy, or who has witnessed such activity against another, may file a complaint or obtain information and assistance from EOA.

SIUE's Sexual Assault, Sexual Misconduct, and Relationship Violence Policy and Procedures may be found at <u>https://www.siue.edu/policies/table-of-contents/2c13.shtml#purpose</u>.

For other forms of Sexual Harassment, the SIU Sexual Harassment Policy and Complaint Procedures may be found at <u>https://siusystem.edu/board-of-trustees/legislation/board-legislation-policies.shtml#7D and https://www.siue.edu/policies/table-of-contents/2c5.shtml.</u>

For complaints of gender discrimination, the SIUE Non-Discrimination and Non-Harassment Policy and Complaint Procedures may be found at <u>https://www.siue.edu/policies/table-of-contents/2c8.shtml</u>.

- SIUE student athletes with inquiries concerning the application of Title IX to programs and activities may contact the Assistant Title IX Coordinator: Mark Izquierdo, Associate Director of Intercollegiate Athletics, Vadalabene Center, Room 1331B, Campus Box 1129, SIUE Campus, Edwardsville, IL 62026-1129, Telephone: (618) 650-5475, Email: maizqui@siue.edu.
- SIUE students, faculty, and staff who seek information regarding Title IX-related gender discrimination or harassment, including sexual assault and relationship violence, or who wish to file a complaint may contact the University's Title IX Coordinator, Mary Zabriskie, Director of the Office of Equal Opportunity, Access, and Title IX Coordination, Rendleman Hall, Room 3316, Campus Box 1025, SIUE Campus, Edwardsville, IL 62026-1025, Telephone: (618) 650-2333, Facsimile: (618) 650-2270, Email: <u>mzabris@siue.edu</u>,

or through online reporting tools available at <u>https://www.siue.edu/eoa/reporting-options-resources/report-an-incident.shtml</u>.

3. Individual with inquiries concerning the application of Title IX may also contact: The Office for Civil Rights, Chicago Office, U.S. Department of Education, 500 W. Madison Street, Suite 1475, Chicago, IL 60661, Telephone: (312) 730-1560, Facsimile: (312) 730-1576, Email: <u>OCR.Chicago@ed.gov</u>.

<u>APPENDIX E</u>

Job Groups, EEO Codes, and Census Occupations Assigned to Job Titles

Analysis Data as of 01/12/2024

Edwardsville		
Job Group: 1 - Exec/Admin/Mgrl		
Census Code	Job Title	EEO Code
S110 - Management	Chancellor	1.1
	Dean	1.1
	Dean, Asc	1.2
	Dean, Ast	1.2
	Director, Budget	1.1
	Provost and Vice Chancellor	1.1
	Provost, Asc	1.1
	Registrar	1.2
	Retail Manager	2
	Vice Chancellor	1.1
	Vice Chancellor, Asc	1.1
	Vice Chancellor, Ast	1.1
3230 - Legal	Senior Assoc.General Counsel	1.1
	Senior System Counsel	1.1
S270 - Arts, Design, Entertainment, Sports, and Media	Manager Graphics Design	2
Job Group: 3 - Professional Non-Fac		
Census Code	Job Title	EEO Code
S110 - Management	Ast to Dir of University Union	2
	Director, Asc	2
	Director, Executive	1.2
	Housing Maintenance Supervisor	2
	Mgr Mailing Svcs	2
\$130 - Business and Financial Operations	Accountant I	2
	Accountant II	2
	Accountant III	2
	Accounting Associate	2
	Admissions & Records Associate	2
	Auditor, Internal	2
	Budget Analyst	2

Analysis Data as of 01/12/2024

Edwardsville		
Job Group: 3 - Professional Non-Fac		
Census Code	Job Title	EEO Code
S130 - Business and Financial Operations	Business Manager	2
	Coordinator of Parking and Tra	2
	Events Administrator Associate	2
	Human Resource Asc	2
	Internal Audit Asc	2
	Marketing Associate	2
	Researcher, Senior	2
	Senior Budget Analyst	2
	Senior Business Manager	2
	Specialist	2
	Specialist, Lead	2
S150 - Computer and Mathematical	Assistant Manager	2
	IT Associate Director	2
	IT Technology Director	2
S170 - Architecture and Engineering	Analyst, Ethanol PI Sci	2
	Architect, University	2
	Engr, Ethanol Plant Research	2
S190 - Life, Physical, and Social Science	Research Asc	2
	Researcher	2
S210 - Community and Social Service	Career Counselor	2
	Staff Counselor 1	2
S250 - Educational Instruction and Library	Academic Advisor I	2
	Academic Advisor II	2
	Assistant Director, Study Abro	2
	Assoc Professor	2
	Asst Professor	2
	Asst Professor, Research	2
	Asst Professor, Visiting	2
	Child Development Supervisor	2
	Coordinator	2

Analysis Data as of 01/12/2024

Edwardsville Job Group: 3 - Professional Non-Fac		
Census Code	Job Title	EEO Code
S250 - Educational Instruction and Library	Coordinator, Program	2
	Director	2
	Director Program	2
	Director, Ast	2
	Director, Ast Program	2
	Director, Program	2
	Faculty Associate	2
	Fellow	2
	Fin Analyst Planner Supv	2
	Instructor	2
	Instructor - Established	2
	Instructor (P)	2
	Instructor, Clinical	2
	Lead Academic Advisor	2
	Lecturer (Lrn Spt Srvc)	2
	Manager	2
	Manager Laboratory	2
	Preparator, Museum Exhibits	2
	Professor	2
	Program Assistant	2
	Program/Student Advisor	2
	Senior Academic Advisor	2
	Staff Assistant	2
S270 - Arts, Design, Entertainment, Sports, and Media	Associate, Publicity-Promo	2
	Athletic Comm Associate	2
	Coach	2
	Coach, Ast	2
	Interpreter	2
	Publications Manager	2
S290 - Healthcare Practitioners and Technical	Medical Social Consultant	2
	Staff Nurse II	2

Analysis Data as of 01/12/2024

Edwardsville		
Job Group: 3 - Professional Non-Fac		
Census Code	Job Title	EEO Code
S290 - Healthcare Practitioners and Technical	Trainer, Athletic	2
S330 - Protective Service	Safe/Environ Comp Specialist	2
	Safety/Envir Compliance Assoc	2
S350 - Food Preparation and Serving Related	Administrator I FS	2
	Administrator III FS	2
	Administrator IV FS	2
S370 - Building and Grounds Cleaning and Maintenance	Horticulturist	2
S390 - Personal Care and Service	Campus Recreation Coordinator	2
	Director, Hall	2
5430 - Office and Administrative Support	Administrative Assistant	2
	Admissions & Records Coord.	2
	Bus/Admin Associate	2
	Coordinator, Ast	2
	Financial Aid Coordinator	2
	Financial Aid Manager	2
	Grants and Contracts Associate	2
	Officer, Adm/Rec	2
	Retail Assistant Manager	2
Job Group: 4 - Clerical/Secretarial		
Census Code	Job Title	EEO Code
S110 - Management	Mgr, Transportation	5
S130 - Business and Financial Operations	Benefits Officer	5
	Benefits Representative	5
	Events Coordinator	5
	Human Resource Ofcr	5
	Human Resource Rep	5
	Payroll Manager	5

Procurement Officer

5

Analysis	Data	as	of	01/12/2024	

Job Group: 4 - Clerical/Secretarial Census Code	Job Title	EEO Code
S130 - Business and Financial Operations	Procurement Officer Assistant	5
	Procurement Officer Specialist	5
	Procurement Officer Supervisor	5
S250 - Educational Instruction and Library	Test Specialist	5
5410 - Sales and Related	Cashier Food Srv	5
	Cashier II	5
	Cashier III	5
	Univ Cashier Ops Mgr	5
S430 - Office and Administrative Support	Accounting Assistant	5
	Accounting Officer	5
	Accounting Specialist	5
	Admissions & Records Assistant	5
	Aide, Administrative	5
	Asst. Collection Manager	5
	Collection Manager	5
	Collection Specialist	5
	Customer Svc Rep	5
	Customer Svc Specialist	5
	Financial Aid Representative	5
	Housing Officer	5
	Housing Rep	5
	Human Resource Ast	5
	Immigration Specialist	5
	Office Administrator	5
	Office Manager	5
	Office Support Asc	5
	Office Support Specialist	5
	Payroll Spec III	5
	Police Telecom	5
	Representative, Admissions/Rec	5
	Retail Associate	5

Analysis	Data	as	of	01/12/2024

Edwardsville Job Group: 4 - Clerical/Secretarial		
Census Code	Job Title	EEO Code
S430 - Office and Administrative Support	Retail Supervisor	5
	Secretary Executive	5
	Storekeeper III	5
	Supv Departmntl Info	5
	Supv Dist Svcs	5

Census Code	Job Title	EEO Code
S110 - Management	Officer Records Mgmt	3
S150 - Computer and Mathematical	Analyst, Application	3
	Comm Netwk Spec II	3
	IT Mgr/Admin. Coord.	3
	IT Support Associate	3
	IT Technical Asc	3
	Network Eng IV	3
	Network Engineer III	3
	Oper/Tech I Micro	3
	Oper/Tech II Micro	3
	Procedures and Sys Analyst III	3
	Spec I Comm Svcs	3
	Specialist I Web	3
	Specialist II Web	3
S250 - Educational Instruction and Library	Child Care Ast	3
	Child Development Associate	3
	Library Ops Asc	3
	Senior Library Spec	3
	Specialist, Instruc. Dev.	3
	Teacher Aide	3
S270 - Arts, Design, Entertainment, Sports, and Media	Engineer Broadcast	3
	Graphic Designer Associate	3

Analysis Data as of 01/12/2024	ŀ
--------------------------------	---

Census Code	Job Title	EEO Code
S270 - Arts, Design, Entertainment, Sports, and Media	Photographer II	3
	Tech III Comm	3
	Technician II, Communications	3
S290 - Healthcare Practitioners and Technical	Med Records Tech	3
	Nurse Administrator	3
	Nurse I Lic Prac	3
S310 - Healthcare Support	Medical Assistant	3
	Phlebotomist	3
S430 - Office and Administrative Support	Image Proc Tech III	3
S490 - Installation, Maintenance, and Repair	Locksmith	3
	Musical Instrument Specialist	3

Census Code	Job Title	EEO Code
S470 - Construction and Extraction	Carpenter	6
	Crafts, Trades Gen Foreman	6
	Electrician	6
	Foreman, Carpenter	6
	Foreman, Electrician	6
	Foreman, Painter	6
	Foreman, Plumber	6
	Painter	6
	Pipefitter	6
	Plumber	6
	Sub-Foreman, Plumber	6
S510 - Production	Ethanol Plant Operating Techni	6
	Oper I Swg Trtmt Plt	6
	Steam and Power Plant III	6

Edwardsville		
Job Group: 6 - Skilled Crafts		
Census Code	Job Title	EEO Code
S510 - Production	Steam and Power Plant IV	6
Job Group: 7 - Service Maintenance		
Census Code	Job Title	EEO Code
S330 - Protective Service	Agent I Parking Svcs	9
	Agent II Parking Svc	9
	Police Captain	9
	Police Lieutenant	9
	Police Officer	9
	Police Sergeant	9
S350 - Food Preparation and Serving Related	Attendant Snack Bar	9
	Culinary Worker II	9
	Culinary Worker IV	9
	Culinary Worker V	9
	FS Sanitation Labor	9
	Supv Catering	9
	Supv Dish Room	9
	Supv FS Area	9
S370 - Building and Grounds Cleaning and Maintenance	Bldg Service Worker	9
	Bldg Svc Sub-Foreman	9
	Grounds Sub-Foreman	9
	Grounds Worker	9
	Mechanic, Building	9
	Superintendent of Grounds	9
	Supt. of Building Maintenance	9
	Supv Building Srv	9
	Tree Surgeon	9
S430 - Office and Administrative Support	Mail Messenger	9
S470 - Construction and Extraction	Bldgs Superintendent	9
	Foreman Constr Lab	9

Edwardsville		
Job Group: 7 - Service Maintenance		
Census Code	Job Title	EEO Code
S470 - Construction and Extraction	Foreman, Bldg Mech	9
	Laborer Construct	9
	Superin't, Asst Bldg Services	9
	Supt Building Svcs	9
	Supt Of Operations	9
S530 - Transportation and Material Moving	Route Driver	9

APPENDIX F

List of Tables

Job Group Analysis Work Force Analysis Utilization Analysis for Protected Veterans Utilization Analysis for Persons with Disabilities Annual Placement Goals – Staff Annual Placement Goals – Faculty

Job Group Analysis

Analysis Data as of 01/12/2024

Edwardsville

Job Group: 1 - Exec/Admin/Mgrl

Location	Job Title	Total E	mployees	Female	Minority
		#	%		
Edwardsville	Chancellor	1	2.38	0	1
Edwardsville	Dean	7	16.67	3	1
Edwardsville	Dean, Asc	11	26.19	7	2
Edwardsville	Dean, Ast	4	9.52	4	2
Edwardsville	Director, Budget	1	2.38	0	0
Edwardsville	Manager Graphics Design	1	2.38	1	0
Edwardsville	Provost and Vice Chancellor	1	2.38	1	0
Edwardsville	Provost, Asc	2	4.76	1	0
Edwardsville	Registrar	1	2.38	0	0
Edwardsville	Retail Manager	1	2.38	1	0
Edwardsville	Senior Assoc.General Counsel	1	2.38	1	0
Edwardsville	Senior System Counsel	1	2.38	1	1
Edwardsville	Vice Chancellor	5	11.90	2	1
Edwardsville	Vice Chancellor, Asc	4	9.52	2	2
Edwardsville	Vice Chancellor, Ast	1	2.38	1	1
	Totals:	42		25	11
				59.52 %	26.19 %

Job Group: 3 - Professional Non-Fac

Location	Job Title	Total E	mployees	Female	Minority
8		#	%		1
Edwardsville	Academic Advisor I	11	2.22	7	3
Edwardsville	Academic Advisor II	20	4.03	14	1
Edwardsville	Accountant I	3	0.60	2	1
Edwardsville	Accountant II	1	0.20	0	0
Edwardsville	Accountant III	3	0.60	3	0
Edwardsville	Accounting Associate	7	1.41	6	2
Edwardsville	Administrative Assistant	1	0.20	1	0
Edwardsville	Administrator I FS	6	1.21	2	1
Edwardsville	Administrator III FS	6	1.21	3	3
Edwardsville	Administrator IV FS	1	0.20	1	0
Edwardsville	Admissions & Records Associate	3	0.60	3	0

eeo6-edw-2024

Job Group Analysis

Analysis Data as of 01/12/2024

Edwardsville

Job Group: 3 - Professional Non-Fac

Location	Job Title	#	mployees %	Female	Minority	
Edwardsville	Admissions & Records Coord.	2	0.40	2	0	
Edwardsville	Analyst, Ethanol PI Sci	1	0.20	1	0	
Edwardsville	Architect, University	2	0.40	0	0	
Edwardsville	Assistant Director, Study Abro	1	0.20	0	0	
Edwardsville	Assistant Manager	1	0.20	0	0	
Edwardsville	Assoc Professor	3	0.60	2	0	
Edwardsville	Associate, Publicity-Promo	3	0.60	1	0	
Edwardsville	Asst Professor	6	1.21	3	2	
Edwardsville	Asst Professor, Research	4	0.81	4	1	
Edwardsville	Asst Professor, Visiting	2	0.40	0	1	
Edwardsville	Ast to Dir of University Union	1	0.20	0	0	
Edwardsville	Athletic Comm Associate	1	0.20	0	0	
Edwardsville	Auditor, Internal	1	0.20	0	0	
Edwardsville	Budget Analyst	2	0.40	2	0	
Edwardsville	Bus/Admin Associate	24	4.84	20	2	
Edwardsville	Business Manager	4	0.81	4	0	
Edwardsville	Campus Recreation Coordinator	5	1.01	3	3	
Edwardsville	Career Counselor	4	0.81	3	0	
Edwardsville	Child Development Supervisor	5	1.01	5	2	
Edwardsville	Coach	12	2.42	2	1	
Edwardsville	Coach, Ast	19	3.83	8	3	
Edwardsville	Coordinator	19	3.83	13	4	
Edwardsville	Coordinator of Parking and Tra	1	0.20	0	0	
Edwardsville	Coordinator, Ast	1	0.20	0	0	
Edwardsville	Coordinator, Program	17	3.43	13	3	
Edwardsville	Director	71	14.31	40	12	
Edwardsville	Director Program	9	1.81	7	2	
Edwardsville	Director, Asc	14	2.82	8	5	
Edwardsville	Director, Ast	16	3.23	13	6	
Edwardsville	Director, Ast Program	1	0.20	1	0	

Job Group Analysis

Analysis Data as of 01/12/2024

Edwardsville

Job Group: 3 - Professional Non-Fac

Location	Job Title	Total E #	mployees %	Female	Minority	
Edwardsville	Director, Executive	2	0.40	2	1	
Edwardsville	Director, Hall	5	1.01	3	3	
Edwardsville	Director, Program	3	0.60	1	1	
Edwardsville	Engr, Ethanol Plant Research	2	0.40	0	0	
Edwardsville	Events Administrator Associate	5	1.01	3	0	
Edwardsville	Faculty Associate	12	2.42	8	6	
Edwardsville	Fellow	4	0.81	3	0	
dwardsville	Fin Analyst Planner Supv	1	0.20	0	0	
dwardsville	Financial Aid Coordinator	7	1.41	5	0	
dwardsville	Financial Aid Manager	6	1.21	6	1	
dwardsville	Grants and Contracts Associate	8	1.61	7	0	
twardsville	Horticulturist	2	0.40	0	0	
twardsville	Housing Maintenance Supervisor	1	0.20	1	0	
twardsville	Human Resource Asc	5	1.01	4	2	
wardsville	Instructor	3	0.60	3	1	
twardsville	Instructor - Established	2	0.40	2	0	
wardsville	Instructor (P)	1	0.20	1	0	
wardsville	Instructor, Clinical	1	0.20	0	0	
wardsville	Internal Audit Asc	2	0.40	2	0	
twardsville	Interpreter	2	0.40	2	0	
dwardsville	IT Associate Director	2	0.40	0	0	
twardsville	IT Technology Director	1	0.20	0	0	
dwardsville	Lead Academic Advisor	3	0.60	2	0	
dwardsville	Lecturer (Lrn Spt Srvc)	3	0.60	1	0	
twardsville	Manager	2	0.40	2	0	
wardsville	Manager Laboratory	1	0.20	0	0	
wardsville	Marketing Associate	3	0.60	2	2	
dwardsville	Medical Social Consultant	1	0.20	0	0	
twardsville	Mgr Mailing Svcs	1	0.20	1	1	
wardsville	Officer, Adm/Rec	15	3.02	14	2	

Job Group Analysis

Analysis Data as of 01/12/2024

Edwardsville

Job Group: 3 - Professional Non-Fac

Location	Job Title	Total E #	mployees %	Female	Minority
Edwardsville	Preparator, Museum Exhibits	1	0.20	1	0
Edwardsville	Professor	1	0.20	0	0
Edwardsville	Program Assistant	4	0.81	3	2
Edwardsville	Program/Student Advisor	20	4.03	17	5
Edwardsville	Publications Manager	1	0.20	1	0
Edwardsville	Research Asc	2	0.40	0	1
Edwardsville	Researcher	3	0.60	3	1
Edwardsville	Researcher, Senior	2	0.40	1	0
Edwardsville	Retail Assistant Manager	1	0.20	0	0
Edwardsville	Safe/Environ Comp Specialist	1	0.20	0	1
Edwardsville	Safety/Envir Compliance Assoc	1	0.20	0	0
Edwardsville	Senior Academic Advisor	5	1.01	5	2
Edwardsville	Senior Budget Analyst	1	0.20	0	0
Edwardsville	Senior Business Manager	1	0.20	1	0
Edwardsville	Specialist	15	3.02	10	2
Edwardsville	Specialist, Lead	2	0.40	2	0
Edwardsville	Staff Assistant	2	0.40	2	0
Edwardsville	Staff Counselor 1	6	1.21	5	3
Edwardsville	Staff Nurse II	2	0.40	2	1
Edwardsville	Trainer, Athletic	5	1.01	2	2
¢ 1	Totals:	496		327	98
				65.93 %	19.76 %

Job Group: 4 - Clerical/Secretarial

Location	Job Title	Tota	Employees	Female	Minority
		#	%		
Edwardsville	Accounting Assistant	1	0.50	1	1
Edwardsville	Accounting Officer	13	6.44	11	2
Edwardsville	Accounting Specialist	3	1.49	3	0
Edwardsville	Admissions & Records Assistant	4	1.98	4	1
Edwardsville	Aide, Administrative	8	3.96	8	1
Edwardsville	Asst. Collection Manager	1	0.50	1	0

Job Group Analysis

Analysis Data as of 01/12/2024

Edwardsville

Job Group: 4 - Clerical/Secretarial

Location	Job Title	#	mployees %	Female	Minority
Edwardsville	Benefits Officer	2	0.99	2	1
Edwardsville	Benefits Representative	1	0.50	1	0
Edwardsville	Cashier Food Srv	5	2.48	5	0
Edwardsville	Cashier II	1	0.50	1	0
Edwardsville	Cashier III	3	1.49	3	0
Edwardsville	Collection Manager	1	0.50	1	0
Edwardsville	Collection Specialist	3	1.49	3	0
Edwardsville	Customer Svc Rep	6	2.97	6	1
Edwardsville	Customer Svc Specialist	1	0.50	1	0
Edwardsville	Events Coordinator	2	0.99	2	1
Edwardsville	Financial Aid Representative	2	0.99	2	1
Edwardsville	Housing Officer	2	0.99	2	0
Edwardsville	Housing Rep	1	0.50	1	0
Edwardsville	Human Resource Ast	2	0.99	2	1
Edwardsville	Human Resource Ofcr	5	2.48	4	0
Edwardsville	Human Resource Rep	2	0.99	2	1
Edwardsville	Immigration Specialist	1	0.50	1	0
Edwardsville	Mgr, Transportation	1	0.50	1	0
Edwardsville	Office Administrator	19	9.41	19	2
Edwardsville	Office Manager	25	12.38	23	0
Edwardsville	Office Support Asc	4	1.98	4	0
Edwardsville	Office Support Specialist	49	24.26	48	12
Edwardsville	Payroll Manager	2	0.99	1	2
Edwardsville	Payroll Spec III	1	0.50	0	1
Edwardsville	Police Telecom	4	1.98	2	0
Edwardsville	Procurement Officer	1	0.50	1	0
Edwardsville	Procurement Officer Assistant	1	0.50	0	0
Edwardsville	Procurement Officer Specialist	4	1.98	4	0
Edwardsville	Procurement Officer Supervisor	1	0.50	1	0
Edwardsville	Representative, Admissions/Rec	3	1.49	2	1

Job Group Analysis

Analysis Data as of 01/12/2024

Edwardsville

Job Group: 4 - Clerical/Secretarial

Location	Job Title	Total Er	mployees	Female	Minority
		#	%		1
Edwardsville	Retail Associate	3	1.49	1	0
Edwardsville	Retail Supervisor	2	0.99	1	1
Edwardsville	Secretary Executive	2	0.99	1	1
Edwardsville	Storekeeper III	4	1.98	2	1
Edwardsville	Supv Departmntl Info	2	0.99	2	0
Edwardsville	Supv Dist Svcs	1	0.50	0	0
Edwardsville	Test Specialist	2	0.99	2	1
Edwardsville	Univ Cashier Ops Mgr	1	0.50	1	0
	Totals:	202		183	33
				90.59 %	16.34 %

Job Group: 5 - Technical and Paraprof

Location	Job Title	Total E	mployees	Female	Minority
Edwardsville	Analyst, Application	# 1	<u>%</u> 0.84	1	0
Edwardsville	Child Care Ast	2	1.68	2	0
Edwardsville	Child Development Associate	1	0.84	1	1
Edwardsville	Comm Netwk Spec II	1	0.84	0	1
Edwardsville	Engineer Broadcast	3	2.52	1	1
Edwardsville	Graphic Designer Associate	3	2.52	2	1
Edwardsville	Image Proc Tech III	1	0.84	1	0
Edwardsville	IT Mgr/Admin. Coord.	13	10.92	4	0
Edwardsville	IT Support Associate	24	20.17	3	3
Edwardsville	IT Technical Asc	36	30.25	15	2
Edwardsville	Library Ops Asc	3	2.52	2	1
Edwardsville	Locksmith	1	0.84	0	0
Edwardsville	Med Records Tech	1	0.84	1	0
Edwardsville	Medical Assistant	2	1.68	2	1
Edwardsville	Musical Instrument Specialist	2	1.68	1	1
Edwardsville	Network Eng IV	1	0.84	0	0
Edwardsville	Network Engineer III	2	1.68	0	0
Edwardsville	Nurse Administrator	1	0.84	1	0
Edwardsville	Nurse I Lic Prac	1	0.84	1	1

Job Group Analysis

Analysis Data as of 01/12/2024

Edwardsville

Job	Group:	5 - T	echnical	and	Paraprof	

Location	Job Title	Total E	mployees	Female	Minority
		#	%		1
Edwardsville	Officer Records Mgmt	1	0.84	0	0
Edwardsville	Oper/Tech I Micro	1	0.84	0	0
Edwardsville	Oper/Tech II Micro	1	0.84	1	0
Edwardsville	Phlebotomist	1	0.84	1	0
Edwardsville	Photographer II	1	0.84	0	0
Edwardsville	Procedures and Sys Analyst III	1	0.84	1	0
Edwardsville	Senior Library Spec	7	5.88	5	0
Edwardsville	Spec I Comm Svcs	1	0.84	1	0
Edwardsville	Specialist I Web	1	0.84	1	1
Edwardsville	Specialist II Web	1	0.84	0	0
Edwardsville	Specialist, Instruc. Dev.	1	0.84	0	0
Edwardsville	Teacher Aide	1	0.84	0	1
Edwardsville	Tech III Comm	1	0.84	0	0
Edwardsville	Technician II, Communications	1	0.84	0	0
	Totals:	119		48	15
				40.34 %	12.61 %

Job Group: 6 - Skilled Crafts

Location	Job Title	Total E	mployees	Female	Minority
		#	%		
Edwardsville	Carpenter	11	16.92	0	0
Edwardsville	Crafts, Trades Gen Foreman	1	1.54	0	0
Edwardsville	Electrician	11	16.92	0	1
Edwardsville	Ethanol Plant Operating Techni	1	1.54	1	0
Edwardsville	Foreman, Carpenter	1	1.54	0	0
Edwardsville	Foreman, Electrician	1	1.54	0	0
Edwardsville	Foreman, Painter	1	1.54	0	0
Edwardsville	Foreman, Plumber	1	1.54	0	0
Edwardsville	Oper I Swg Trtmt Plt	1	1.54	0	0
Edwardsville	Painter	4	6.15	0	0
Edwardsville	Pipefitter	5	7.69	0	0

Job Group Analysis

Analysis Data as of 01/12/2024

Edwardsville

Job Group: 6 - Skilled Crafts

Location	Job Title	Total E	mployees	Female	Minority
		#	%		
Edwardsville	Plumber	7	10.77	0	0
Edwardsville	Steam and Power Plant III	16	24.62	1	0
Edwardsville	Steam and Power Plant IV	3	4.62	0	0
Edwardsville	Sub-Foreman, Plumber	1	1.54	0	0
	Totals:	65		2	1
				3.08 %	1.54 %

Job Group: 7 - Service Maintenance

Location	Job Title		mployees	Female	Minority
		#	%		
Edwardsville	Agent I Parking Svcs	1	0.51	1	0
Edwardsville	Agent II Parking Svc	4	2.02	0	0
Edwardsville	Attendant Snack Bar	8	4.04	5	2
Edwardsville	Bldg Service Worker	60	30.30	24	9
Edwardsville	Bldg Svc Sub-Foreman	11	5.56	3	2
Edwardsville	Bldgs Superintendent	1	0.51	0	0
Edwardsville	Culinary Worker II	10	5.05	7	0
Edwardsville	Culinary Worker IV	4	2.02	3	1
Edwardsville	Culinary Worker V	1	0.51	1	0
Edwardsville	Foreman Constr Lab	1	0.51	0	0
Edwardsville	Foreman, Bldg Mech	1	0.51	0	0
Edwardsville	FS Sanitation Labor	7	3.54	3	1
Edwardsville	Grounds Sub-Foreman	1	0.51	0	0
Edwardsville	Grounds Worker	12	6.06	1	1
Edwardsville	Laborer Construct	2	1.01	0	0
Edwardsville	Mail Messenger	2	1.01	0	0
Edwardsville	Mechanic, Building	6	3.03	0	2
Edwardsville	Police Captain	1	0.51	0	0
Edwardsville	Police Lieutenant	3	1.52	1	0
Edwardsville	Police Officer	28	14.14	5	10
Edwardsville	Police Sergeant	8	4.04	2	0
Edwardsville	Route Driver	1	0.51	0	0
Edwardsville	Superin't., Asst Bldg Services	1	0.51	0	1

eeo6-edw-2024

Job Group Analysis

Analysis Data as of 01/12/2024

Location	Job Title	Total Er	nployees	Female	Minority
		#	%		
Edwardsville	Superintendent of Grounds	1	0.51	0	0
Edwardsville	Supt Building Svcs	1	0.51	0	0
Edwardsville	Supt Of Operations	1	0.51	0	1
Edwardsville	Supt. of Building Maintenance	1	0.51	0	0
Edwardsville	Supv Building Srv	5	2.53	1	2
Edwardsville	Supv Catering	1	0.51	1	0
Edwardsville	Supv Dish Room	2	1.01	1	0
Edwardsville	Supv FS Area	10	5.05	7	6
Edwardsville	Tree Surgeon	2	1.01	0	1
	Totals:	198		66	39
				33.33 %	19.70 %
	Total Employees in the Plan:	1,122		651	197
				58.02 %	17.56 %

eeo6-edw-2024

Edwardsville

Department: Academic Advising Manager Name: Geoffrey Edwards

Incl/ Excl	Job Title	EEO Code	Salary Code	Tot Employees			Total	White	Black	Asian	Native American	Hispanic	Pacific Islander	Two or more races	Unknown
	Academic Advisor I	2	NA	4	2	Male	1	1	0	0	0	0	0	0	0
						Female	3	1	1	0	0	0	0	1	0
						Non-binary	0	0	0	0	0	0	0	0	0
						Unknown	0	0	0	0	0	0	0	0	0
	Academic Advisor II	2	NA	2	0	Male	0	0	0	0	0	0	0	0	0
						Female	2	2	0	0	0	0	0	0	0
						Non-binary	0	0	0	0	0	0	0	0	0
						Unknown	0	0	0	0	0	0	0	0	0
	Director	2	NA	1	0	Male	1	1	0	0	0	0	0	0	0
						Female	0	0	0	0	0	0	0	0	0
						Non-binary	0	0	0	0	0	0	0	0	0
						Unknown	0	0	0	0	0	0	0	0	0
	Director, Asc	2	NA	1	0	Male	0	0	0	0	0	0	0	0	0
						Female	1	1	0	0	0	0	0	0	0
						Non-binary	0	0	0	0	0	0	0	0	0
						Unknown	0	0	0	0	0	0	0	0	0
	Director, Ast	2	NA	1	1	Male	0	0	0	0	0	0	0	0	0
						Female	1	0	1	0	0	0	0	0	0
						Non-binary	0	0	0	0	0	0	0	0	0
						Unknown	0	0	0	0	0	0	0	0	0
	Lead Academic Advisor	2	NA	1	0	Male	0	0	0	0	0	0	0	0	0
						Female	1	1	0	0	0	0	0	0	0
						Non-binary	0	0	0	0	0	0	0	0	0
						Unknown	0	0	0	0	0	0	0	0	0

Incl - employee is included in this plan and department Excl employee is excluded from this plan and department

Edwardsville

Department: Academic Advising Manager Name: Geoffrey Edwards

Incl/		EEO	Salary	То	đ						Native		Pacific	Two or more	
Excl	Job Title	Code	Code	Employees			Total	White	Black	Asian	American	Hispanic	Islander	races	Unknown
	Office Administrator	5	NA	1	0	Male	0	0	0	0	0	0	0	0	0
						Female	1	1	0	0	0	0	0	0	0
						Non-binary	0	0	0	0	0	0	0	0	0
						Unknown	0	0	0	0	0	0	0	0	0
	Office Support	5	NA	1	1	Male	1	0	0	1	0	0	0	0	0
	Specialist					Female	0	0	0	0	0	0	0	0	0
						Non-binary	0	0	0	0	0	0	0	0	0
						Unknown	0	0	0	0	0	0	0	0	0
	Program/Student	2	NA	2	0	Male	0	0	0	0	0	0	0	0	0
	Advisor					Female	2	2	0	0	0	0	0	0	0
						Non-binary	0	0	0	0	0	0	0	0	0
						Unknown	0	0	0	0	0	0	0	0	0
	Senior Academic	2	NA	3	1	Male	0	0	0	0	0	0	0	0	0
	Advisor					Female	3	2	1	0	0	0	0	0	0
						Non-binary	0	0	0	0	0	0	0	0	0
						Unknown	0	0	0	0	0	0	0	0	0
Totals	5			17	5	Male	3	2	0	1	0	0	0	0	0
					29.41	%	17.65	11.76	0.00	5.88	0.00	0.00	0.00	0.00	0.00
						Female	14	10	3	0	0	0	0	1	0
						%	82.35	58.82	17.65	0.00	0.00	0.00	0.00	5.88	0.00
						Non-binary	0	0	0	0	0	0	0	0	0
						%	0.00	0.00	0.00	0.00	0.00	0.00	0.00	0.00	0.00
						Unknown	0	0	0	0	0	0	0	0	0
						%	0.00	0.00	0.00	0.00	0.00	0.00	0.00	0.00	0.00

-

Edwardsville

Department: Academic Computing Manager Name: Bradley Whetzel

Incl/		EEO	Salary	Tot							Native		Pacific	Two or more	
Excl	Job Title	Code 5	Code NA	Employees		Male	Total	White	Black	Asian	American		lslander 0	races	Unknown 0
	Aide, Administrative	5	NA	1	0		0	0	0	0	0	0	-	0	0
						Female	1	1	0	0	0	0	0	0	0
						Non-binary	0	0	0	0	0	0	0	0	0
						Unknown	0	0	0	0	0	0	0	0	0
	Assistant Manager	2	NA	1	0	Male	1	1	0	0	0	0	0	0	0
						Female	0	0	0	0	0	0	0	0	0
						Non-binary	0	0	0	0	0	0	0	0	0
						Unknown	0	0	0	0	0	0	0	0	0
	IT Associate Director	2	NA	1	0	Male	1	1	0	0	0	0	0	0	0
						Female	0	0	0	0	0	0	0	0	0
						Non-binary	0	0	0	0	0	0	0	0	0
						Unknown	0	0	0	0	0	0	0	0	0
	IT Mgr/Admin. Coord.	3	NA	4	0	Male	4	4	0	0	0	0	0	0	0
	Ū					Female	0	0	0	0	0	0	0	0	0
						Non-binary	0	0	0	0	0	0	0	0	0
						Unknown	0	0	0	0	0	0	0	0	0
	IT Support Associate	3	NA	10	1	Male	8	8 7	1	0	0	0	0	0	0
	TT Support Associate	5		10	1	Female	2	2	0	0	0	0	0	0	0
															0
						Non-binary	0	0	0	0	0	0	0	0	0
						Unknown	0	0	0	0	0	0	0	0	0
	IT Technical Asc	3	NA	2	0	Male	1	1	0	0	0	0	0	0	0
						Female	1	1	0	0	0	0	0	0	0
						Non-binary	0	0	0	0	0	0	0	0	0
						Unknown	0	0	0	0	0	0	0	0	0

Edwardsville

Department: Academic Computing Manager Name: Bradley Whetzel

				Το	tal									Two or	
Incl/		EEO	Salary								Native		Pacific	more	
Excl	Job Title	Code	Code	Employees	Minorities		Total	White	Black	Asian	American	Hispanic	Islander	races	Unknown
	Office Support Asc	5	NA	1	0	Male	0	0	0	0	0	0	0	0	0
						Female	1	1	0	0	0	0	0	0	0
						Non-binary	0	0	0	0	0	0	0	0	0
						Unknown	0	0	0	0	0	0	0	0	0
	Specialist	2	NA	3	1	Male	0	0	0	0	0	0	0	0	0
						Female	3	2	1	0	0	0	0	0	0
						Non-binary	0	0	0	0	0	0	0	0	0
						Unknown	0	0	0	0	0	0	0	0	0
	Vice Chancellor, Asc	1.1	NA	1	0	Male	1	1	0	0	0	0	0	0	0
						Female	0	0	0	0	0	0	0	0	0
						Non-binary	0	0	0	0	0	0	0	0	0
						Unknown	0	0	0	0	0	0	0	0	0
Totals	5			24	2	Male	16	15	1	0	0	0	0	0	0
					8.33	%	66.67	62.50	4.17	0.00	0.00	0.00	0.00	0.00	0.00
						Female	8	7	1	0	0	0	0	0	0
						%	33.33	29.17	4.17	0.00	0.00	0.00	0.00	0.00	0.00
						Non-binary	0	0	0	0	0	0	0	0	0
						%	0.00	0.00	0.00	0.00	0.00	0.00	0.00	0.00	0.00
						Unknown	0	0	0	0	0	0	0	0	0
						%	0.00	0.00	0.00	0.00	0.00	0.00	0.00	0.00	0.00

Edwardsville Department: ACCESS Manager Name: Dominic Dorsey

Incl/		EEO	Salary								Native		Pacific	more	
	Job Title	Code	Code	Employees	Minorities		Total	White	Black	Asian	American	Hispanic	Islander	races	Unknown
	Coordinator, Program	2	NA	2	1	Male	1	1	0	0	0	0	0	0	0
						Female	1	0	1	0	0	0	0	0	0
						Non-binary	0	0	0	0	0	0	0	0	0
						Unknown	0	0	0	0	0	0	0	0	0
	Director	2	NA	1	1	Male	1	0	1	0	0	0	0	0	0
						Female	0	0	0	0	0	0	0	0	0
						Non-binary	0	0	0	0	0	0	0	0	0
						Unknown	0	0	0	0	0	0	0	0	0
	Interpreter	2	NA	2	0	Male	0	0	0	0	0	0	0	0	0
						Female	2	2	0	0	0	0	0	0	0
						Non-binary	0	0	0	0	0	0	0	0	0
						Unknown	0	0	0	0	0	0	0	0	0
	Office Administrator	5	NA	1	0	Male	0	0	0	0	0	0	0	0	0
						Female	1	1	0	0	0	0	0	0	0
						Non-binary	0	0	0	0	0	0	0	0	0
						Unknown	0	0	0	0	0	0	0	0	0
	Program/Student	2	NA	1	0	Male	1	1	0	0	0	0	0	0	0
	Advisor					Female	0	0	0	0	0	0	0	0	0
						Non-binary	0	0	0	0	0	0	0	0	0
						Unknown	0	0	0	0	0	0	0	0	0

Total

Two or

Edwardsville Department: ACCESS Manager Name: Dominic Dorsey

				То	tal									Two or	
Incl/		EEO	Salary								Native		Pacific	more	
Excl	Job Title	Code	Code	Employees	Minorities		Total	White	Black	Asian	American	Hispanic	Islander	races	Unknown
	Test Specialist	5	NA	1	1	Male	0	0	0	0	0	0	0	0	0
						Female	1	0	1	0	0	0	0	0	0
						Non-binary	0	0	0	0	0	0	0	0	0
						Unknown	0	0	0	0	0	0	0	0	0
Totals	6			8	3	Male	3	2	1	0	0	0	0	0	0
					37.50	%	37.50	25.00	12.50	0.00	0.00	0.00	0.00	0.00	0.00
						Female	5	3	2	0	0	0	0	0	0
						%	62.50	37.50	25.00	0.00	0.00	0.00	0.00	0.00	0.00
						Non-binary	0	0	0	0	0	0	0	0	0
						%	0.00	0.00	0.00	0.00	0.00	0.00	0.00	0.00	0.00
						Unknown	0	0	0	0	0	0	0	0	0
						%	0.00	0.00	0.00	0.00	0.00	0.00	0.00	0.00	0.00

Edwardsville Department: Accounting

Department: Accounting Manager Name: Andrew Gross

				То	tal									Two or	
Incl/		EEO	Salary								Native		Pacific	more	
Excl	Job Title	Code	Code	Employees	Minorities		Total	White	Black	Asian	American	Hispanic	Islander	races	Unknown
	Office Administrator	5	NA	1	0	Male	0	0	0	0	0	0	0	0	0
						Female	1	1	0	0	0	0	0	0	0
						Non-binary	0	0	0	0	0	0	0	0	0
						Unknown	0	0	0	0	0	0	0	0	0
Totals	;			1	0	Male	0	0	0	0	0	0	0	0	0
					0.00	%	0.00	0.00	0.00	0.00	0.00	0.00	0.00	0.00	0.00
						Female	1	1	0	0	0	0	0	0	0
						%	100.00	100.00	0.00	0.00	0.00	0.00	0.00	0.00	0.00
						Non-binary	0	0	0	0	0	0	0	0	0
						%	0.00	0.00	0.00	0.00	0.00	0.00	0.00	0.00	0.00
						Unknown	0	0	0	0	0	0	0	0	0
						%	0.00	0.00	0.00	0.00	0.00	0.00	0.00	0.00	0.00

Department: Admin Accounting Manager Name: Wendy Cauley

Incl/		EEO	Salary	Tot							Native		Pacific	Two or more	
Excl	Job Title	Code	Code	Employees			Total	White	Black	Asian	American	Hispanic	Islander	races	Unknown
	Accountant I	2	NA	3	1	Male	1	1	0	0	0	0	0	0	0
						Female	2	1	0	1	0	0	0	0	0
						Non-binary	0	0	0	0	0	0	0	0	0
						Unknown	0	0	0	0	0	0	0	0	0
	Accountant III	2	NA	2	0	Male	0	0	0	0	0	0	0	0	0
						Female	2	2	0	0	0	0	0	0	0

Non-binary	0	0	0	0	0	0	0	0	0
Unknown	0	0	0	0	0	0	0	0	0

Edwardsville

Department: Admin Accounting Manager Name: Wendy Cauley

Incl/		EEO	Salary	т	01						Native		Pacific	Two or more	
Excl	Job Title	Code	Code	Employees	6		Total	White	Black	Asian	American	Hispanic	Islander	races	Unknown
	Accounting Officer	5	NA	3	1	Male	0	0	0	0	0	0	0	0	0
						Female	3	2	1	0	0	0	0	0	0
						Non-binary	0	0	0	0	0	0	0	0	0
						Unknown	0	0	0	0	0	0	0	0	0
	Accounting Specialist	5	NA	1	0	Male	0	0	0	0	0	0	0	0	0
						Female	1	1	0	0	0	0	0	0	0
						Non-binary	0	0	0	0	0	0	0	0	0
						Unknown	0	0	0	0	0	0	0	0	0
	Bus/Admin Associate	2	NA	1	0	Male	0	0	0	0	0	0	0	0	0
						Female	1	1	0	0	0	0	0	0	0
						Non-binary	0	0	0	0	0	0	0	0	0
						Unknown	0	0	0	0	0	0	0	0	0
	Business Manager	2	NA	1	0	Male	0	0	0	0	0	0	0	0	0
						Female	1	1	0	0	0	0	0	0	0
						Non-binary	0	0	0	0	0	0	0	0	0
						Unknown	0	0	0	0	0	0	0	0	0
Totals	5			11	2	Male	1	1	0	0	0	0	0	0	0
					18.18	%	9.09	9.09	0.00	0.00	0.00	0.00	0.00	0.00	0.00
						Female	10	8	1	1	0	0	0	0	0
						%	90.91	72.73	9.09	9.09	0.00	0.00	0.00	0.00	0.00
						Non-binary	0	0	0	0	0	0	0	0	0
						%	0.00	0.00	0.00	0.00	0.00	0.00	0.00	0.00	0.00
						Unknown	0	0	0	0	0	0	0	0	0
						%	0.00	0.00	0.00	0.00	0.00	0.00	0.00	0.00	0.00

Edwardsville

Department: Administration, VC Manager Name: William Ratzleff

				То	tal									Two or	
Incl/		EEO	Salary								Native		Pacific	more	
Excl	Job Title	Code	Code	Employees			Total	White	Black	Asian	American		Islander	races	Unknown
	Office Administrator	5	NA	1	0	Male	0	0	0	0	0	0	0	0	0
						Female	1	1	0	0	0	0	0	0	0
						Non-binary	0	0	0	0	0	0	0	0	0
						Unknown	0	0	0	0	0	0	0	0	0
	Office Support	5	NA	1	0	Male	0	0	0	0	0	0	0	0	0
	Specialist					Female	1	1	0	0	0	0	0	0	0
						Non-binary	0	0	0	0	0	0	0	0	0
						Unknown	0	0	0	0	0	0	0	0	0
	Vice Chancellor	1.1	NA	1	0	Male	1	1	0	0	0	0	0	0	0
						Female	0	0	0	0	0	0	0	0	0
						Non-binary	0	0	0	0	0	0	0	0	0
						Unknown	0	0	0	0	0	0	0	0	0
Totals	3			3	0	Male	1	1	0	0	0	0	0	0	0
					0.00	%	33.33	33.33	0.00	0.00	0.00	0.00	0.00	0.00	0.00
						Female	2	2	0	0	0	0	0	0	0
						%	66.67	66.67	0.00	0.00	0.00	0.00	0.00	0.00	0.00
						Non-binary	0	0	0	0	0	0	0	0	0
						%	0.00	0.00	0.00	0.00	0.00	0.00	0.00	0.00	0.00
						Unknown	0	0	0	0	0	0	0	0	0
						%	0.00	0.00	0.00	0.00	0.00	0.00	0.00	0.00	0.00

Edwardsville

Department: Admissions Manager Name: Samantha Ray

........

Incl/		EEO	Salary	Tot							Native		Pacific	Two or more	
Excl	Job Title	Code	Code	Employees			Total	White	Black	Asian	American	Hispanic	Islander	races	Unknown
	Admissions & Records	2	NA	1	0	Male	0	0	0	0	0	0	0	0	0
	Coord.					Female	1	1	0	0	0	0	0	0	0
						Non-binary	0	0	0	0	0	0	0	0	0
						Unknown	0	0	0	0	0	0	0	0	0
	Coordinator	2	NA	5	1	Male	1	1	0	0	0	0	0	0	0
						Female	4	3	1	0	0	0	0	0	0
						Non-binary	0	0	0	0	0	0	0	0	0
						Unknown	0	0	0	0	0	0	0	0	0
	Director	2	NA	1	0	Male	0	0	0	0	0	0	0	0	0
						Female	1	1	0	0	0	0	0	0	0
						Non-binary	0	0	0	0	0	0	0	0	0
						Unknown	0	0	0	0	0	0	0	0	0
	Director, Asc	2	NA	1	0	Male	0	0	0	0	0	0	0	0	0
	,					Female	1	1	0	0	0	0	0	0	0
						Non-binary	0	0	0	0	0	0	0	0	0 0
						Unknown	0	0	0	0	0	0	0	0	0
	Director, Ast	2	NA	2	2	Male	0	0	0	0	0	0	0	0	0
	Director, Ast	2	IN/A	2	2	Female	2	0	1	0	0	0	0	1	0
						Non-binary			•		0	0		0	-
							0	0	0	0			0		0
		•			•	Unknown	0	0	0	0	0	0	0	0	0
	IT Technical Asc	3	NA	1	0	Male	0	0	0	0	0	0	0	0	0
						Female	1	1	0	0	0	0	0	0	0
						Non-binary	0	0	0	0	0	0	0	0	0
						Unknown	0	0	0	0	0	0	0	0	0

Edwardsville

Department: Admissions Manager Name: Samantha Ray

Incl/ Excl	Job Title	EEO Code	Salary Code	Tot Employees			Total	White	Black	Asian	Native American	Hispanic	Pacific Islander	Two or more races	Unknown
	Office Administrator	5	NA	1	0	Male	0	0	0	0	0	0	0	0	0
						Female	1	1	0	0	0	0	0	0	0
						Non-binary	0	0	0	0	0	0	0	0	0
						Unknown	0	0	0	0	0	0	0	0	0
	Office Support	5	NA	1	0	Male	0	0	0	0	0	0	0	0	0
	Specialist					Female	1	1	0	0	0	0	0	0	0
						Non-binary	0	0	0	0	0	0	0	0	0
						Unknown	0	0	0	0	0	0	0	0	0
	Officer, Adm/Rec	2	NA	1	0	Male	0	0	0	0	0	0	0	0	0
						Female	1	1	0	0	0	0	0	0	0
						Non-binary	0	0	0	0	0	0	0	0	0
						Unknown	0	0	0	0	0	0	0	0	0
	Representative,	5	NA	3	1	Male	1	1	0	0	0	0	0	0	0
	Admissions/Rec					Female	2	1	1	0	0	0	0	0	0
						Non-binary	0	0	0	0	0	0	0	0	0
						Unknown	0	0	0	0	0	0	0	0	0
Tota	ls			17	4	Male	2	2	0	0	0	0	0	0	0
					23.53	%	11.76	11.76	0.00	0.00	0.00	0.00	0.00	0.00	0.00
						Female	15	11	3	0	0	0	•	1	0
						%					0	0	0		0
						70	88.24	64.71	17.65	0.00	0.00	0.00	0.00	5.88	0.00
						Non-binary	0	0	0	0	0	0	0	0	0
						%	0.00	0.00	0.00	0.00	0.00	0.00	0.00	0.00	0.00
						Unknown	0	0	0	0	0	0	0	0	0
						%	0.00	0.00	0.00	0.00	0.00	0.00	0.00	0.00	0.00

Edwardsville

Department: Applied Communication Studies Manager Name: Eric Wrobbel

Incl/		EEO	Salary	Tot							Native		Pacific	Two or more	
Excl	Job Title	Code	Code	Employees			Total	White	Black	Asian		Hispanic	Islander	races	Unknown
	Office Support	5	NA	1	1	Male	0	0	0	0	0	0	0	0	0
	Specialist					Female	1	0	1	0	0	0	0	0	0
						Non-binary	0	0	0	0	0	0	0	0	0
						Unknown	0	0	0	0	0	0	0	0	0
Totals	5			1	1	Male	0	0	0	0	0	0	0	0	0
					100.00	%	0.00	0.00	0.00	0.00	0.00	0.00	0.00	0.00	0.00
						Female	1	0	1	0	0	0	0	0	0
						%	100.00	0.00	100.00	0.00	0.00	0.00	0.00	0.00	0.00
						Non-binary	0	0	0	0	0	0	0	0	0
						%	0.00	0.00	0.00	0.00	0.00	0.00	0.00	0.00	0.00
						Unknown	0	0	0	0	0	0	0	0	0
						%	0.00	0.00	0.00	0.00	0.00	0.00	0.00	0.00	0.00

Department: Applied Health Manager Name: Joshua Wooten & Huaibo Xin

inci/ Exci	Job Title	EEO Code	Salary Code	Toi Employees		Total	White	Black	Asian	Native American	Hispanic	Pacific Islander	Two or more races	Unknown
	Office Manager	5	NA	1	0 Male	0	0	0	0	0	0	0	0	0
					Female	e 1	1	0	0	0	0	0	0	0
					Non-bina	ary 0	0	0	0	0	0	0	0	0
					Unknow	n 0	0	0	0	0	0	0	0	0

Edwardsville

Department: Applied Health Manager Name: Joshua Wooten & Huaibo Xin

Incl/		EEO	Salary	Tot							Native		Pacific	Two or more	
Excl	Job Title	Code	Code	Employees			Total	White	Black	Asian	American	Hispanic	Islander	races	Unknown
	Office Support	5	NA	3	0	Male	0	0	0	0	0	0	0	0	0
	Specialist					Female	3	3	0	0	0	0	0	0	0
						Non-binary	0	0	0	0	0	0	0	0	0
						Unknown	0	0	0	0	0	0	0	0	0
Totals	i			4	0	Male	0	0	0	0	0	0	0	0	0
					0.00	%	0.00	0.00	0.00	0.00	0.00	0.00	0.00	0.00	0.00
						Female	4	4	0	0	0	0	0	0	0
						%	100.00	100.00	0.00	0.00	0.00	0.00	0.00	0.00	0.00
						Non-binary	0	0	0	0	0	0	0	0	0
						%	0.00	0.00	0.00	0.00	0.00	0.00	0.00	0.00	0.00
						Unknown	0	0	0	0	0	0	0	0	0
						%	0.00	0.00	0.00	0.00	0.00	0.00	0.00	0.00	0.00

-

Edwardsville Department: Art and Design Manager Name: Larry LaFond

			То	tal									Two or	
Incl/	EEO	Salary								Native		Pacific	more	
Excl Job Title	Code	Code	Employees	Minorities		Total	White	Black	Asian	American	Hispanic	Islander	races	Unknown
Office Manager	5	NA	1	0	Male	0	0	0	0	0	0	0	0	0
					Female	1	1	0	0	0	0	0	0	0
					Non-binary	0	0	0	0	0	0	0	0	0
					Unknown	0	0	0	0	0	0	0	0	0
Totals			1	0	Male	0	0	0	0	0	0	0	0	0
				0.00	%	0.00	0.00	0.00	0.00	0.00	0.00	0.00	0.00	0.00
					Female	1	1	0	0	0	0	0	0	0
					%	100.00	100.00	0.00	0.00	0.00	0.00	0.00	0.00	0.00
					Non-binary	0	0	0	0	0	0	0	0	0
					%	0.00	0.00	0.00	0.00	0.00	0.00	0.00	0.00	0.00
					Unknown	0	0	0	0	0	0	0	0	0
					%	0.00	0.00	0.00	0.00	0.00	0.00	0.00	0.00	0.00

Department: Arts and Sci, Coll of (Admin) Manager Name: Kevin Leonard

Incl/		EEO	Salary	Τοί							Native		Pacific	Two or more	
Excl	Job Title	Code	Code	Employees			Total	White	Black	Asian		Hispanic	Islander	races	Unknown
	Academic Advisor I	2	NA	3	1	Male	1	1	0	0	0	0	0	0	0
						Female	2	1	1	0	0	0	0	0	0
						Non-binary	0	0	0	0	0	0	0	0	0
						Unknown	0	0	0	0	0	0	0	0	0
	Academic Advisor II	2	NA	1	0	Male	1	1	0	0	0	0	0	0	0
						Female	0	0	0	0	0	0	0	0	0

Non-binary	0	0	0	0	0	0	0	0	0
Unknown	0	0	0	0	0	0	0	0	0

Edwardsville

Department: Arts and Sci, Coll of (Admin) Manager Name: Kevin Leonard

Incl/ Excl	Job Title	EEO Code	Salary Code	To ¹ Employees			Total	White	Black	Asian	Native American	Hispanic	Pacific Islander	Two or more races	Unknown
	Accounting Associate	2	NA	1	1	Male	0	0	0	0	0	0	0	0	0
						Female	1	0	0	1	0	0	0	0	0
						Non-binary	0	0	0	0	0	0	0	0	0
						Unknown	0	0	0	0	0	0	0	0	0
	Aide, Administrative	5	NA	2	0	Male	0	0	0	0	0	0	0	0	0
						Female	2	2	0	0	0	0	0	0	0
						Non-binary	0	0	0	0	0	0	0	0	0
						Unknown	0	0	0	0	0	0	0	0	0
	Budget Analyst	2	NA	1	0	Male	0	0	0	0	0	0	0	0	0
						Female	1	1	0	0	0	0	0	0	0
						Non-binary	0	0	0	0	0	0	0	0	0
						Unknown	0	0	0	0	0	0	0	0	0
	Bus/Admin Associate	2	NA	1	1	Male	0	0	0	0	0	0	0	0	0
						Female	1	0	1	0	0	0	0	0	0
						Non-binary	0	0	0	0	0	0	0	0	0
						Unknown	0	0	0	0	0	0	0	0	0
	Dean	1.1	NA	1	0	Male	1	1	0	0	0	0	0	0	0
						Female	0	0	0	0	0	0	0	0	0
						Non-binary	0	0	0	0	0	0	0	0	0
						Unknown	0	0	0	0	0	0	0	0	0
	Dean, Asc	1.2	NA	1	1	Male	0	0	0	0	0	0	0	0	0
						Female	1	0	1	0	0	0	0	0	0
						Non-binary	0	0	0	0	0	0	0	0	0
						Unknown	0	0	0	0	0	0	0	0	0

Edwardsville

Department: Arts and Sci, Coll of (Admin) Manager Name: Kevin Leonard

inci/ Exci	Job Title	EEO Code	Salary Code	Tot Employees			Total	White	Black	Asian	Native American	Hispanic	Pacific Islander	Two or more races	Unknown
Excl	Dean, Asc	1.2	NA	1	0	Male	1	1	0	0	0	0	0	0	0
						Female	0	0	0	0	0	0	0	0	0
						Non-binary	0	0	0	0	0	0	0	0	0
						Unknown	0	0	0	0	0	0	0	0	0
Incl	Dean, Asc	1.2	NA	1	0	Male	1	1	0	0	0	0	0	0	0
						Female	0	0	0	0	0	0	0	0	0
						Non-binary	0	0	0	0	0	0	0	0	0
						Unknown	0	0	0	0	0	0	0	0	0
	Director	2	NA	1	0	Male	1	1	0	0	0	0	0	0	0
						Female	0	0	0	0	0	0	0	0	0
						Non-binary	0	0	0	0	0	0	0	0	0
						Unknown	0	0	0	0	0	0	0	0	0
	Events Administrator	2	NA	1	0	Male	0	0	0	0	0	0	0	0	0
	Associate					Female	1	1	0	0	0	0	0	0	0
						Non-binary	0	0	0	0	0	0	0	0	0
						Unknown	0	0	0	0	0	0	0	0	0
	Office Administrator	5	NA	1	0	Male	0	0	0	0	0	0	0	0	0
						Female	1	1	0	0	0	0	0	0	0
						Non-binary	0	0	0	0	0	0	0	0	0
						Unknown	0	0	0	0	0	0	0	0	0
	Office Manager	5	NA	1	0	Male	0	0	0	0	0	0	0	0	0
						Female	1	1	0	0	0	0	0	0	0
						Non-binary	0	0	0	0	0	0	0	0	0
						Unknown	0	0	0	0	0	0	0	0	0

Edwardsville

Department: Arts and Sci, Coll of (Admin) Manager Name: Kevin Leonard

Incl/		EEO	Salary	Tot							Native		Pacific	Two or more	
Excl	Job Title	Code	Code	Employees			Total	White	Black	Asian	American	Hispanic	Islander	races	Unknown
	Office Support	5	NA	1	1	Male	0	0	0	0	0	0	0	0	0
	Specialist					Female	1	0	0	1	0	0	0	0	0
						Non-binary	0	0	0	0	0	0	0	0	0
						Unknown	0	0	0	0	0	0	0	0	0
	Senior Academic	2	NA	2	1	Male	0	0	0	0	0	0	0	0	0
	Advisor					Female	2	1	1	0	0	0	0	0	0
						Non-binary	0	0	0	0	0	0	0	0	0
						Unknown	0	0	0	0	0	0	0	0	0
Total	S			20	6	Male	6	6	0	0	0	0	0	0	0
					30.00	%	30.00	30.00	0.00	0.00	0.00	0.00	0.00	0.00	0.00
						Female	14	8	4	2	0	0	0	0	0
						%	70.00	40.00	20.00	10.00	0.00	0.00	0.00	0.00	0.00
						Non-binary	0	0	0	0	0	0	0	0	0
						%	0.00	0.00	0.00	0.00	0.00	0.00	0.00	0.00	0.00
						Unknown	0	0	0	0	0	0	0	0	0
						%	0.00	0.00	0.00	0.00	0.00	0.00	0.00	0.00	0.00

Edwardsville

Department: Arts and Sci, Coll of (Centrl) Manager Name: Melanie Ethridge

				То	otal									Two or	
Incl/		EEO	Salary								Native		Pacific	more	
Excl	Job Title	Code	Code	Employees	Minorities		Total	White	Black	Asian	American	Hispanic	Islander	races	Unknown
	Publications Manager	2	NA	1	0	Male	0	0	0	0	0	0	0	0	0
						Female	1	1	0	0	0	0	0	0	0
						Non-binary	0	0	0	0	0	0	0	0	0
						Unknown	0	0	0	0	0	0	0	0	0
Totals	;			1	0	Male	0	0	0	0	0	0	0	0	0
					0.00	%	0.00	0.00	0.00	0.00	0.00	0.00	0.00	0.00	0.00
						Female	1	1	0	0	0	0	0	0	0
						%	100.00	100.00	0.00	0.00	0.00	0.00	0.00	0.00	0.00
						Non-binary	0	0	0	0	0	0	0	0	0
						%	0.00	0.00	0.00	0.00	0.00	0.00	0.00	0.00	0.00
						Unknown	0	0	0	0	0	0	0	0	0
						%	0.00	0.00	0.00	0.00	0.00	0.00	0.00	0.00	0.00

Department: Biological Sciences Manager Name: Jason Williams

Incl/		EEO	Salary	Tot							Native		Pacific	Two or more	
Excl	Job Title	Code	Code	Employees			Total	White	Black	Asian	American	Hispanic	Islander	races	Unknown
	Manager Laboratory	2	NA	1	0	Male	1	1	0	0	0	0	0	0	0
						Female	0	0	0	0	0	0	0	0	0
						Non-binary	0	0	0	0	0	0	0	0	0
						Unknown	0	0	0	0	0	0	0	0	0
	Office Manager	5	NA	1	0	Male	0	0	0	0	0	0	0	0	0
						Female	1	1	0	0	0	0	0	0	0

Non-binary	0	0	0	0	0	0	0	0	0
Unknown	0	0	0	0	0	0	0	0	0

Edwardsville Department: Biological Sciences Manager Name: Jason Williams

				То	tal									Two or	
Incl/		EEO	Salary								Native		Pacific	more	
Excl	Job Title	Code	Code	Employees	Minorities		Total	White	Black	Asian	American	Hispanic	Islander	races	Unknown
	Researcher	2	NA	1	0	Male	0	0	0	0	0	0	0	0	0
						Female	1	1	0	0	0	0	0	0	0
						Non-binary	0	0	0	0	0	0	0	0	0
						Unknown	0	0	0	0	0	0	0	0	0
Totals	;			3	0	Male	1	1	0	0	0	0	0	0	0
					0.00	%	33.33	33.33	0.00	0.00	0.00	0.00	0.00	0.00	0.00
						Female	2	2	0	0	0	0	0	0	0
						%	66.67	66.67	0.00	0.00	0.00	0.00	0.00	0.00	0.00
						Non-binary	0	0	0	0	0	0	0	0	0
						%	0.00	0.00	0.00	0.00	0.00	0.00	0.00	0.00	0.00
						Unknown	0	0	0	0	0	0	0	0	0
						%	0.00	0.00	0.00	0.00	0.00	0.00	0.00	0.00	0.00

Department: Bursar Manager Name: James Burgdorf

Incl/		EEO	Salary	Τοι							Native		Pacific	Two or more	
Excl	Job Title	Code	Code	Employees			Total	White	Black	Asian	American	Hispanic	Islander	races	Unknown
	Accountant III	2	NA	1	0	Male	0	0	0	0	0	0	0	0	0
						Female	1	1	0	0	0	0	0	0	0
						Non-binary	0	0	0	0	0	0	0	0	0
						Unknown	0	0	0	0	0	0	0	0	0
	Accounting Officer	5	NA	3	0	Male	1	1	0	0	0	0	0	0	0
						Female	2	2	0	0	0	0	0	0	0

Non-binary	0	0	0	0	0	0	0	0	0
Unknown	0	0	0	0	0	0	0	0	0

Edwardsville

Department: Bursar Manager Name: James Burgdorf

inci/ Exci	Job Title	EEO Code	Salary Code	Tot Employees			Total	White	Black	Asian	Native American	Hispanic	Pacific Islander	Two or more races	Unknown
	Asst. Collection	5	NA	1	0	Male	0	0	0	0	0	0	0	0	0
	Manager					Female	1	1	0	0	0	0	0	0	0
						Non-binary	0	0	0	0	0	0	0	0	0
						Unknown	0	0	0	0	0	0	0	0	0
	Cashier III	5	NA	3	0	Male	0	0	0	0	0	0	0	0	0
						Female	3	3	0	0	0	0	0	0	0
						Non-binary	0	0	0	0	0	0	0	0	0
						Unknown	0	0	0	0	0	0	0	0	0
	Collection Manager	5	NA	1	0	Male	0	0	0	0	0	0	0	0	0
						Female	1	1	0	0	0	0	0	0	0
						Non-binary	0	0	0	0	0	0	0	0	0
						Unknown	0	0	0	0	0	0	0	0	0
	Collection Specialist	5	NA	3	0	Male	0	0	0	0	0	0	0	0	0
						Female	3	3	0	0	0	0	0	0	0
						Non-binary	0	0	0	0	0	0	0	0	0
						Unknown	0	0	0	0	0	0	0	0	0
	Director, Asc	2	NA	1	0	Male	1	1	0	0	0	0	0	0	0
						Female	0	0	0	0	0	0	0	0	0
						Non-binary	0	0	0	0	0	0	0	0	0
						Unknown	0	0	0	0	0	0	0	0	0
	Office Support Asc	5	NA	1	0	Male	0	0	0	0	0	0	0	0	0
						Female	1	1	0	0	0	0	0	0	0
						Non-binary	0	0	0	0	0	0	0	0	0
						Unknown	0	0	0	0	0	0	0	0	0

Edwardsville

Department: Bursar Manager Name: James Burgdorf

Incl/		EEO	Salary	Tot							Native		Pacific	Two or more	
Excl	Job Title	Code	Code	Employees			Total	White	Black	Asian	American	Hispanic	Islander	races	Unknown
	Procedures and Sys	3	NA	1	0	Male	0	0	0	0	0	0	0	0	0
	Analyst III					Female	1	1	0	0	0	0	0	0	0
						Non-binary	0	0	0	0	0	0	0	0	0
						Unknown	0	0	0	0	0	0	0	0	0
	Univ Cashier Ops Mgr	5	NA	1	0	Male	0	0	0	0	0	0	0	0	0
						Female	1	1	0	0	0	0	0	0	0
						Non-binary	0	0	0	0	0	0	0	0	0
						Unknown	0	0	0	0	0	0	0	0	0
Totals	6			16	0	Male	2	2	0	0	0	0	0	0	0
					0.00	%	12.50	12.50	0.00	0.00	0.00	0.00	0.00	0.00	0.00
						Female	14	14	0	0	0	0	0	0	0
						%	87.50	87.50	0.00	0.00	0.00	0.00	0.00	0.00	0.00
						Non-binary	0	0	0	0	0	0	0	0	0
						%	0.00	0.00	0.00	0.00	0.00	0.00	0.00	0.00	0.00
						Unknown	0	0	0	0	0	0	0	0	0
						%	0.00	0.00	0.00	0.00	0.00	0.00	0.00	0.00	0.00

-

Department: Business, School of (Admin) Manager Name: Janice Joplin

Incl/		EEO	Salary	То	tal						Native		Pacific	Two or more	
Excl	Job Title	Code	Code	Employees	Minorities		Total	White	Black	Asian	American	Hispanic	Islander	races	Unknown
	Bus/Admin Associate	2	NA	2	0	Male	0	0	0	0	0	0	0	0	0
						Female	2	2	0	0	0	0	0	0	0
						Non-binary	0	0	0	0	0	0	0	0	0
						Unknown	0	0	0	0	0	0	0	0	0

Edwardsville

Department: Business, School of (Admin) Manager Name: Janice Joplin

inci/ Exci	Job Title	EEO Code	Salary Code	Tot Employees			Total	White	Black	Asian	Native American	Hispanic	Pacific Islander	Two or more races	Unknown
	Dean	1.1	NA	1	0	Male	0	0	0	0	0	0	0	0	0
						Female	1	1	0	0	0	0	0	0	0
						Non-binary	0	0	0	0	0	0	0	0	0
						Unknown	0	0	0	0	0	0	0	0	0
	Dean, Asc	1.2	NA	1	0	Male	1	1	0	0	0	0	0	0	0
						Female	0	0	0	0	0	0	0	0	0
						Non-binary	0	0	0	0	0	0	0	0	0
						Unknown	0	0	0	0	0	0	0	0	0
	Director Program	2	NA	1	0	Male	0	0	0	0	0	0	0	0	0
						Female	1	1	0	0	0	0	0	0	0
						Non-binary	0	0	0	0	0	0	0	0	0
						Unknown	0	0	0	0	0	0	0	0	0
	Office Administrator	5	NA	1	0	Male	0	0	0	0	0	0	0	0	0
						Female	1	1	0	0	0	0	0	0	0
						Non-binary	0	0	0	0	0	0	0	0	0
						Unknown	0	0	0	0	0	0	0	0	0
Totals	5			6	0	Male	1	1	0	0	0	0	0	0	0
					0.00	%	16.67	16.67	0.00	0.00	0.00	0.00	0.00	0.00	0.00
						Female	5	5	0	0	0	0	0	0	0
						%	83.33	83.33	0.00	0.00	0.00	0.00	0.00	0.00	0.00
						Non-binary	0	0	0	0	0	0	0	0	0
						%	0.00	0.00	0.00	0.00	0.00	0.00	0.00	0.00	0.00
						Unknown	0	0	0	0	0	0	0	0	0
						%	0.00	0.00	0.00	0.00	0.00	0.00	0.00	0.00	0.00

Edwardsville

Department: Business, School of (Central) Manager Name: Norris Manning

inci/ Exci	Job Title	EEO Code	Salary Code	Tol Employees			Total	White	Black	Asian	Native American	Hispanic	Pacific Islander	Two or more races	Unknown
	Academic Advisor I	2	NA	1	0	Male	0	0	0	0	0	0	0	0	0
						Female	1	1	0	0	0	0	0	0	0
						Non-binary	0	0	0	0	0	0	0	0	0
						Unknown	0	0	0	0	0	0	0	0	0
	Academic Advisor II	2	NA	4	0	Male	2	2	0	0	0	0	0	0	0
						Female	2	2	0	0	0	0	0	0	0
						Non-binary	0	0	0	0	0	0	0	0	0
						Unknown	0	0	0	0	0	0	0	0	0
	Director	2	NA	1	0	Male	1	1	0	0	0	0	0	0	0
						Female	0	0	0	0	0	0	0	0	0
						Non-binary	0	0	0	0	0	0	0	0	0
						Unknown	0	0	0	0	0	0	0	0	0
	Director Program	2	NA	2	1	Male	0	0	0	0	0	0	0	0	0
						Female	2	1	0	0	0	1	0	0	0
						Non-binary	0	0	0	0	0	0	0	0	0
						Unknown	0	0	0	0	0	0	0	0	0
	Instructor (P)	2	NA	1	0	Male	0	0	0	0	0	0	0	0	0
						Female	1	1	0	0	0	0	0	0	0
						Non-binary	0	0	0	0	0	0	0	0	0
						Unknown	0	0	0	0	0	0	0	0	0
	Lead Academic Advisor	2	NA	1	0	Male	0	0	0	0	0	0	0	0	0
						Female	1	1	0	0	0	0	0	0	0
						Non-binary	0	0	0	0	0	0	0	0	0
						Unknown	0	0	0	0	0	0	0	0	0

Edwardsville

Department: Business, School of (Central) Manager Name: Norris Manning

Incl/		EEO	Salary	Tot							Native		Pacific	Two or more	
Excl	Job Title	Code	Code	Employees			Total	White	Black	Asian	American	Hispanic	Islander	races	Unknown
	Officer, Adm/Rec	2	NA	1	0	Male	0	0	0	0	0	0	0	0	0
						Female	1	1	0	0	0	0	0	0	0
					I	Non-binary	0	0	0	0	0	0	0	0	0
						Unknown	0	0	0	0	0	0	0	0	0
	Program/Student	2	NA	1	0	Male	0	0	0	0	0	0	0	0	0
	Advisor					Female	1	1	0	0	0	0	0	0	0
					I	Non-binary	0	0	0	0	0	0	0	0	0
						Unknown	0	0	0	0	0	0	0	0	0
Totals	\$			12	1	Male	3	3	0	0	0	0	0	0	0
					8.33	%	25.00	25.00	0.00	0.00	0.00	0.00	0.00	0.00	0.00
						Female	9	8	0	0	0	1	0	0	0
						%	75.00	66.67	0.00	0.00	0.00	8.33	0.00	0.00	0.00
					I	Non-binary	0	0	0	0	0	0	0	0	0
						%	0.00	0.00	0.00	0.00	0.00	0.00	0.00	0.00	0.00
						Unknown	0	0	0	0	0	0	0	0	0
						%	0.00	0.00	0.00	0.00	0.00	0.00	0.00	0.00	0.00

Department: Campus Recreation Manager Name: Keith Becherer

Incl/		EEO	Salary	Το	tal						Native		Pacific	Two or more	
Excl	Job Title	Code	Code	Employees	Minorities		Total	White	Black	Asian	American	Hispanic	Islander	races	Unknown
	Bldg Service Worker	9	NA	2	1	Male	2	1	1	0	0	0	0	0	0
						Female	0	0	0	0	0	0	0	0	0
						Non-binary	0	0	0	0	0	0	0	0	0
						Unknown	0	0	0	0	0	0	0	0	0

Edwardsville

Department: Campus Recreation Manager Name: Keith Becherer

Incl/		EEO	Salary	Tot							Native		Pacific	Two or more	
Excl	Job Title	Code	Code	Employees			Total	White	Black	Asian	American	Hispanic	Islander	races	Unknown
	Bldg Svc Sub-Foreman	9	NA	1	0	Male	0	0	0	0	0	0	0	0	0
						Female	1	1	0	0	0	0	0	0	0
						Non-binary	0	0	0	0	0	0	0	0	0
						Unknown	0	0	0	0	0	0	0	0	0
	Campus Recreation	2	NA	5	3	Male	2	0	0	0	0	1	0	1	0
	Coordinator					Female	3	2	1	0	0	0	0	0	0
						Non-binary	0	0	0	0	0	0	0	0	0
						Unknown	0	0	0	0	0	0	0	0	0
	Coordinator, Program	2	NA	1	0	Male	0	0	0	0	0	0	0	0	0
						Female	1	1	0	0	0	0	0	0	0
						Non-binary	0	0	0	0	0	0	0	0	0
						Unknown	0	0	0	0	0	0	0	0	0
	Director	2	NA	1	0	Male	1	1	0	0	0	0	0	0	0
						Female	0	0	0	0	0	0	0	0	0
						Non-binary	0	0	0	0	0	0	0	0	0
						Unknown	0	0	0	0	0	0	0	0	0
	Director Program	2	NA	2	1	Male	1	1	0	0	0	0	0	0	0
						Female	1	0	0	0	0	1	0	0	0
						Non-binary	0	0	0	0	0	0	0	0	0
						Unknown	0	0	0	0	0	0	0	0	0
	Events Coordinator	5	NA	1	1	Male	0	0	0	0	0	0	0	0	0
						Female	1	0	1	0	0	0	0	0	0
						Non-binary	0	0	0	0	0	0	0	0	0
						Unknown	0	0	0	0	0	0	0	0	0

Edwardsville

Department: Campus Recreation Manager Name: Keith Becherer

Incl/		EEO	Salary	Tot							Native		Pacific	Two or more	
Excl	Job Title	Code	Code	Employees			Total	White	Black	Asian	American	Hispanic	Islander	races	Unknown
	Office Manager	5	NA	1	0	Male	0	0	0	0	0	0	0	0	0
						Female	1	1	0	0	0	0	0	0	0
						Non-binary	0	0	0	0	0	0	0	0	0
						Unknown	0	0	0	0	0	0	0	0	0
	Office Support Asc	5	NA	1	0	Male	0	0	0	0	0	0	0	0	0
						Female	1	1	0	0	0	0	0	0	0
						Non-binary	0	0	0	0	0	0	0	0	0
						Unknown	0	0	0	0	0	0	0	0	0
Totals	;			15	6	Male	6	3	1	0	0	1	0	1	0
					40.00	%	40.00	20.00	6.67	0.00	0.00	6.67	0.00	6.67	0.00
						Female	9	6	2	0	0	1	0	0	0
						%	60.00	40.00	13.33	0.00	0.00	6.67	0.00	0.00	0.00
						Non-binary	0	0	0	0	0	0	0	0	0
						%	0.00	0.00	0.00	0.00	0.00	0.00	0.00	0.00	0.00
						Unknown	0	0	0	0	0	0	0	0	0
						%	0.00	0.00	0.00	0.00	0.00	0.00	0.00	0.00	0.00

Department: Career Development Center Manager Name: Susan Seibert

Incl/		EEO	Salary	То	tel						Native		Pacific	Two or more	
Excl	Job Title	Code	Code	Employees	Minorities		Total	White	Black	Asian	American	Hispanic	Islander	races	Unknown
	Bus/Admin Associate	2	NA	1	0	Male	0	0	0	0	0	0	0	0	0
						Female	1	1	0	0	0	0	0	0	0
						Non-binary	0	0	0	0	0	0	0	0	0
						Unknown	0	0	0	0	0	0	0	0	0

Edwardsville Department: Career Development Center Manager Name: Susan Seibert

Unknown
0
0
0
0
0
0
0
0
0
0
0
0
0
0.00
0
0.00
0
0.00
0
0
s S

Total

Two or

Workforce Analysis

Edwardsville

Department: CCSVP

Manager Name: Dennis Mares

Incl/	EEO	Salary	Tot							Native		Pacific	Two or more	
Excl Job Title	Code	Code	Employees			Total	White	Black	Asian	American	Hispanic	Islander	races	Unknown
Director	2	NA	1	0	Male	1	1	0	0	0	0	0	0	0
					Female	0	0	0	0	0	0	0	0	0
					Non-binary	0	0	0	0	0	0	0	0	0
					Unknown	0	0	0	0	0	0	0	0	0
Totals			1	0	Male	1	1	0	0	0	0	0	0	0
				0.00	%	100.00	100.00	0.00	0.00	0.00	0.00	0.00	0.00	0.00
					Female	0	0	0	0	0	0	0	0	0
					%	0.00	0.00	0.00	0.00	0.00	0.00	0.00	0.00	0.00
					Non-binary	0	0	0	0	0	0	0	0	0
					%	0.00	0.00	0.00	0.00	0.00	0.00	0.00	0.00	0.00
					Unknown	0	0	0	0	0	0	0	0	0
					%	0.00	0.00	0.00	0.00	0.00	0.00	0.00	0.00	0.00

Department: Chancellor, Ofc of Manager Name: James Minor

Incl/		EEO	Salary	Tot	tal						Native		Pacific	Two or more	
Excl	Job Title	Code	Code	Employees	Minorities		Total	White	Black	Asian	American	Hispanic	Islander	races	Unknown
	Accounting Associate	2	NA	1	0	Male	0	0	0	0	0	0	0	0	0
						Female	1	1	0	0	0	0	0	0	0
						Non-binary	0	0	0	0	0	0	0	0	0
						Unknown	0	0	0	0	0	0	0	0	0
	Chancellor	1.1	NA	1	1	Male	1	0	1	0	0	0	0	0	0
						Female	0	0	0	0	0	0	0	0	0
						Non-binary	0	0	0	0	0	0	0	0	0
						Unknown	0	0	0	0	0	0	0	0	0

Edwardsville

Department: Chancellor, Ofc of Manager Name: James Minor

inci/ Exci	Job Title	EEO Code	Salary Code	Tot Employees			Total	White	Black	Asian	Native American	Hispanic	Pacific Islander	Two or more races	Unknown
	Director, Budget	1.1	NA	1	0	Male	1	1	0	0	0	0	0	0	0
						Female	0	0	0	0	0	0	0	0	0
						Non-binary	0	0	0	0	0	0	0	0	0
						Unknown	0	0	0	0	0	0	0	0	0
	Director, Executive	1.2	NA	1	0	Male	0	0	0	0	0	0	0	0	0
						Female	1	1	0	0	0	0	0	0	0
						Non-binary	0	0	0	0	0	0	0	0	0
						Unknown	0	0	0	0	0	0	0	0	0
	Secretary Executive	5	NA	2	1	Male	1	1	0	0	0	0	0	0	0
						Female	1	0	0	0	0	1	0	0	0
						Non-binary	0	0	0	0	0	0	0	0	0
						Unknown	0	0	0	0	0	0	0	0	0
	Senior Budget Analyst	2	NA	1	0	Male	1	1	0	0	0	0	0	0	0
						Female	0	0	0	0	0	0	0	0	0
						Non-binary	0	0	0	0	0	0	0	0	0
						Unknown	0	0	0	0	0	0	0	0	0
Totals	3			7	2	Male	4	3	1	0	0	0	0	0	0
					28.57	%	57.14	42.86	14.29	0.00	0.00	0.00	0.00	0.00	0.00
						Female	3	2	0	0	0	1	0	0	0
						%	42.86	28.57	0.00	0.00	0.00	14.29	0.00	0.00	0.00
						Non-binary	0	0	0	0	0	0	0	0	0
						%	0.00	0.00	0.00	0.00	0.00	0.00	0.00	0.00	0.00
						Unknown	0	0	0	0	0	0	0	0	0
						%	0.00	0.00	0.00	0.00	0.00	0.00	0.00	0.00	0.00

Edwardsville Department: Chemistry Manager Name: Eric Voss

		Total									Two or	
Incl/	EEO Salary							Native		Pacific	more	
Excl Job Title	Code Code	Employees Minoritie	S	Total	White	Black	Asian	American	Hispanic	Islander	races	Unknown
Office Manager	5 NA	1 0	Male	0	0	0	0	0	0	0	0	0
			Female	1	1	0	0	0	0	0	0	0
			Non-binary	0	0	0	0	0	0	0	0	0
			Unknown	0	0	0	0	0	0	0	0	0
Totals		1 0	Male	0	0	0	0	0	0	0	0	0
		0.00	%	0.00	0.00	0.00	0.00	0.00	0.00	0.00	0.00	0.00
			Female	1	1	0	0	0	0	0	0	0
			%	100.00	100.00	0.00	0.00	0.00	0.00	0.00	0.00	0.00
			Non-binary	0	0	0	0	0	0	0	0	0
			%	0.00	0.00	0.00	0.00	0.00	0.00	0.00	0.00	0.00
			Unknown	0	0	0	0	0	0	0	0	0
			%	0.00	0.00	0.00	0.00	0.00	0.00	0.00	0.00	0.00

Edwardsville

Department: Civil Engr Manager Name: Nader Panahshahi

				То	tal									Two or	
Incl/		EEO	Salary								Native		Pacific	more	
Excl	Job Title	Code	Code	Employees	Minorities		Total	White	Black	Asian	American	Hispanic	Islander	races	Unknown
	Office Manager	5	NA	1	0	Male	0	0	0	0	0	0	0	0	0
						Female	1	1	0	0	0	0	0	0	0
						Non-binary	0	0	0	0	0	0	0	0	0
						Unknown	0	0	0	0	0	0	0	0	0
Totals	;			1	0	Male	0	0	0	0	0	0	0	0	0
					0.00	%	0.00	0.00	0.00	0.00	0.00	0.00	0.00	0.00	0.00
						Female	1	1	0	0	0	0	0	0	0
						%	100.00	100.00	0.00	0.00	0.00	0.00	0.00	0.00	0.00
						Non-binary	0	0	0	0	0	0	0	0	0
						%	0.00	0.00	0.00	0.00	0.00	0.00	0.00	0.00	0.00
						Unknown	0	0	0	0	0	0	0	0	0
						%	0.00	0.00	0.00	0.00	0.00	0.00	0.00	0.00	0.00

Department: Cntr for Predictive Analytics Manager Name: Carrie Butts-Wilmsmeyer

Incl/		EEO	Salary	Tot						Native		Pacific	Two or more	
Excl	Job Title	Code	Code	Employees		Total	White	Black	Asian	American	Hispanic	Islander	races	Unknown
	Director	2	NA	1	0 Male	0	0	0	0	0	0	0	0	0
					Female	1	1	0	0	0	0	0	0	0
					Non-bina	ry 0	0	0	0	0	0	0	0	0
					Unknow	n 0	0	0	0	0	0	0	0	0

Edwardsville

Department: Cntr for Predictive Analytics Manager Name: Carrie Butts-Wilmsmeyer

Incl/		EEO	Salary	Tot							Native		Pacific	Two or more	
	Job Title	Code	Code	Employees			Total	White	Black	Asian		Hispanic		races	Unknown
	Fellow	2	NA	1	0	Male	0	0	0	0	0	0	0	0	0
						Female	1	1	0	0	0	0	0	0	0
						Non-binary	0	0	0	0	0	0	0	0	0
						Unknown	0	0	0	0	0	0	0	0	0
Totals				2	0	Male	0	0	0	0	0	0	0	0	0
					0.00	%	0.00	0.00	0.00	0.00	0.00	0.00	0.00	0.00	0.00
						Female	2	2	0	0	0	0	0	0	0
						%	100.00	100.00	0.00	0.00	0.00	0.00	0.00	0.00	0.00
						Non-binary	0	0	0	0	0	0	0	0	0
						%	0.00	0.00	0.00	0.00	0.00	0.00	0.00	0.00	0.00
						Unknown	0	0	0	0	0	0	0	0	0
						%	0.00	0.00	0.00	0.00	0.00	0.00	0.00	0.00	0.00

Department: Cntr for STEM Res Educ Outrch

Manager Name: Sharon Locke

				Tot	al								Two or	
Incl/		EEO	Salary							Native		Pacific	more	
Excl	Job Title	Code	Code	Employees	Minorities	Total	White	Black	Asian	American	Hispanic	Islander	races	Unknov

Excl	Job Title	Code	Code	Employees	Minorities		Total	White	Black	Asian	American	Hispanic	Islander	races	Unknown
	Aide, Administrative	5	NA	1	0	Male	0	0	0	0	0	0	0	0	0
						Female	1	1	0	0	0	0	0	0	0
						Non-binary	0	0	0	0	0	0	0	0	0
						Unknown	0	0	0	0	0	0	0	0	0
	Asst Professor,	2	NA	3	1	Male	0	0	0	0	0	0	0	0	0

Research	Female	3	2	0	0	0	1	0	0	0
	Non-binary	0	0	0	0	0	0	0	0	0
	Unknown	0	0	0	0	0	0	0	0	0

Edwardsville

Department: Cntr for STEM Res Educ Outrch Manager Name: Sharon Locke

Incl/		EEO	Salary	Tot							Native		Pacific	Two or more	
Excl	Job Title	Code	Code	Employees			Total	White	Black	Asian		Hispanic	Islander	races	Unknown
	Coordinator, Program	2	NA	2	1	Male	0	0	0	0	0	0	0	0	0
						Female	2	1	1	0	0	0	0	0	0
						Non-binary	0	0	0	0	0	0	0	0	0
						Unknown	0	0	0	0	0	0	0	0	0
	Director	2	NA	1	0	Male	0	0	0	0	0	0	0	0	0
						Female	1	1	0	0	0	0	0	0	0
						Non-binary	0	0	0	0	0	0	0	0	0
						Unknown	0	0	0	0	0	0	0	0	0
Totals	5			7	2	Male	0	0	0	0	0	0	0	0	0
					28.57	%	0.00	0.00	0.00	0.00	0.00	0.00	0.00	0.00	0.00
						Female	7	5	1	0	0	1	0	0	0
						%	100.00	71.43	14.29	0.00	0.00	14.29	0.00	0.00	0.00
						Non-binary	0	0	0	0	0	0	0	0	0
						%	0.00	0.00	0.00	0.00	0.00	0.00	0.00	0.00	0.00
						Unknown	0	0	0	0	0	0	0	0	0
						%	0.00	0.00	0.00	0.00	0.00	0.00	0.00	0.00	0.00

Department: Computer Science Manager Name: John Matta

Incl/		EEO	Salary	То	tal						Native		Pacific	Two or more	
Excl	Job Title	Code	Code	Employees	Minorities		Total	White	Black	Asian	American	Hispanic	Islander	races	Unknown
	Office Manager	5	NA	1	0	Male	0	0	0	0	0	0	0	0	0
						Female	1	1	0	0	0	0	0	0	0
						Non-binary	0	0	0	0	0	0	0	0	0
						Unknown	0	0	0	0	0	0	0	0	0

Edwardsville Department: Computer Science Manager Name: John Matta

				To	tal									Two or	
Incl/		EEO	Salary								Native		Pacific	more	
Excl	Job Title	Code	Code	Employees	Minorities		Total	White	Black	Asian	American	Hispanic	Islander	races	Unknown
	Specialist	2	NA	1	0	Male	1	1	0	0	0	0	0	0	0
						Female	0	0	0	0	0	0	0	0	0
						Non-binary	0	0	0	0	0	0	0	0	0
						Unknown	0	0	0	0	0	0	0	0	0
Totals	;			2	0	Male	1	1	0	0	0	0	0	0	0
					0.00	%	50.00	50.00	0.00	0.00	0.00	0.00	0.00	0.00	0.00
						Female	1	1	0	0	0	0	0	0	0
						%	50.00	50.00	0.00	0.00	0.00	0.00	0.00	0.00	0.00
						Non-binary	0	0	0	0	0	0	0	0	0
						%	0.00	0.00	0.00	0.00	0.00	0.00	0.00	0.00	0.00
						Unknown	0	0	0	0	0	0	0	0	0
						%	0.00	0.00	0.00	0.00	0.00	0.00	0.00	0.00	0.00

Department: Counseling Services Manager Name: Courtney Bodde

Incl/		EEO	Salary	Tot							Native		Pacific	Two or more	
Excl	Job Title	Code	Code	Employees			Total	White	Black	Asian	American	Hispanic	Islander	races	Unknown
	Director	2	NA	1	0	Male	0	0	0	0	0	0	0	0	0
						Female	1	1	0	0	0	0	0	0	0
					1	Non-binary	0	0	0	0	0	0	0	0	0
						Unknown	0	0	0	0	0	0	0	0	0
	Director, Asc	2	NA	1	0	Male	0	0	0	0	0	0	0	0	0
						Female	1	1	0	0	0	0	0	0	0

Non-binary	0	0	0	0	0	0	0	0	0
Unknown	0	0	0	0	0	0	0	0	0

Edwardsville Department: Counseling Services Manager Name: Courtney Bodde

				То	tal									Two or	
Incl/		EEO	Salary								Native		Pacific	more	
Excl	Job Title	Code	Code	Employees	Minorities		Total	White	Black	Asian	American	Hispanic	Islander	races	Unknown
	Staff Counselor 1	2	NA	6	3	Male	1	0	0	0	0	0	0	1	0
						Female	5	3	1	0	0	1	0	0	0
						Non-binary	0	0	0	0	0	0	0	0	0
						Unknown	0	0	0	0	0	0	0	0	0
Totals				8	3	Male	1	0	0	0	0	0	0	1	0
					37.50	%	12.50	0.00	0.00	0.00	0.00	0.00	0.00	12.50	0.00
						Female	7	5	1	0	0	1	0	0	0
						%	87.50	62.50	12.50	0.00	0.00	12.50	0.00	0.00	0.00
						Non-binary	0	0	0	0	0	0	0	0	0
						%	0.00	0.00	0.00	0.00	0.00	0.00	0.00	0.00	0.00
						Unknown	0	0	0	0	0	0	0	0	0
						%	0.00	0.00	0.00	0.00	0.00	0.00	0.00	0.00	0.00

Edwardsville Campus

Workforce Analysis

Edwardsville Department: Ctr Adv Mgmt and Prod Manager Name: Giovanna May & Silvia Torres Bowman

				Το	tal									Two or	
Incl/		EEO	Salary								Native		Pacific	more	
Excl	Job Title	Code	Code	Employees	Minorities		Total	White	Black	Asian	American	Hispanic	Islander	races	Unknown
	Bus/Admin Associate	2	NA	1	0	Male	0	0	0	0	0	0	0	0	0
						Female	1	1	0	0	0	0	0	0	0
						Non-binary	0	0	0	0	0	0	0	0	0
						Unknown	0	0	0	0	0	0	0	0	0
Totals	;			1	0	Male	0	0	0	0	0	0	0	0	0
					0.00	%	0.00	0.00	0.00	0.00	0.00	0.00	0.00	0.00	0.00
						Female	1	1	0	0	0	0	0	0	0
						%	100.00	100.00	0.00	0.00	0.00	0.00	0.00	0.00	0.00
						Non-binary	0	0	0	0	0	0	0	0	0
						%	0.00	0.00	0.00	0.00	0.00	0.00	0.00	0.00	0.00
						Unknown	0	0	0	0	0	0	0	0	0
						%	0.00	0.00	0.00	0.00	0.00	0.00	0.00	0.00	0.00
	ertment: Early Child ager Name: Rebecc														
				To	tal									Two or	
Incl/		EEO	Salary								Native		Pacific	more	
Excl	Job Title	Code	Code	Employees	Minorities		Total	White	Black	Asian	American	Hispanic	Islander	races	Unknown
	Child Care Ast	3	NA	2	0	Male	0	0	0	0	0	0	0	0	0
						Female	2	2	0	0	0	0	0	0	0

				Non-binary Unknown	0 0	0 0	0 0	0 0	0 0	0 0	0 0	0 0	0 0
Child Development 3 Associate	NA	1	1	Male Female Non-binary Unknown	0 1 0 0	0 0 0	0 0 0	0 0 0 0	0 0 0	0 1 0 0	0 0 0	0 0 0	0 0 0 0

Edwardsville

Department: Early Childhood Ctr Manager Name: Rebecca Dabbs-MacLean

Incl/ Excl	Job Title	EEO Code	Salary Code	Tol Employees			Total	White	Black	Asian	Native American	Hispanic	Pacific Islander	Two or more races	Unknown
	Child Development	2	NA	5	2	Male	0	0	0	0	0	0	0	0	0
	Supervisor					Female	5	3	1	0	0	0	0	1	0
						Non-binary	0	0	0	0	0	0	0	0	0
						Unknown	0	0	0	0	0	0	0	0	0
	Director	2	NA	1	0	Male	0	0	0	0	0	0	0	0	0
						Female	1	1	0	0	0	0	0	0	0
						Non-binary	0	0	0	0	0	0	0	0	0
						Unknown	0	0	0	0	0	0	0	0	0
	Office Support	5	NA	1	0	Male	0	0	0	0	0	0	0	0	0
	Specialist					Female	1	1	0	0	0	0	0	0	0
						Non-binary	0	0	0	0	0	0	0	0	0
						Unknown	0	0	0	0	0	0	0	0	0
	Senior Business	2	NA	1	0	Male	0	0	0	0	0	0	0	0	0
	Manager					Female	1	1	0	0	0	0	0	0	0
						Non-binary	0	0	0	0	0	0	0	0	0
						Unknown	0	0	0	0	0	0	0	0	0
Totals	5			11	3	Male	0	0	0	0	0	0	0	0	0
					27.27	%	0.00	0.00	0.00	0.00	0.00	0.00	0.00	0.00	0.00
						Female	11	8	1	0	0	1	0	1	0
						%	100.00	72.73	9.09	0.00	0.00	9.09	0.00	9.09	0.00
						Non-binary	0	0	0	0	0	0	0	0	0
						%	0.00	0.00	0.00	0.00	0.00	0.00	0.00	0.00	0.00
						Unknown	0	0	0	0	0	0	0	0	0
						%	0.00	0.00	0.00	0.00	0.00	0.00	0.00	0.00	0.00

Edwardsville

Department: Economics and Finance Manager Name: Rakesh Bharati

Incl/		EEO	Salary	Tot							Native		Pacific	Two or more	
Excl	Job Title	Code	Code	Employees			Total	White	Black	Asian	American	Hispanic	Islander	races	Unknown
	Office Support	5	NA	1	0	Male	0	0	0	0	0	0	0	0	0
	Specialist					Female	1	1	0	0	0	0	0	0	0
						Non-binary	0	0	0	0	0	0	0	0	0
						Unknown	0	0	0	0	0	0	0	0	0
Totals	5			1	0	Male	0	0	0	0	0	0	0	0	0
					0.00	%	0.00	0.00	0.00	0.00	0.00	0.00	0.00	0.00	0.00
						Female	1	1	0	0	0	0	0	0	0
						%	100.00	100.00	0.00	0.00	0.00	0.00	0.00	0.00	0.00
						Non-binary	0	0	0	0	0	0	0	0	0
						%	0.00	0.00	0.00	0.00	0.00	0.00	0.00	0.00	0.00
						Unknown	0	0	0	0	0	0	0	0	0
						%	0.00	0.00	0.00	0.00	0.00	0.00	0.00	0.00	0.00

Department: Educ Leadership Manager Name: Jeremy Snipes

Incl/ Excl	Job Title	EEO Code	Salary Code	Tot Employees		Total	White	Black	Asian	Native American	Hispanic	Pacific Islander	Two or more races	Unknown
	Academic Advisor II	2	NA	1	0 Male	1	1	0	0	0	0	0	0	0
					Fema	e 0	0	0	0	0	0	0	0	0
					Non-bir	ary 0	0	0	0	0	0	0	0	0
					Unkno	vn 0	0	0	0	0	0	0	0	0

Edwardsville

Department: Educ Leadership Manager Name: Jeremy Snipes

Incl/		EEO	Salary	Tot							Native		Pacific	Two or more	
Excl	Job Title	Code	Code	Employees			Total	White	Black	Asian	American	Hispanic	Islander	races	Unknown
	Office Support	5	NA	1	0	Male	0	0	0	0	0	0	0	0	0
	Specialist					Female	1	1	0	0	0	0	0	0	0
						Non-binary	0	0	0	0	0	0	0	0	0
						Unknown	0	0	0	0	0	0	0	0	0
Totals	5			2	0	Male	1	1	0	0	0	0	0	0	0
					0.00	%	50.00	50.00	0.00	0.00	0.00	0.00	0.00	0.00	0.00
						Female	1	1	0	0	0	0	0	0	0
						%	50.00	50.00	0.00	0.00	0.00	0.00	0.00	0.00	0.00
						Non-binary	0	0	0	0	0	0	0	0	0
						%	0.00	0.00	0.00	0.00	0.00	0.00	0.00	0.00	0.00
						Unknown	0	0	0	0	0	0	0	0	0
						%	0.00	0.00	0.00	0.00	0.00	0.00	0.00	0.00	0.00

Department: Education, School of (Admin) Manager Name: Robin Hughes

Incl/		EEO	Salary	Tot							Native		Pacific	Two or more	
Excl	Job Title	Code	Code	Employees			Total	White	Black	Asian	American	Hispanic	Islander	races	Unknown
	Admissions & Records	5	NA	1	0	Male	0	0	0	0	0	0	0	0	0
	Assistant					Female	1	1	0	0	0	0	0	0	0
						Non-binary	0	0	0	0	0	0	0	0	0
						Unknown	0	0	0	0	0	0	0	0	0
	Bus/Admin Associate	2	NA	1	0	Male	0	0	0	0	0	0	0	0	0
						Female	1	1	0	0	0	0	0	0	0
						Non-binary	0	0	0	0	0	0	0	0	0
						Unknown	0	0	0	0	0	0	0	0	0

Edwardsville

Department: Education, School of (Admin) Manager Name: Robin Hughes

Incl/		EEO	Salary								Native		Pacific	more	
Excl	Job Title	Code	Code	Employees	Minorities		Total	White	Black	Asian	American	Hispanic	Islander	races	Unknown
	Dean	1.1	NA	1	1	Male	0	0	0	0	0	0	0	0	0
						Female	1	0	1	0	0	0	0	0	0
						Non-binary	0	0	0	0	0	0	0	0	0
						Unknown	0	0	0	0	0	0	0	0	0
	Dean, Asc	1.2	NA	2	0	Male	1	1	0	0	0	0	0	0	0
						Female	1	1	0	0	0	0	0	0	0
						Non-binary	0	0	0	0	0	0	0	0	0
						Unknown	0	0	0	0	0	0	0	0	0
	Dean, Ast	1.2	NA	1	1	Male	0	0	0	0	0	0	0	0	0
						Female	1	0	1	0	0	0	0	0	0
						Non-binary	0	0	0	0	0	0	0	0	0
						Unknown	0	0	0	0	0	0	0	0	0
	Office Support	5	NA	1	0	Male	0	0	0	0	0	0	0	0	0
	Specialist					Female	1	1	0	0	0	0	0	0	0
						Non-binary	0	0	0	0	0	0	0	0	0
						Unknown	0	0	0	0	0	0	0	0	0

Total

Two or

Edwardsville Campus

Workforce Analysis

Edwardsville

Department: Education, School of (Admin) Manager Name: Robin Hughes

				То	tal									Two or	
Incl/		EEO	Salary								Native		Pacific	more	
Excl	Job Title	Code	Code	Employees	Minorities		Total	White	Black	Asian	American	Hispanic	Islander	races	Unknown
	Specialist	2	NA	1	1	Male	0	0	0	0	0	0	0	0	0
						Female	1	0	0	0	0	1	0	0	0
						Non-binary	0	0	0	0	0	0	0	0	0
						Unknown	0	0	0	0	0	0	0	0	0
Totals	;			8	3	Male	1	1	0	0	0	0	0	0	0
					37.50	%	12.50	12.50	0.00	0.00	0.00	0.00	0.00	0.00	0.00
						Female	7	4	2	0	0	1	0	0	0
						%	87.50	50.00	25.00	0.00	0.00	12.50	0.00	0.00	0.00
						Non-binary	0	0	0	0	0	0	0	0	0
						%	0.00	0.00	0.00	0.00	0.00	0.00	0.00	0.00	0.00
						Unknown	0	0	0	0	0	0	0	0	0
						%	0.00	0.00	0.00	0.00	0.00	0.00	0.00	0.00	0.00

Department: Education, School of (Central) Manager Name: Loen Graceson-Martin

Incl/		EEO	Salary	Tot							Native		Pacific	Two or more	
Excl	Job Title	Code	Code	Employees			Total	White	Black	Asian	American	Hispanic	Islander	races	Unknown
	Academic Advisor II	2	NA	4	0	Male	1	1	0	0	0	0	0	0	0
						Female	3	3	0	0	0	0	0	0	0
						Non-binary	0	0	0	0	0	0	0	0	0
						Unknown	0	0	0	0	0	0	0	0	0
	Aide, Administrative	5	NA	1	1	Male	0	0	0	0	0	0	0	0	0
						Female	1	0	1	0	0	0	0	0	0

Non-binary	0	0	0	0	0	0	0	0	0
Unknown	0	0	0	0	0	0	0	0	0

Edwardsville

Department: Education, School of (Central) Manager Name: Loen Graceson-Martin

inci/ Exci	Job Title	EEO Code	Salary Code	Tol Employees			Total	White	Black	Asian	Native American	Hispanic	Pacific Islander	Two or more races	Unknown
	Director	2	NA	3	3	Male	0	0	0	0	0	0	0	0	0
						Female	3	0	2	0	0	0	0	1	0
						Non-binary	0	0	0	0	0	0	0	0	0
						Unknown	0	0	0	0	0	0	0	0	0
	Director Program	2	NA	1	0	Male	0	0	0	0	0	0	0	0	0
						Female	1	1	0	0	0	0	0	0	0
						Non-binary	0	0	0	0	0	0	0	0	0
						Unknown	0	0	0	0	0	0	0	0	0
	Director, Ast	2	NA	1	1	Male	0	0	0	0	0	0	0	0	0
						Female	1	0	1	0	0	0	0	0	0
						Non-binary	0	0	0	0	0	0	0	0	0
						Unknown	0	0	0	0	0	0	0	0	0
	Faculty Associate	2	NA	12	6	Male	4	2	2	0	0	0	0	0	0
						Female	8	4	3	1	0	0	0	0	0
						Non-binary	0	0	0	0	0	0	0	0	0
						Unknown	0	0	0	0	0	0	0	0	0
	IT Support Associate	3	NA	1	1	Male	1	0	1	0	0	0	0	0	0
						Female	0	0	0	0	0	0	0	0	0
						Non-binary	0	0	0	0	0	0	0	0	0
						Unknown	0	0	0	0	0	0	0	0	0
	Lead Academic Advisor	2	NA	1	0	Male	1	1	0	0	0	0	0	0	0
						Female	0	0	0	0	0	0	0	0	0
						Non-binary	0	0	0	0	0	0	0	0	0
						Unknown	0	0	0	0	0	0	0	0	0

Edwardsville

Department: Education, School of (Central) Manager Name: Loen Graceson-Martin

Incl/		EEO	Salary	Tot							Native		Pacific	Two or more	
Excl	Job Title	Code	Code	Employees			Total	White	Black	Asian	American	Hispanic	Islander	races	Unknown
	Manager	2	NA	1	0	Male	0	0	0	0	0	0	0	0	0
						Female	1	1	0	0	0	0	0	0	0
						Non-binary	0	0	0	0	0	0	0	0	0
						Unknown	0	0	0	0	0	0	0	0	0
	Nurse I Lic Prac	3	NA	1	1	Male	0	0	0	0	0	0	0	0	0
						Female	1	0	1	0	0	0	0	0	0
						Non-binary	0	0	0	0	0	0	0	0	0
						Unknown	0	0	0	0	0	0	0	0	0
	Office Manager	5	NA	1	0	Male	0	0	0	0	0	0	0	0	0
						Female	1	1	0	0	0	0	0	0	0
						Non-binary	0	0	0	0	0	0	0	0	0
						Unknown	0	0	0	0	0	0	0	0	0
	Office Support	5	NA	4	1	Male	0	0	0	0	0	0	0	0	0
	Specialist					Female	4	3	1	0	0	0	0	0	0
						Non-binary	0	0	0	0	0	0	0	0	0
						Unknown	0	0	0	0	0	0	0	0	0
	Program Assistant	2	NA	1	1	Male	0	0	0	0	0	0	0	0	0
						Female	1	0	1	0	0	0	0	0	0
						Non-binary	0	0	0	0	0	0	0	0	0
						Unknown	0	0	0	0	0	0	0	0	0
	Researcher	2	NA	1	1	Male	0	0	0	0	0	0	0	0	0
						Female	1	0	1	0	0	0	0	0	0
						Non-binary	0	0	0	0	0	0	0	0	0
						Unknown	0	0	0	0	0	0	0	0	0

Edwardsville

Department: Education, School of (Central) Manager Name: Loen Graceson-Martin

				Тс	otal									Two or	
Incl/		EEO	Salary								Native		Pacific	more	
Excl	Job Title	Code	Code	Employees	Minorities		Total	White	Black	Asian	American	Hispanic	Islander	races	Unknown
	Staff Assistant	2	NA	2	0	Male	0	0	0	0	0	0	0	0	0
						Female	2	2	0	0	0	0	0	0	0
						Non-binary	0	0	0	0	0	0	0	0	0
						Unknown	0	0	0	0	0	0	0	0	0
	Teacher Aide	3	NA	1	1	Male	1	0	0	0	0	0	0	1	0
						Female	0	0	0	0	0	0	0	0	0
						Non-binary	0	0	0	0	0	0	0	0	0
						Unknown	0	0	0	0	0	0	0	0	0
Totals	;			36	17	Male	8	4	3	0	0	0	0	1	0
					47.22	%	22.22	11.11	8.33	0.00	0.00	0.00	0.00	2.78	0.00
						Female	28	15	11	1	0	0	0	1	0
						%	77.78	41.67	30.56	2.78	0.00	0.00	0.00	2.78	0.00
						Non-binary	0	0	0	0	0	0	0	0	0
						%	0.00	0.00	0.00	0.00	0.00	0.00	0.00	0.00	0.00
						Unknown	0	0	0	0	0	0	0	0	0
						%	0.00	0.00	0.00	0.00	0.00	0.00	0.00	0.00	0.00

Edwardsville Department: English Lang and Lit Manager Name: Kristine Hildebrandt

				То	tal									Two or	
Incl/		EEO	Salary								Native		Pacific	more	
Excl	Job Title	Code	Code	Employees	Minorities		Total	White	Black	Asian	American	Hispanic	Islander	races	Unknown
	Office Manager	5	NA	1	0	Male	0	0	0	0	0	0	0	0	0
						Female	1	1	0	0	0	0	0	0	0
						Non-binary	0	0	0	0	0	0	0	0	0
						Unknown	0	0	0	0	0	0	0	0	0
Totals				1	0	Male	0	0	0	0	0	0	0	0	0
					0.00	%	0.00	0.00	0.00	0.00	0.00	0.00	0.00	0.00	0.00
						Female	1	1	0	0	0	0	0	0	0
						%	100.00	100.00	0.00	0.00	0.00	0.00	0.00	0.00	0.00
						Non-binary	0	0	0	0	0	0	0	0	0
						%	0.00	0.00	0.00	0.00	0.00	0.00	0.00	0.00	0.00
						Unknown	0	0	0	0	0	0	0	0	0
						%	0.00	0.00	0.00	0.00	0.00	0.00	0.00	0.00	0.00

Department: Engr, School of Manager Name: Cem Karacal (Admin)

Incl/		EEO	Salary	Τοι							Native		Pacific	Two or more	
Excl	Job Title	Code	Code	Employees			Total	White	Black	Asian	American	Hispanic	Islander	races	Unknown
	Academic Advisor I	2	NA	1	0	Male	1	1	0	0	0	0	0	0	0
						Female	0	0	0	0	0	0	0	0	0
						Non-binary	0	0	0	0	0	0	0	0	0
						Unknown	0	0	0	0	0	0	0	0	0
	Academic Advisor II	2	NA	2	0	Male	0	0	0	0	0	0	0	0	0
						Female	2	2	0	0	0	0	0	0	0

Non-binary	0	0	0	0	0	0	0	0	0
Unknown	0	0	0	0	0	0	0	0	0

Edwardsville

Department: Engr, School of Manager Name: Cem Karacal (Admin)

inci/ Exci	Job Title	EEO Code	Salary Code	Tot Employees			Total	White	Black	Asian	Native American	Hispanic	Pacific Islander	Two or more races	Unknown
	Aide, Administrative	5	NA	1	0	Male	0	0	0	0	0	0	0	0	0
						Female	1	1	0	0	0	0	0	0	0
						Non-binary	0	0	0	0	0	0	0	0	0
						Unknown	0	0	0	0	0	0	0	0	0
	Dean	1.1	NA	1	0	Male	1	1	0	0	0	0	0	0	0
						Female	0	0	0	0	0	0	0	0	0
						Non-binary	0	0	0	0	0	0	0	0	0
						Unknown	0	0	0	0	0	0	0	0	0
	Dean, Asc	1.2	NA	1	0	Male	1	1	0	0	0	0	0	0	0
						Female	0	0	0	0	0	0	0	0	0
						Non-binary	0	0	0	0	0	0	0	0	0
						Unknown	0	0	0	0	0	0	0	0	0
	Director	2	NA	1	0	Male	0	0	0	0	0	0	0	0	0
						Female	1	1	0	0	0	0	0	0	0
						Non-binary	0	0	0	0	0	0	0	0	0
						Unknown	0	0	0	0	0	0	0	0	0
	Office Administrator	5	NA	1	0	Male	0	0	0	0	0	0	0	0	0
						Female	1	1	0	0	0	0	0	0	0
						Non-binary	0	0	0	0	0	0	0	0	0
						Unknown	0	0	0	0	0	0	0	0	0
	Office Manager	5	NA	1	0	Male	0	0	0	0	0	0	0	0	0
						Female	1	1	0	0	0	0	0	0	0
						Non-binary	0	0	0	0	0	0	0	0	0
						Unknown	0	0	0	0	0	0	0	0	0

Edwardsville

Department: Engr, School of Manager Name: Cem Karacal (Admin)

Incl/		EEO	Salary	Tot							Native		Pacific	Two or more	
Excl	Job Title	Code	Code	Employees			Total	White	Black	Asian	American	Hispanic	Islander	races	Unknown
	Office Support	5	NA	1	1	Male	0	0	0	0	0	0	0	0	0
	Specialist					Female	1	0	0	0	0	0	1	0	0
						Non-binary	0	0	0	0	0	0	0	0	0
						Unknown	0	0	0	0	0	0	0	0	0
Totals	5			10	1	Male	3	3	0	0	0	0	0	0	0
					10.00	%	30.00	30.00	0.00	0.00	0.00	0.00	0.00	0.00	0.00
						Female	7	6	0	0	0	0	1	0	0
						%	70.00	60.00	0.00	0.00	0.00	0.00	10.00	0.00	0.00
						Non-binary	0	0	0	0	0	0	0	0	0
						%	0.00	0.00	0.00	0.00	0.00	0.00	0.00	0.00	0.00
						Unknown	0	0	0	0	0	0	0	0	0
						%	0.00	0.00	0.00	0.00	0.00	0.00	0.00	0.00	0.00

-

Department: Enrollment Mgmt Manager Name: Sallyann Boutelle

Incl/ Excl	Job Title	EEO Code	Salary Code	Tol Employees			Total	White	Black	Asian	Native American	Hispanic	Pacific Islander	Two or more races	Unknown
	Aide, Administrative	5	NA	1	0	Male	0	0	0	0	0	0	0	0	0
						Female	1	1	0	0	0	0	0	0	0
						Non-binary	0	0	0	0	0	0	0	0	0
						Unknown	0	0	0	0	0	0	0	0	0
	Bus/Admin Associate	2	NA	2	0	Male	2	2	0	0	0	0	0	0	0
						Female	0	0	0	0	0	0	0	0	0
						Non-binary	0	0	0	0	0	0	0	0	0
						Unknown	0	0	0	0	0	0	0	0	0

Edwardsville

Department: Enrollment Mgmt Manager Name: Sallyann Boutelle

Incl/ Excl	Job Title	EEO Code	Salary Code	To Employees			Total	White	Black	Asian	Native American	Hispanic	Pacific Islander	Two or more races	Unknown
	Coordinator, Program	2	NA	2	1	Male	0	0	0	0	0	0	0	0	0
						Female	2	1	1	0	0	0	0	0	0
						Non-binary	0	0	0	0	0	0	0	0	0
						Unknown	0	0	0	0	0	0	0	0	0
	IT Technical Asc	3	NA	1	0	Male	0	0	0	0	0	0	0	0	0
						Female	1	1	0	0	0	0	0	0	0
						Non-binary	0	0	0	0	0	0	0	0	0
						Unknown	0	0	0	0	0	0	0	0	0
	Program/Student	2	NA	2	2	Male	0	0	0	0	0	0	0	0	0
	Advisor					Female	2	0	2	0	0	0	0	0	0
						Non-binary	0	0	0	0	0	0	0	0	0
						Unknown	0	0	0	0	0	0	0	0	0
	Vice Chancellor, Asc	1.1	NA	1	0	Male	0	0	0	0	0	0	0	0	0
						Female	1	1	0	0	0	0	0	0	0
						Non-binary	0	0	0	0	0	0	0	0	0
						Unknown	0	0	0	0	0	0	0	0	0
Totals	5			9	3	Male	2	2	0	0	0	0	0	0	0
					33.33	%	22.22	22.22	0.00	0.00	0.00	0.00	0.00	0.00	0.00
						Female	7	4	3	0	0	0	0	0	0
						%	77.78	44.44	33.33	0.00	0.00	0.00	0.00	0.00	0.00
						Non-binary	0	0	0	0	0	0	0	0	0
						%	0.00	0.00	0.00	0.00	0.00	0.00	0.00	0.00	0.00
						Unknown	0	0	0	0	0	0	0	0	0
						%	0.00	0.00	0.00	0.00	0.00	0.00	0.00	0.00	0.00

Edwardsville

Department: Environmental Health & Safety Manager Name: Christopher Magdaleno

Incl/ Excl	Job Title	EEO Code	Salary Code	Tol Employees			Total	White	Black	Asian	Native American	Hispanic	Pacific Islander	Two or more races	Unknown
	Safe/Environ Comp	2	NA	1	1	Male	1	0	0	0	0	1	0	0	0
	Specialist					Female	0	0	0	0	0	0	0	0	0
						Non-binary	0	0	0	0	0	0	0	0	0
						Unknown	0	0	0	0	0	0	0	0	0
	Safety/Envir	2	NA	1	0	Male	1	1	0	0	0	0	0	0	0
	Compliance Assoc					Female	0	0	0	0	0	0	0	0	0
						Non-binary	0	0	0	0	0	0	0	0	0
						Unknown	0	0	0	0	0	0	0	0	0
Totals	;			2	1	Male	2	1	0	0	0	1	0	0	0
					50.00	%	100.00	50.00	0.00	0.00	0.00	50.00	0.00	0.00	0.00
						Female	0	0	0	0	0	0	0	0	0
						%	0.00	0.00	0.00	0.00	0.00	0.00	0.00	0.00	0.00
						Non-binary	0	0	0	0	0	0	0	0	0
						%	0.00	0.00	0.00	0.00	0.00	0.00	0.00	0.00	0.00
						Unknown	0	0	0	0	0	0	0	0	0
						%	0.00	0.00	0.00	0.00	0.00	0.00	0.00	0.00	0.00

Department: Envrmtl Res Trng Ctr Manager Name: Benjamin Goeke

inci/ Exci	Job Title	EEO Code	Salary Code	Tol Employees			Total	White	Black	Asian	Native American	Hispanic	Pacific Islander	Two or more races	Unknown
	Coordinator, Ast	2	NA	1	0	Male	1	1	0	0	0	0	0	0	0
						Female	0	0	0	0	0	0	0	0	0
					Ν	on-binary	0	0	0	0	0	0	0	0	0
					L	Jnknown	0	0	0	0	0	0	0	0	0

Edwardsville

Department: Envrmtl Res Trng Ctr Manager Name: Benjamin Goeke

Incl/		EEO	Salary	Tot							Native		Pacific	Two or more	
Excl	Job Title	Code	Code	Employees			Total	White	Black	Asian	American	Hispanic	Islander	races	Unknown
	Director	2	NA	2	0	Male	2	2	0	0	0	0	0	0	0
						Female	0	0	0	0	0	0	0	0	0
						Non-binary	0	0	0	0	0	0	0	0	0
						Unknown	0	0	0	0	0	0	0	0	0
	Director, Program	2	NA	2	1	Male	2	1	0	0	0	0	0	1	0
						Female	0	0	0	0	0	0	0	0	0
						Non-binary	0	0	0	0	0	0	0	0	0
						Unknown	0	0	0	0	0	0	0	0	0
	Office Manager	5	NA	1	0	Male	0	0	0	0	0	0	0	0	0
						Female	1	1	0	0	0	0	0	0	0
						Non-binary	0	0	0	0	0	0	0	0	0
						Unknown	0	0	0	0	0	0	0	0	0
	Specialist	2	NA	1	0	Male	1	1	0	0	0	0	0	0	0
						Female	0	0	0	0	0	0	0	0	0
						Non-binary	0	0	0	0	0	0	0	0	0
						Unknown	0	0	0	0	0	0	0	0	0
Totals	6			7	1	Male	6	5	0	0	0	0	0	1	0
					14.29	%	85.71	71.43	0.00	0.00	0.00	0.00	0.00	14.29	0.00
						Female	1	1	0	0	0	0	0	0	0
						%	14.29	14.29	0.00	0.00	0.00	0.00	0.00	0.00	0.00
						Non-binary	0	0	0	0	0	0	0	0	0
						%	0.00	0.00	0.00	0.00	0.00	0.00	0.00	0.00	0.00
						Unknown	0	0	0	0	0	0	0	0	0
						%	0.00	0.00	0.00	0.00	0.00	0.00	0.00	0.00	0.00

Edwardsville

Department: Envrmtl Sciences Manager Name: Nicholas Guehlstorf

Incl/		EEO	Salary	Tot							Native		Pacific	Two or more	
Excl	Job Title	Code	Code	Employees			Total	White	Black	Asian	American	Hispanic	Islander	races	Unknown
	Office Support	5	NA	1	0	Male	0	0	0	0	0	0	0	0	0
	Specialist					Female	1	1	0	0	0	0	0	0	0
						Non-binary	0	0	0	0	0	0	0	0	0
						Unknown	0	0	0	0	0	0	0	0	0
Totals	5			1	0	Male	0	0	0	0	0	0	0	0	0
					0.00	%	0.00	0.00	0.00	0.00	0.00	0.00	0.00	0.00	0.00
						Female	1	1	0	0	0	0	0	0	0
						%	100.00	100.00	0.00	0.00	0.00	0.00	0.00	0.00	0.00
						Non-binary	0	0	0	0	0	0	0	0	0
						%	0.00	0.00	0.00	0.00	0.00	0.00	0.00	0.00	0.00
						Unknown	0	0	0	0	0	0	0	0	0
						%	0.00	0.00	0.00	0.00	0.00	0.00	0.00	0.00	0.00

Department: Eq Opp, Access & Title IX Coor Manager Name: Mary Zabriskie

Incl/ Excl	Job Title	EEO Code	Salary Code	Tol Employees			Total	White	Black	Asian	Native American	Hispanic	Pacific Islander	Two or more races	Unknown
	Coordinator, Program	2	NA	1	0	Male	0	0	0	0	0	0	0	0	0
						Female	1	1	0	0	0	0	0	0	0
						Non-binary	0	0	0	0	0	0	0	0	0
						Unknown	0	0	0	0	0	0	0	0	0

Edwardsville

Department: Eq Opp, Access & Title IX Coor Manager Name: Mary Zabriskie

Incl/		EEO	Salary	Tot							Native		Pacific	Two or more	
Excl	Job Title	Code	Code	Employees			Total	White	Black	Asian	American	Hispanic	Islander	races	Unknown
	Director	2	NA	1	0	Male	0	0	0	0	0	0	0	0	0
						Female	1	1	0	0	0	0	0	0	0
						Non-binary	0	0	0	0	0	0	0	0	0
						Unknown	0	0	0	0	0	0	0	0	0
Totals	;			2	0	Male	0	0	0	0	0	0	0	0	0
					0.00	%	0.00	0.00	0.00	0.00	0.00	0.00	0.00	0.00	0.00
						Female	2	2	0	0	0	0	0	0	0
						%	100.00	100.00	0.00	0.00	0.00	0.00	0.00	0.00	0.00
						Non-binary	0	0	0	0	0	0	0	0	0
						%	0.00	0.00	0.00	0.00	0.00	0.00	0.00	0.00	0.00
						Unknown	0	0	0	0	0	0	0	0	0
						%	0.00	0.00	0.00	0.00	0.00	0.00	0.00	0.00	0.00

Department: Equity, Div. & Inclusion VC Manager Name: Jessica Harris

Incl/		EEO	Salary	То	let						Native		Pacific	Two or more	
Excl	Job Title	Code	Code	Employees	Minorities		Total	White	Black	Asian	American	Hispanic	Islander	races	Unknown
	Coordinator	2	NA	3	2	Male	1	0	1	0	0	0	0	0	0
						Female	2	1	1	0	0	0	0	0	0
						Non-binary	0	0	0	0	0	0	0	0	0
						Unknown	0	0	0	0	0	0	0	0	0
	Coordinator, Program	2	NA	1	0	Male	0	0	0	0	0	0	0	0	0
						Female	1	1	0	0	0	0	0	0	0
						Non-binary	0	0	0	0	0	0	0	0	0
						Unknown	0	0	0	0	0	0	0	0	0

Edwardsville

Department: Equity, Div. & Inclusion VC Manager Name: Jessica Harris

inci/ Exci	Job Title	EEO Code	Salary Code	Tol Employees			Total	White	Black	Asian	Native American	Hispanic	Pacific Islander	Two or more races	Unknown
	Office Administrator	5	NA	2	0	Male	0	0	0	0	0	0	0	0	0
						Female	2	2	0	0	0	0	0	0	0
						Non-binary	0	0	0	0	0	0	0	0	0
						Unknown	0	0	0	0	0	0	0	0	0
	Office Manager	5	NA	1	0	Male	1	1	0	0	0	0	0	0	0
						Female	0	0	0	0	0	0	0	0	0
						Non-binary	0	0	0	0	0	0	0	0	0
						Unknown	0	0	0	0	0	0	0	0	0
	Office Support Asc	5	NA	1	0	Male	0	0	0	0	0	0	0	0	0
						Female	1	1	0	0	0	0	0	0	0
						Non-binary	0	0	0	0	0	0	0	0	0
						Unknown	0	0	0	0	0	0	0	0	0
	Program/Student	2	NA	1	1	Male	0	0	0	0	0	0	0	0	0
	Advisor					Female	1	0	1	0	0	0	0	0	0
						Non-binary	0	0	0	0	0	0	0	0	0
						Unknown	0	0	0	0	0	0	0	0	0
	Vice Chancellor	1.1	NA	1	1	Male	0	0	0	0	0	0	0	0	0
						Female	1	0	1	0	0	0	0	0	0
						Non-binary	0	0	0	0	0	0	0	0	0
						Unknown	0	0	0	0	0	0	0	0	0
	Vice Chancellor, Asc	1.1	NA	1	1	Male	0	0	0	0	0	0	0	0	0
						Female	1	0	1	0	0	0	0	0	0
						Non-binary	0	0	0	0	0	0	0	0	0
						Unknown	0	0	0	0	0	0	0	0	0

Edwardsville Campus

Workforce Analysis

Edwardsville Department: Equity, Div. & Inclusion VC Manager Name: Jessica Harris

			То	tal									Two or	
Incl/	EEO	Salary								Native		Pacific	more	
Excl Job Title Vice Chancellor, Ast	Code 1.1	Code NA	Employees	Minorities	Male	Total 0	White 0	Black 0	Asian 0	American 0	Hispanic 0	Islander 0	races 0	Unknown 0
vice Chancellor, Asi	1.1	NA .	I	I	Female	1	0	0	0	0	1	0	0	0
					Non-binary	0	0	0	0	0	0	0	0	0
					Unknown	0	0	0	0	0	0	0	0	0
Totals			12	6	Male	2	1	1	0	0	0	0	0	0
				50.00	%	16.67	8.33	8.33	0.00	0.00	0.00	0.00	0.00	0.00
					Female	10	5	4	0	0	1	0	0	0
					%	83.33	41.67	33.33	0.00	0.00	8.33	0.00	0.00	0.00
					Non-binary	0	0	0	0	0	0	0	0	0
					%	0.00	0.00	0.00	0.00	0.00	0.00	0.00	0.00	0.00
					Unknown	0	0	0	0	0	0	0	0	0
					%	0.00	0.00	0.00	0.00	0.00	0.00	0.00	0.00	0.00

Two or

more

races

Unknown

Pacific

Islander

Department: Facilities Mgmt Manager Name: Craig Holan

Accounting Specialist

NA

Incl/		EEO	Salary	Τοι							Native		
Excl	Job Title	Code	Code	Employees			Total	White	Black	Asian	American	Hispanic	
	Accounting Officer	5	NA	1	0	Male	0	0	0	0	0	0	
						Female	1	1	0	0	0	0	
						Non-binary	0	0	0	0	0	0	
						Unknown	0	0	0	0	0	0	

Male

Female

Non-binary	0	0	0	0	0	0	0	0	0
Unknown	0	0	0	0	0	0	0	0	0

Edwardsville

Department: Facilities Mgmt Manager Name: Craig Holan

Incl/		EEO	Salary		Tot						Native		Pacific	Two or more	
Excl	Job Title	Code	Code	Employee	es		Total	White	Black	Asian	American	Hispanic	Islander	races	Unknown
	Architect, University	2	NA	2	0	Male	2	2	0	0	0	0	0	0	0
						Female	0	0	0	0	0	0	0	0	0
						Non-binary	0	0	0	0	0	0	0	0	0
						Unknown	0	0	0	0	0	0	0	0	0
	Bldg Service Worker	9	NA	39	5	Male	24	21	2	0	0	0	0	1	0
						Female	15	13	1	0	0	1	0	0	0
						Non-binary	0	0	0	0	0	0	0	0	0
						Unknown	0	0	0	0	0	0	0	0	0
	Bldg Svc Sub-Foreman	9	NA	8	2	Male	7	5	2	0	0	0	0	0	0
						Female	1	1	0	0	0	0	0	0	0
						Non-binary	0	0	0	0	0	0	0	0	0
						Unknown	0	0	0	0	0	0	0	0	0
	Bus/Admin Associate	2	NA	1	0	Male	0	0	0	0	0	0	0	0	0
						Female	1	1	0	0	0	0	0	0	0
						Non-binary	0	0	0	0	0	0	0	0	0
						Unknown	0	0	0	0	0	0	0	0	0
	Carpenter	6	NA	9	0	Male	9	9	0	0	0	0	0	0	0
						Female	0	0	0	0	0	0	0	0	0
						Non-binary	0	0	0	0	0	0	0	0	0
						Unknown	0	0	0	0	0	0	0	0	0
	Crafts, Trades Gen	6	NA	1	0	Male	1	1	0	0	0	0	0	0	0
	Foreman					Female	0	0	0	0	0	0	0	0	0
						Non-binary	0	0	0	0	0	0	0	0	0
						Unknown	0	0	0	0	0	0	0	0	0

Edwardsville

Department: Facilities Mgmt Manager Name: Craig Holan

Incl/ Excl	Job Title	EEO Code	Salary Code	Toi Employees			Total	White	Black	Asian	Native American	Hispanic	Pacific Islander	Two or more races	Unknown
	Customer Svc Rep	5	NA	1	0	Male	0	0	0	0	0	0	0	0	0
						Female	1	1	0	0	0	0	0	0	0
						Non-binary	0	0	0	0	0	0	0	0	0
						Unknown	0	0	0	0	0	0	0	0	0
	Director	2	NA	1	0	Male	1	1	0	0	0	0	0	0	0
						Female	0	0	0	0	0	0	0	0	0
						Non-binary	0	0	0	0	0	0	0	0	0
						Unknown	0	0	0	0	0	0	0	0	0
	Director, Asc	2	NA	1	0	Male	0	0	0	0	0	0	0	0	0
						Female	1	1	0	0	0	0	0	0	0
						Non-binary	0	0	0	0	0	0	0	0	0
						Unknown	0	0	0	0	0	0	0	0	0
	Electrician	6	NA	9	0	Male	9	9	0	0	0	0	0	0	0
						Female	0	0	0	0	0	0	0	0	0
						Non-binary	0	0	0	0	0	0	0	0	0
						Unknown	0	0	0	0	0	0	0	0	0
	Foreman Constr Lab	9	NA	1	0	Male	1	1	0	0	0	0	0	0	0
						Female	0	0	0	0	0	0	0	0	0
						Non-binary	0	0	0	0	0	0	0	0	0
						Unknown	0	0	0	0	0	0	0	0	0
	Foreman, Bldg Mech	9	NA	1	0	Male	1	1	0	0	0	0	0	0	0
						Female	0	0	0	0	0	0	0	0	0
						Non-binary	0	0	0	0	0	0	0	0	0
						Unknown	0	0	0	0	0	0	0	0	0

Edwardsville

Department: Facilities Mgmt Manager Name: Craig Holan

Incl/		EEO	Salary	Tot							Native		Pacific	Two or more	
Excl	Job Title	Code	Code	Employees			Total	White	Black	Asian	American	Hispanic	Islander	races	Unknown
	Foreman, Carpenter	6	NA	1	0	Male	1	1	0	0	0	0	0	0	0
						Female	0	0	0	0	0	0	0	0	0
						Non-binary	0	0	0	0	0	0	0	0	0
						Unknown	0	0	0	0	0	0	0	0	0
	Foreman, Electrician	6	NA	1	0	Male	1	1	0	0	0	0	0	0	0
						Female	0	0	0	0	0	0	0	0	0
						Non-binary	0	0	0	0	0	0	0	0	0
						Unknown	0	0	0	0	0	0	0	0	0
	Foreman, Painter	6	NA	1	0	Male	1	1	0	0	0	0	0	0	0
						Female	0	0	0	0	0	0	0	0	0
						Non-binary	0	0	0	0	0	0	0	0	0
						Unknown	0	0	0	0	0	0	0	0	0
	Foreman, Plumber	6	NA	1	0	Male	1	1	0	0	0	0	0	0	0
						Female	0	0	0	0	0	0	0	0	0
						Non-binary	0	0	0	0	0	0	0	0	0
						Unknown	0	0	0	0	0	0	0	0	0
	Grounds Worker	9	NA	9	0	Male	8	8	0	0	0	0	0	0	0
						Female	1	1	0	0	0	0	0	0	0
						Non-binary	0	0	0	0	0	0	0	0	0
						Unknown	0	0	0	0	0	0	0	0	0
	Horticulturist	2	NA	2	0	Male	2	2	0	0	0	0	0	0	0
						Female	0	0	0	0	0	0	0	0	0
						Non-binary	0	0	0	0	0	0	0	0	0
						Unknown	0	0	0	0	0	0	0	0	0
							-	-	-	-	-	-	-	-	-

-

Edwardsville

Department: Facilities Mgmt Manager Name: Craig Holan

Incl/		EEO	Salary	Tot							Native		Pacific	Two or more	
Excl	Job Title	Code	Code	Employees			Total	White	Black	Asian	American	Hispanic	Islander	races	Unknown
	IT Technical Asc	3	NA	1	0	Male	1	1	0	0	0	0	0	0	0
						Female	0	0	0	0	0	0	0	0	0
						Non-binary	0	0	0	0	0	0	0	0	0
						Unknown	0	0	0	0	0	0	0	0	0
	Laborer Construct	9	NA	1	0	Male	1	1	0	0	0	0	0	0	0
						Female	0	0	0	0	0	0	0	0	0
						Non-binary	0	0	0	0	0	0	0	0	0
						Unknown	0	0	0	0	0	0	0	0	0
	Locksmith	3	NA	1	0	Male	1	1	0	0	0	0	0	0	0
						Female	0	0	0	0	0	0	0	0	0
						Non-binary	0	0	0	0	0	0	0	0	0
						Unknown	0	0	0	0	0	0	0	0	0
	Mechanic, Building	9	NA	6	2	Male	6	4	2	0	0	0	0	0	0
						Female	0	0	0	0	0	0	0	0	0
						Non-binary	0	0	0	0	0	0	0	0	0
						Unknown	0	0	0	0	0	0	0	0	0
	Mgr, Transportation	5	NA	1	0	Male	0	0	0	0	0	0	0	0	0
						Female	1	1	0	0	0	0	0	0	0
						Non-binary	0	0	0	0	0	0	0	0	0
						Unknown	0	0	0	0	0	0	0	0	0
	Office Support	5	NA	1	0	Male	0	0	0	0	0	0	0	0	0
	Specialist					Female	1	1	0	0	0	0	0	0	0
						Non-binary	0	0	0	0	0	0	0	0	0
						Unknown	0	0	0	0	0	0	0	0	0

Edwardsville

Department: Facilities Mgmt Manager Name: Craig Holan

Incl/		EEO	Salary	Tot							Native		Pacific	Two or more	
Excl	Job Title	Code	Code	Employees			Total	White	Black	Asian	American	Hispanic	Islander	races	Unknown
	Oper I Swg Trtmt Plt	6	NA	1	0	Male	1	1	0	0	0	0	0	0	0
						Female	0	0	0	0	0	0	0	0	0
						Non-binary	0	0	0	0	0	0	0	0	0
						Unknown	0	0	0	0	0	0	0	0	0
	Painter	6	NA	3	0	Male	3	3	0	0	0	0	0	0	0
						Female	0	0	0	0	0	0	0	0	0
						Non-binary	0	0	0	0	0	0	0	0	0
						Unknown	0	0	0	0	0	0	0	0	0
	Pipefitter	6	NA	5	0	Male	5	5	0	0	0	0	0	0	0
						Female	0	0	0	0	0	0	0	0	0
						Non-binary	0	0	0	0	0	0	0	0	0
						Unknown	0	0	0	0	0	0	0	0	0
	Plumber	6	NA	5	0	Male	5	5	0	0	0	0	0	0	0
						Female	0	0	0	0	0	0	0	0	0
						Non-binary	0	0	0	0	0	0	0	0	0
						Unknown	0	0	0	0	0	0	0	0	0
	Steam and Power Plant	6	NA	16	0	Male	15	14	0	0	0	0	0	0	1
	III					Female	1	1	0	0	0	0	0	0	0
						Non-binary	0	0	0	0	0	0	0	0	0
						Unknown	0	0	0	0	0	0	0	0	0
	Steam and Power Plant	6	NA	2	0	Male	2	2	0	0	0	0	0	0	0
	IV					Female	0	0	0	0	0	0	0	0	0
						Non-binary	0	0	0	0	0	0	0	0	0
						Unknown	0	0	0	0	0	0	0	0	0

Edwardsville Department: Facilities Mgmt Manager Name: Craig Holan

Incl/		EEO	Salary	Tot							Native		Pacific	Two or more	
Excl	Job Title	Code	Code	Employees			Total	White	Black	Asian	American	Hispanic	Islander	races	Unknown
	Superin't., Asst Bldg	9	NA	1	1	Male	1	0	1	0	0	0	0	0	0
	Services					Female	0	0	0	0	0	0	0	0	0
						Non-binary	0	0	0	0	0	0	0	0	0
						Unknown	0	0	0	0	0	0	0	0	0
	Superintendent of	9	NA	1	0	Male	1	1	0	0	0	0	0	0	0
	Grounds					Female	0	0	0	0	0	0	0	0	0
						Non-binary	0	0	0	0	0	0	0	0	0
						Unknown	0	0	0	0	0	0	0	0	0
	Supt Building Svcs	9	NA	1	0	Male	1	1	0	0	0	0	0	0	0
						Female	0	0	0	0	0	0	0	0	0
						Non-binary	0	0	0	0	0	0	0	0	0
						Unknown	0	0	0	0	0	0	0	0	0
	Supt Of Operations	9	NA	1	1	Male	1	0	0	0	0	1	0	0	0
						Female	0	0	0	0	0	0	0	0	0
						Non-binary	0	0	0	0	0	0	0	0	0
						Unknown	0	0	0	0	0	0	0	0	0
	Supt. of Building	9	NA	1	0	Male	1	1	0	0	0	0	0	0	0
	Maintenance	Ū			U U	Female	0	0	0	0	0	0	0	0	0
						Non-binary	0	0	0	0	0	0	0	0	0
						Unknown	0	0	0	0	0	0	0	0	0
	Cumi Duilding Cni	0	NA	3	0	Male			0					1	
	Supv Building Srv	9	NA	3	2		3	1	1	0	0	0	0		0
						Female	0	0	0	0	0	0	0	0	0
						Non-binary	0	0	0	0	0	0	0	0	0
						Unknown	0	0	0	0	0	0	0	0	0

Edwardsville Department: Facilities Mgmt Manager Name: Craig Holan

				То	tal									Two or	
Incl/		EEO	Salary								Native		Pacific	more	
Excl	Job Title	Code	Code	Employees	Minorities		Total	White	Black	Asian	American	Hispanic	Islander	races	Unknown
	Tree Surgeon	9	NA	2	1	Male	2	1	0	0	0	0	0	1	0
						Female	0	0	0	0	0	0	0	0	0
						Non-binary	0	0	0	0	0	0	0	0	0
						Unknown	0	0	0	0	0	0	0	0	0
Totals	;			144	14	Male	119	106	8	0	0	1	0	3	1
					9.72	%	82.64	73.61	5.56	0.00	0.00	0.69	0.00	2.08	0.69
						Female	25	23	1	0	0	1	0	0	0
						%	17.36	15.97	0.69	0.00	0.00	0.69	0.00	0.00	0.00
						Non-binary	0	0	0	0	0	0	0	0	0
						%	0.00	0.00	0.00	0.00	0.00	0.00	0.00	0.00	0.00
						Unknown	0	0	0	0	0	0	0	0	0
						%	0.00	0.00	0.00	0.00	0.00	0.00	0.00	0.00	0.00

Department: Fam Hth/Com Hth Nurs Manager Name: Jerrica Ampadu

inci/ Exci	Job Title	EEO Code	Salary Code	Tot Employees			Total	White	Black	Asian	Native American	Hispanic	Pacific Islander	Two or more races	Unknown
	Academic Advisor II	2	NA	1	0	Male	0	0	0	0	0	0	0	0	0
						Female	1	1	0	0	0	0	0	0	0
						Non-binary	0	0	0	0	0	0	0	0	0
						Unknown	0	0	0	0	0	0	0	0	0
	Director	2	NA	2	1	Male	0	0	0	0	0	0	0	0	0
						Female	2	1	1	0	0	0	0	0	0

Non-binary	0	0	0	0	0	0	0	0	0
Unknown	0	0	0	0	0	0	0	0	0

Edwardsville

Department: Fam Hth/Com Hth Nurs Manager Name: Jerrica Ampadu

Incl/		EEO	Salary	Tot							Native		Pacific	Two or more	
Excl	Job Title	Code	Code	Employees			Total	White	Black	Asian	American	Hispanic	Islander	races	Unknown
	Instructor	2	NA	2	1	Male	0	0	0	0	0	0	0	0	0
						Female	2	1	1	0	0	0	0	0	0
						Non-binary	0	0	0	0	0	0	0	0	0
						Unknown	0	0	0	0	0	0	0	0	0
	Medical Assistant	3	NA	2	1	Male	0	0	0	0	0	0	0	0	0
						Female	2	1	1	0	0	0	0	0	0
						Non-binary	0	0	0	0	0	0	0	0	0
						Unknown	0	0	0	0	0	0	0	0	0
Totals	;			7	3	Male	0	0	0	0	0	0	0	0	0
					42.86	%	0.00	0.00	0.00	0.00	0.00	0.00	0.00	0.00	0.00
						Female	7	4	3	0	0	0	0	0	0
						%	100.00	57.14	42.86	0.00	0.00	0.00	0.00	0.00	0.00
						Non-binary	0	0	0	0	0	0	0	0	0
						%	0.00	0.00	0.00	0.00	0.00	0.00	0.00	0.00	0.00
						Unknown	0	0	0	0	0	0	0	0	0
						%	0.00	0.00	0.00	0.00	0.00	0.00	0.00	0.00	0.00

Department: Financial Affairs Manager Name: Richard Hampton

Incl/ Excl	Job Title	EEO Code	Salary Code	Tol Employees		Total	White	Black	Asian	Native American	Hispanic	Pacific Islander	Two or more races	Unknown
	Director	2	NA	1	0 Male	1	1	0	0	0	0	0	0	0
					Femal	0	0	0	0	0	0	0	0	0
					Non-bin	ry O	0	0	0	0	0	0	0	0
					Unknov	<i>n</i> 0	0	0	0	0	0	0	0	0

Edwardsville

Department: Financial Affairs Manager Name: Richard Hampton

Incl/		EEO	Salary	Tot							Native		Pacific	Two or more	
Excl	Job Title	Code	Code	Employees			Total	White	Black	Asian	American	Hispanic	Islander	races	Unknown
	Director, Ast	2	NA	1	0	Male	0	0	0	0	0	0	0	0	0
						Female	1	1	0	0	0	0	0	0	0
						Non-binary	0	0	0	0	0	0	0	0	0
						Unknown	0	0	0	0	0	0	0	0	0
	Fin Analyst Planner	2	NA	1	0	Male	1	1	0	0	0	0	0	0	0
	Supv					Female	0	0	0	0	0	0	0	0	0
						Non-binary	0	0	0	0	0	0	0	0	0
						Unknown	0	0	0	0	0	0	0	0	0
Totals	\$			3	0	Male	2	2	0	0	0	0	0	0	0
					0.00	%	66.67	66.67	0.00	0.00	0.00	0.00	0.00	0.00	0.00
						Female	1	1	0	0	0	0	0	0	0
						%	33.33	33.33	0.00	0.00	0.00	0.00	0.00	0.00	0.00
						Non-binary	0	0	0	0	0	0	0	0	0
						%	0.00	0.00	0.00	0.00	0.00	0.00	0.00	0.00	0.00
						Unknown	0	0	0	0	0	0	0	0	0
						%	0.00	0.00	0.00	0.00	0.00	0.00	0.00	0.00	0.00

Edwardsville Department: Foreign Lang and Lit Manager Name: Olga Bezhanova

				То	tal									Two or	
Incl/		EEO	Salary								Native		Pacific	more	
,		220	Salary										1 401110		
Excl	Job Title	Code	Code	Employees	Minorities		Total	White	Black	Asian	American	Hispanic	Islander	races	Unknown
	Office Manager	5	NA	1	0	Male	0	0	0	0	0	0	0	0	0
						Female	1	1	0	0	0	0	0	0	0
						Non-binary	0	0	0	0	0	0	0	0	0
						Unknown	0	0	0	0	0	0	0	0	0
Totals	;			1	0	Male	0	0	0	0	0	0	0	0	0
					0.00	%	0.00	0.00	0.00	0.00	0.00	0.00	0.00	0.00	0.00
						Female	1	1	0	0	0	0	0	0	0
						%	100.00	100.00	0.00	0.00	0.00	0.00	0.00	0.00	0.00
						Non-binary	0	0	0	0	0	0	0	0	0
						%	0.00	0.00	0.00	0.00	0.00	0.00	0.00	0.00	0.00
						Unknown	0	0	0	0	0	0	0	0	0
						%	0.00	0.00	0.00	0.00	0.00	0.00	0.00	0.00	0.00

Edwardsville Department: General Counsel Manager Name: Phyleccia Cole

				То	tal									Two or	
Incl/		EEO	Salary								Native		Pacific	more	
Excl	Job Title	Code	Code	Employees	Minorities		Total	White	Black	Asian	American	Hispanic	Islander	races	Unknown
	Office Administrator	5	NA	1	0	Male	0	0	0	0	0	0	0	0	0
						Female	1	1	0	0	0	0	0	0	0
						Non-binary	0	0	0	0	0	0	0	0	0
						Unknown	0	0	0	0	0	0	0	0	0
Totals	i			1	0	Male	0	0	0	0	0	0	0	0	0
					0.00	%	0.00	0.00	0.00	0.00	0.00	0.00	0.00	0.00	0.00
						Female	1	1	0	0	0	0	0	0	0
						%	100.00	100.00	0.00	0.00	0.00	0.00	0.00	0.00	0.00
						Non-binary	0	0	0	0	0	0	0	0	0
						%	0.00	0.00	0.00	0.00	0.00	0.00	0.00	0.00	0.00
						Unknown	0	0	0	0	0	0	0	0	0
						%	0.00	0.00	0.00	0.00	0.00	0.00	0.00	0.00	0.00

Edwardsville

Department: Geography Manager Name: Stacey Brown Amilian

Incl/		EEO	Salary	Tot							Native		Pacific	Two or more	
Excl	Job Title	Code	Code	Employees			Total	White	Black	Asian	American	Hispanic	Islander	races	Unknown
	Office Support	5	NA	1	0	Male	0	0	0	0	0	0	0	0	0
	Specialist					Female	1	1	0	0	0	0	0	0	0
						Non-binary	0	0	0	0	0	0	0	0	0
						Unknown	0	0	0	0	0	0	0	0	0
Totals	5			1	0	Male	0	0	0	0	0	0	0	0	0
					0.00	%	0.00	0.00	0.00	0.00	0.00	0.00	0.00	0.00	0.00
						Female	1	1	0	0	0	0	0	0	0
						%	100.00	100.00	0.00	0.00	0.00	0.00	0.00	0.00	0.00
						Non-binary	0	0	0	0	0	0	0	0	0
						%	0.00	0.00	0.00	0.00	0.00	0.00	0.00	0.00	0.00
						Unknown	0	0	0	0	0	0	0	0	0
						%	0.00	0.00	0.00	0.00	0.00	0.00	0.00	0.00	0.00

-

Department: GeoMARC Manager Name: Randall Pearson

Incl/ Excl	Job Title	EEO Code	Salary Code	Toi Employees			Total	White	Black	Asian	Native American	Hispanic	Pacific Islander	Two or more races	Unknown
	Director	2	NA	1	0	Male	1	1	0	0	0	0	0	0	0
						Female	0	0	0	0	0	0	0	0	0
						Non-binary	0	0	0	0	0	0	0	0	0
						Unknown	0	0	0	0	0	0	0	0	0
	Director, Ast Program	2	NA	1	0	Male	0	0	0	0	0	0	0	0	0
						Female	1	1	0	0	0	0	0	0	0
						Non-binary	0	0	0	0	0	0	0	0	0
						Unknown	0	0	0	0	0	0	0	0	0

Edwardsville Department: GeoMARC Manager Name: Randall Pearson

Incl/		EEO	Salary								Native		Pacific	more	
Excl	Job Title	Code	Code	Employees	Minorities		Total	White	Black	Asian	American	Hispanic	Islander	races	Unknown
	Fellow	2	NA	1	0	Male	0	0	0	0	0	0	0	0	0
						Female	1	1	0	0	0	0	0	0	0
						Non-binary	0	0	0	0	0	0	0	0	0
						Unknown	0	0	0	0	0	0	0	0	0
	Research Asc	2	NA	2	1	Male	2	1	0	0	0	1	0	0	0
						Female	0	0	0	0	0	0	0	0	0
						Non-binary	0	0	0	0	0	0	0	0	0
						Unknown	0	0	0	0	0	0	0	0	0
	Specialist	2	NA	2	0	Male	2	2	0	0	0	0	0	0	0
						Female	0	0	0	0	0	0	0	0	0
						Non-binary	0	0	0	0	0	0	0	0	0
						Unknown	0	0	0	0	0	0	0	0	0
Totals	;			7	1	Male	5	4	0	0	0	1	0	0	0
					14.29	%	71.43	57.14	0.00	0.00	0.00	14.29	0.00	0.00	0.00
						Female	2	2	0	0	0	0	0	0	0
						%	28.57	28.57	0.00	0.00	0.00	0.00	0.00	0.00	0.00
						Non-binary	0	0	0	0	0	0	0	0	0
						%	0.00	0.00	0.00	0.00	0.00	0.00	0.00	0.00	0.00
						Unknown	0	0	0	0	0	0	0	0	0
						%	0.00	0.00	0.00	0.00	0.00	0.00	0.00	0.00	0.00

Total

Two or

Edwardsville

Department: Grad & International Admission Manager Name: James Monahan

Incl/		EEO	Salary	Tot							Native		Pacific	Two or more	
Excl	Job Title	Code	Code	Employees			Total	White	Black	Asian	American	Hispanic	Islander	races	Unknown
	Bus/Admin Associate	2	NA	1	0	Male	0	0	0	0	0	0	0	0	0
						Female	1	1	0	0	0	0	0	0	0
						Non-binary	0	0	0	0	0	0	0	0	0
						Unknown	0	0	0	0	0	0	0	0	0
	Coordinator	2	NA	1	1	Male	1	0	0	0	0	1	0	0	0
						Female	0	0	0	0	0	0	0	0	0
						Non-binary	0	0	0	0	0	0	0	0	0
						Unknown	0	0	0	0	0	0	0	0	0
	Director	2	NA	2	1	Male	1	1	0	0	0	0	0	0	0
						Female	1	0	0	0	0	0	0	1	0
						Non-binary	0	0	0	0	0	0	0	0	0
						Unknown	0	0	0	0	0	0	0	0	0
	Officer, Adm/Rec	2	NA	5	0	Male	0	0	0	0	0	0	0	0	0
						Female	5	5	0	0	0	0	0	0	0
						Non-binary	0	0	0	0	0	0	0	0	0
						Unknown	0	0	0	0	0	0	0	0	0

-

Edwardsville

Department: Grad & International Admission Manager Name: James Monahan

Incl/ Excl	Job Title	EEO Code	Salary Code	To Employees			Total	White	Black	Asian	Native American			Two or more races	Unknown
	Program/Student Advisor	2	NA	3	0	Male	2	2	0	0	0	0	0	0	0
	Auvisor					Female	1	1	0	0	0	0	0	0	0
						Non-binary	0	0	0	0	0	0	0	0	0
						Unknown	0	0	0	0	0	0	0	0	0
Totals	S			12	2	Male	4	3	0	0	0	1	0	0	0
					16.67	%	33.33	25.00	0.00	0.00	0.00	8.33	0.00	0.00	0.00
						Female	8	7	0	0	0	0	0	1	0
						%	66.67	58.33	0.00	0.00	0.00	0.00	0.00	8.33	0.00
						Non-binary	0	0	0	0	0	0	0	0	0
						%	0.00	0.00	0.00	0.00	0.00	0.00	0.00	0.00	0.00
						Unknown	0	0	0	0	0	0	0	0	0
						%	0.00	0.00	0.00	0.00	0.00	0.00	0.00	0.00	0.00
	artment: Graduate ager Name: Jerry W													_	
Incl/		EEO	Salary	Το	tal						Native		Pacific	τ _{₩Ω} .er	
Excl	Job Title	Code	Code	Employees	Minorities		Total	White	Black	Asian	American	Hispanic	Islander	races	Unknown
	Director	2	NA	1	0	Male	0	0	0	0	0	0	0	0	0
						Female	1	1	0	0	0	0	0	0	0
						Non-binary	0	0	0	0	0	0	0	0	0
						Unknown	0	0	0	0	0	0	0	0	0
	Grants and Contracts	2	NA	6	0	Male	1	1	0	0	0	0	0	0	0
	Associate					Female	5	5	0	0	0	0	0	0	0
						Non-binary	0	0	0	0	0	0	0	0	0
						Unknown	0	0	0	0	0	0	0	0	0

Edwardsville Department: Graduate Stu and Rsch Manager Name: Jerry Weinberg

				То	tal									Two or	
Incl/		EEO	Salary								Native		Pacific	more	
Excl	Job Title	Code	Code	Employees	Minorities		Total	White	Black	Asian	American	Hispanic	Islander	races	Unknown
	Office Administrator	5	NA	1	0	Male	0	0	0	0	0	0	0	0	0
						Female	1	1	0	0	0	0	0	0	0
						Non-binary	0	0	0	0	0	0	0	0	0
						Unknown	0	0	0	0	0	0	0	0	0
	Office Support	5	NA	1	0	Male	0	0	0	0	0	0	0	0	0
	Specialist					Female	1	1	0	0	0	0	0	0	0
						Non-binary	0	0	0	0	0	0	0	0	0
						Unknown	0	0	0	0	0	0	0	0	0
	Provost, Asc	1.1	NA	1	0	Male	1	1	0	0	0	0	0	0	0
						Female	0	0	0	0	0	0	0	0	0
						Non-binary	0	0	0	0	0	0	0	0	0
						Unknown	0	0	0	0	0	0	0	0	0
Total	S			10	0	Male	2	2	0	0	0	0	0	0	0
					0.00	%	20.00	20.00	0.00	0.00	0.00	0.00	0.00	0.00	0.00
						Female	8	8	0	0	0	0	0	0	0
						%	80.00	80.00	0.00	0.00	0.00	0.00	0.00	0.00	0.00
						Non-binary	0	0	0	0	0	0	0	0	0
						%	0.00	0.00	0.00	0.00	0.00	0.00	0.00	0.00	0.00
						Unknown	0	0	0	0	0	0	0	0	0
						%	0.00	0.00	0.00	0.00	0.00	0.00	0.00	0.00	0.00

Edwardsville

Department: Health Services Manager Name: Penny Raburn

Incl/ Excl	Job Title	EEO Code	Salary Code	Tol Employees			Total	White	Black	Asian	Native American	Hispanic	Pacific Islander	Two or more races	Unknown
	Business Manager	2	NA	1	0	Male	0	0	0	0	0	0	0	0	0
						Female	1	1	0	0	0	0	0	0	0
						Non-binary	0	0	0	0	0	0	0	0	0
						Unknown	0	0	0	0	0	0	0	0	0
	Med Records Tech	3	NA	1	0	Male	0	0	0	0	0	0	0	0	0
						Female	1	1	0	0	0	0	0	0	0
						Non-binary	0	0	0	0	0	0	0	0	0
						Unknown	0	0	0	0	0	0	0	0	0
	Nurse Administrator	3	NA	1	0	Male	0	0	0	0	0	0	0	0	0
						Female	1	1	0	0	0	0	0	0	0
						Non-binary	0	0	0	0	0	0	0	0	0
						Unknown	0	0	0	0	0	0	0	0	0
	Office Support	5	NA	2	1	Male	0	0	0	0	0	0	0	0	0
	Specialist					Female	2	1	1	0	0	0	0	0	0
						Non-binary	0	0	0	0	0	0	0	0	0
						Unknown	0	0	0	0	0	0	0	0	0
	Phlebotomist	3	NA	1	0	Male	0	0	0	0	0	0	0	0	0
						Female	1	1	0	0	0	0	0	0	0
						Non-binary	0	0	0	0	0	0	0	0	0
						Unknown	0	0	0	0	0	0	0	0	0

Edwardsville

Department: Health Services Manager Name: Penny Raburn

				То	tal									Two or	
Incl/		EEO	Salary								Native		Pacific	more	
Excl	Job Title	Code	Code	Employees	Minorities		Total	White	Black	Asian	American	Hispanic	Islander	races	Unknown
	Staff Nurse II	2	NA	2	1	Male	0	0	0	0	0	0	0	0	0
						Female	2	1	0	0	0	0	0	1	0
						Non-binary	0	0	0	0	0	0	0	0	0
						Unknown	0	0	0	0	0	0	0	0	0
Totals	i			8	2	Male	0	0	0	0	0	0	0	0	0
					25.00	%	0.00	0.00	0.00	0.00	0.00	0.00	0.00	0.00	0.00
						Female	8	6	1	0	0	0	0	1	0
						%	100.00	75.00	12.50	0.00	0.00	0.00	0.00	12.50	0.00
						Non-binary	0	0	0	0	0	0	0	0	0
						%	0.00	0.00	0.00	0.00	0.00	0.00	0.00	0.00	0.00
						Unknown	0	0	0	0	0	0	0	0	0
						%	0.00	0.00	0.00	0.00	0.00	0.00	0.00	0.00	0.00

Edwardsville Department: History Manager Name: Allison Thomason

				То	tal									Two or	
Incl/		EEO	Salary								Native		Pacific	more	
Excl	Job Title	Code	Code	Employees	Minorities		Total	White	Black	Asian	American	Hispanic	Islander	races	Unknown
	Director	2	NA	1	1	Male	0	0	0	0	0	0	0	0	0
						Female	1	0	1	0	0	0	0	0	0
						Non-binary	0	0	0	0	0	0	0	0	0
						Unknown	0	0	0	0	0	0	0	0	0
Totals	5			1	1	Male	0	0	0	0	0	0	0	0	0
					100.00	%	0.00	0.00	0.00	0.00	0.00	0.00	0.00	0.00	0.00
						Female	1	0	1	0	0	0	0	0	0
						%	100.00	0.00	100.00	0.00	0.00	0.00	0.00	0.00	0.00
						Non-binary	0	0	0	0	0	0	0	0	0
						%	0.00	0.00	0.00	0.00	0.00	0.00	0.00	0.00	0.00
						Unknown	0	0	0	0	0	0	0	0	0
						%	0.00	0.00	0.00	0.00	0.00	0.00	0.00	0.00	0.00

Incl/		EEO	Salary	То	ital						Native		Pacific	Two or more	
Excl	Job Title	Code	Code	Employees	Minorities		Total	White	Black	Asian	American	Hispanic	Islander	races	Unknown
	Associate, Publicity-	2	NA	1	0	Male	0	0	0	0	0	0	0	0	0
	Promo					Female	1	1	0	0	0	0	0	0	0
						Non-binary	0	0	0	0	0	0	0	0	0
						Unknown	0	0	0	0	0	0	0	0	0
	Bldg Service Worker	9	NA	6	1	Male	2	2	0	0	0	0	0	0	0
						Female	4	3	0	0	0	1	0	0	0

Non-binary	0	0	0	0	0	0	0	0	0
Unknown	0	0	0	0	0	0	0	0	0

Edwardsville

inci/ Exci	Job Title	EEO Code	Salary Code	To Employees			Total	White	Black	Asian	Native American	Hispanic	Pacific Islander	Two or more races	Unknown
	Bus/Admin Associate	2	NA	1	0	Male	1	1	0	0	0	0	0	0	0
						Female	0	0	0	0	0	0	0	0	0
						Non-binary	0	0	0	0	0	0	0	0	0
						Unknown	0	0	0	0	0	0	0	0	0
	Carpenter	6	NA	2	0	Male	2	2	0	0	0	0	0	0	0
						Female	0	0	0	0	0	0	0	0	0
						Non-binary	0	0	0	0	0	0	0	0	0
						Unknown	0	0	0	0	0	0	0	0	0
	Customer Svc Rep	5	NA	3	1	Male	0	0	0	0	0	0	0	0	0
						Female	3	2	1	0	0	0	0	0	0
						Non-binary	0	0	0	0	0	0	0	0	0
						Unknown	0	0	0	0	0	0	0	0	0
	Director	2	NA	1	0	Male	0	0	0	0	0	0	0	0	0
						Female	1	1	0	0	0	0	0	0	0
						Non-binary	0	0	0	0	0	0	0	0	0
						Unknown	0	0	0	0	0	0	0	0	0
	Director, Asc	2	NA	1	0	Male	1	1	0	0	0	0	0	0	0
						Female	0	0	0	0	0	0	0	0	0
						Non-binary	0	0	0	0	0	0	0	0	0
						Unknown	0	0	0	0	0	0	0	0	0
	Director, Ast	2	NA	3	0	Male	1	1	0	0	0	0	0	0	0
						Female	2	2	0	0	0	0	0	0	0
						Non-binary	0	0	0	0	0	0	0	0	0
						Unknown	0	0	0	0	0	0	0	0	0

Edwardsville

inci/ Exci	Job Title	EEO Code	Salary Code	Tol Employees			Total	White	Black	Asian	Native American	Hispanic	Pacific Islander	Two or more races	Unknown
	Director, Hall	2	NA	5	3	Male	2	1	1	0	0	0	0	0	0
						Female	3	1	2	0	0	0	0	0	0
						Non-binary	0	0	0	0	0	0	0	0	0
						Unknown	0	0	0	0	0	0	0	0	0
	Electrician	6	NA	2	1	Male	2	1	0	0	0	0	0	1	0
						Female	0	0	0	0	0	0	0	0	0
						Non-binary	0	0	0	0	0	0	0	0	0
						Unknown	0	0	0	0	0	0	0	0	0
	Grounds Sub-Foreman	9	NA	1	0	Male	1	1	0	0	0	0	0	0	0
						Female	0	0	0	0	0	0	0	0	0
						Non-binary	0	0	0	0	0	0	0	0	0
						Unknown	0	0	0	0	0	0	0	0	0
	Grounds Worker	9	NA	3	1	Male	3	2	1	0	0	0	0	0	0
						Female	0	0	0	0	0	0	0	0	0
						Non-binary	0	0	0	0	0	0	0	0	0
						Unknown	0	0	0	0	0	0	0	0	0
	Housing Maintenance	2	NA	1	0	Male	0	0	0	0	0	0	0	0	0
	Supervisor					Female	1	1	0	0	0	0	0	0	0
						Non-binary	0	0	0	0	0	0	0	0	0
						Unknown	0	0	0	0	0	0	0	0	0
	Housing Officer	5	NA	2	0	Male	0	0	0	0	0	0	0	0	0
						Female	2	2	0	0	0	0	0	0	0
						Non-binary	0	0	0	0	0	0	0	0	0
						Unknown	0	0	0	0	0	0	0	0	0

Edwardsville

inci/ Exci	Job Title	EEO Code	Salary Code	Toi Employees			Total	White	Black	Asian	Native American	Hispanic	Pacific Islander	Two or more races	Unknown
	Housing Rep	5	NA	1	0	Male	0	0	0	0	0	0	0	0	0
						Female	1	1	0	0	0	0	0	0	0
						Non-binary	0	0	0	0	0	0	0	0	0
						Unknown	0	0	0	0	0	0	0	0	0
	Laborer Construct	9	NA	1	0	Male	1	1	0	0	0	0	0	0	0
						Female	0	0	0	0	0	0	0	0	0
						Non-binary	0	0	0	0	0	0	0	0	0
						Unknown	0	0	0	0	0	0	0	0	0
	Office Support	5	NA	2	0	Male	0	0	0	0	0	0	0	0	0
	Specialist					Female	2	2	0	0	0	0	0	0	0
						Non-binary	0	0	0	0	0	0	0	0	0
						Unknown	0	0	0	0	0	0	0	0	0
	Painter	6	NA	1	0	Male	1	1	0	0	0	0	0	0	0
						Female	0	0	0	0	0	0	0	0	0
						Non-binary	0	0	0	0	0	0	0	0	0
						Unknown	0	0	0	0	0	0	0	0	0
	Plumber	6	NA	2	0	Male	2	2	0	0	0	0	0	0	0
						Female	0	0	0	0	0	0	0	0	0
						Non-binary	0	0	0	0	0	0	0	0	0
						Unknown	0	0	0	0	0	0	0	0	0
	Sub-Foreman, Plumber	6	NA	1	0	Male	1	1	0	0	0	0	0	0	0
						Female	0	0	0	0	0	0	0	0	0
						Non-binary	0	0	0	0	0	0	0	0	0
						Unknown	0	0	0	0	0	0	0	0	0

Edwardsville

Department: Housing Manager Name: Mallory Sidarous

Incl/		EEO	Salary	Tot							Native		Pacific	Two or more	
Excl	Job Title	Code	Code	Employees			Total	White	Black	Asian	American	Hispanic	Islander	races	Unknown
	Supv Building Srv	9	NA	1	0	Male	1	1	0	0	0	0	0	0	0
						Female	0	0	0	0	0	0	0	0	0
					I	Von-binary	0	0	0	0	0	0	0	0	0
						Unknown	0	0	0	0	0	0	0	0	0
	Supv Departmntl Info	5	NA	1	0	Male	0	0	0	0	0	0	0	0	0
						Female	1	1	0	0	0	0	0	0	0
					I	Von-binary	0	0	0	0	0	0	0	0	0
						Unknown	0	0	0	0	0	0	0	0	0
Totals	;			42	7	Male	21	18	2	0	0	0	0	1	0
					16.67	%	50.00	42.86	4.76	0.00	0.00	0.00	0.00	2.38	0.00
						Female	21	17	3	0	0	1	0	0	0
						%	50.00	40.48	7.14	0.00	0.00	2.38	0.00	0.00	0.00
					I	Non-binary	0	0	0	0	0	0	0	0	0
						%	0.00	0.00	0.00	0.00	0.00	0.00	0.00	0.00	0.00
						Unknown	0	0	0	0	0	0	0	0	0
						%	0.00	0.00	0.00	0.00	0.00	0.00	0.00	0.00	0.00

Department: Human Resources Manager Name: Carl Chambers

Incl/		EEO	Salary	То	tal						Native		Pacific	Two or more	
Excl	Job Title	Code	Code	Employees	Minorities		Total	White	Black	Asian		Hispanic	Islander	races	Unknown
	Accounting Associate	2	NA	1	1	Male	0	0	0	0	0	0	0	0	0
						Female	1	0	1	0	0	0	0	0	0
						Non-binary	0	0	0	0	0	0	0	0	0
						Unknown	0	0	0	0	0	0	0	0	0

Edwardsville

Department: Human Resources Manager Name: Carl Chambers

Incl/		EEO	Salary	Tot							Native		Pacific	Two or more	
Excl	Job Title	Code	Code	Employees			Total	White	Black	Asian	American	Hispanic	Islander	races	Unknown
	Benefits Officer	5	NA	2	1	Male	0	0	0	0	0	0	0	0	0
						Female	2	1	1	0	0	0	0	0	0
						Non-binary	0	0	0	0	0	0	0	0	0
						Unknown	0	0	0	0	0	0	0	0	0
	Benefits	5	NA	1	0	Male	0	0	0	0	0	0	0	0	0
	Representative					Female	1	1	0	0	0	0	0	0	0
						Non-binary	0	0	0	0	0	0	0	0	0
						Unknown	0	0	0	0	0	0	0	0	0
	Director	2	NA	1	1	Male	1	0	1	0	0	0	0	0	0
						Female	0	0	0	0	0	0	0	0	0
						Non-binary	0	0	0	0	0	0	0	0	0
						Unknown	0	0	0	0	0	0	0	0	0
	Director, Ast	2	NA	1	0	Male	0	0	0	0	0	0	0	0	0
						Female	1	1	0	0	0	0	0	0	0
						Non-binary	0	0	0	0	0	0	0	0	0
						Unknown	0	0	0	0	0	0	0	0	0
	Human Resource Asc	2	NA	5	2	Male	1	0	1	0	0	0	0	0	0
						Female	4	3	1	0	0	0	0	0	0
						Non-binary	0	0	0	0	0	0	0	0	0
						Unknown	0	0	0	0	0	0	0	0	0
	Human Resource Ast	5	NA	2	1	Male	0	0	0	0	0	0	0	0	0
						Female	2	1	1	0	0	0	0	0	0
						Non-binary	0	0	0	0	0	0	0	0	0
						Unknown	0	0	0	0	0	0	0	0	0

Edwardsville Department: Human Resources Manager Name: Carl Chambers

Incl/ Excl	Job Title	EEO Code	Salary Code	Tol Employees			Total	White	Black	Asian	Native American	Hispanic	Pacific Islander	Two or more races	Unknown
	Human Resource Ofcr	5	NA	5	0	Male	1	1	0	0	0	0	0	0	0
						Female	4	4	0	0	0	0	0	0	0
						Non-binary	0	0	0	0	0	0	0	0	0
						Unknown	0	0	0	0	0	0	0	0	0
	Human Resource Rep	5	NA	2	1	Male	0	0	0	0	0	0	0	0	0
						Female	2	1	1	0	0	0	0	0	0
						Non-binary	0	0	0	0	0	0	0	0	0
						Unknown	0	0	0	0	0	0	0	0	0
	Image Proc Tech III	3	NA	1	0	Male	0	0	0	0	0	0	0	0	0
						Female	1	1	0	0	0	0	0	0	0
						Non-binary	0	0	0	0	0	0	0	0	0
						Unknown	0	0	0	0	0	0	0	0	0
	IT Support Associate	3	NA	1	0	Male	1	1	0	0	0	0	0	0	0
						Female	0	0	0	0	0	0	0	0	0
						Non-binary	0	0	0	0	0	0	0	0	0
						Unknown	0	0	0	0	0	0	0	0	0
	IT Technical Asc	3	NA	1	0	Male	1	1	0	0	0	0	0	0	0
						Female	0	0	0	0	0	0	0	0	0
						Non-binary	0	0	0	0	0	0	0	0	0
						Unknown	0	0	0	0	0	0	0	0	0

Edwardsville Department: Human Resources Manager Name: Carl Chambers

				То	tal									Two or	
Incl/		EEO	Salary								Native		Pacific	more	
Excl	Job Title	Code	Code	Employees	Minorities		Total	White	Black	Asian	American	Hispanic	Islander	races	Unknown
	Payroll Manager	5	NA	2	2	Male	1	0	1	0	0	0	0	0	0
						Female	1	0	1	0	0	0	0	0	0
						Non-binary	0	0	0	0	0	0	0	0	0
						Unknown	0	0	0	0	0	0	0	0	0
Totals	;			25	9	Male	6	3	3	0	0	0	0	0	0
					36.00	%	24.00	12.00	12.00	0.00	0.00	0.00	0.00	0.00	0.00
						Female	19	13	6	0	0	0	0	0	0
						%	76.00	52.00	24.00	0.00	0.00	0.00	0.00	0.00	0.00
						Non-binary	0	0	0	0	0	0	0	0	0
						%	0.00	0.00	0.00	0.00	0.00	0.00	0.00	0.00	0.00
						Unknown	0	0	0	0	0	0	0	0	0
						%	0.00	0.00	0.00	0.00	0.00	0.00	0.00	0.00	0.00

Department: Information Technology Srvcs Manager Name: Steve Huffstutler

Incl/		EEO	Salary	Τοι							Native		Pacific	Two or more	
Excl	Job Title	Code	Code	Employees			Total	White	Black	Asian	American	Hispanic	Islander	races	Unknown
	Accounting Officer	5	NA	1	0	Male	0	0	0	0	0	0	0	0	0
						Female	1	1	0	0	0	0	0	0	0
						Non-binary	0	0	0	0	0	0	0	0	0
						Unknown	0	0	0	0	0	0	0	0	0
	Analyst, Application	3	NA	1	0	Male	0	0	0	0	0	0	0	0	0
						Female	1	1	0	0	0	0	0	0	0

Non-binary	0	0	0	0	0	0	0	0	0
Unknown	0	0	0	0	0	0	0	0	0

Edwardsville

Department: Information Technology Srvcs Manager Name: Steve Huffstutler

inci/ Exci	Job Title	EEO Code	Salary Code	To Employees			Total	White	Black	Asian	Native American	Hispanic	Pacific Islander	Two or more races	Unknown
	Bus/Admin Associate	2	NA	1	0	Male	1	1	0	0	0	0	0	0	0
						Female	0	0	0	0	0	0	0	0	0
						Non-binary	0	0	0	0	0	0	0	0	0
						Unknown	0	0	0	0	0	0	0	0	0
	Business Manager	2	NA	1	0	Male	0	0	0	0	0	0	0	0	0
						Female	1	1	0	0	0	0	0	0	0
						Non-binary	0	0	0	0	0	0	0	0	0
						Unknown	0	0	0	0	0	0	0	0	0
	Comm Netwk Spec II	3	NA	1	1	Male	1	0	0	1	0	0	0	0	0
						Female	0	0	0	0	0	0	0	0	0
						Non-binary	0	0	0	0	0	0	0	0	0
						Unknown	0	0	0	0	0	0	0	0	0
	Director	2	NA	2	0	Male	2	2	0	0	0	0	0	0	0
						Female	0	0	0	0	0	0	0	0	0
						Non-binary	0	0	0	0	0	0	0	0	0
						Unknown	0	0	0	0	0	0	0	0	0
	IT Associate Director	2	NA	1	0	Male	1	1	0	0	0	0	0	0	0
						Female	0	0	0	0	0	0	0	0	0
						Non-binary	0	0	0	0	0	0	0	0	0
						Unknown	0	0	0	0	0	0	0	0	0
	IT Mgr/Admin. Coord.	3	NA	7	0	Male	4	4	0	0	0	0	0	0	0
						Female	3	3	0	0	0	0	0	0	0
						Non-binary	0	0	0	0	0	0	0	0	0
						Unknown	0	0	0	0	0	0	0	0	0

Edwardsville

Department: Information Technology Srvcs Manager Name: Steve Huffstutler

inci/ Exci	Job Title	EEO Code	Salary Code	Tot Employees			Total	White	Black	Asian	Native American	Hispanic	Pacific Islander	Two or more races	Unknown
	IT Support Associate	3	NA	11	1	Male	10	9	0	0	0	0	0	1	0
						Female	1	1	0	0	0	0	0	0	0
						Non-binary	0	0	0	0	0	0	0	0	0
						Unknown	0	0	0	0	0	0	0	0	0
	IT Technical Asc	3	NA	25	2	Male	16	15	1	0	0	0	0	0	0
						Female	9	8	0	0	0	0	0	1	0
						Non-binary	0	0	0	0	0	0	0	0	0
						Unknown	0	0	0	0	0	0	0	0	0
	IT Technology Director	2	NA	1	0	Male	1	1	0	0	0	0	0	0	0
						Female	0	0	0	0	0	0	0	0	0
						Non-binary	0	0	0	0	0	0	0	0	0
						Unknown	0	0	0	0	0	0	0	0	0
	Network Eng IV	3	NA	1	0	Male	1	1	0	0	0	0	0	0	0
						Female	0	0	0	0	0	0	0	0	0
						Non-binary	0	0	0	0	0	0	0	0	0
						Unknown	0	0	0	0	0	0	0	0	0
	Network Engineer III	3	NA	2	0	Male	2	2	0	0	0	0	0	0	0
						Female	0	0	0	0	0	0	0	0	0
						Non-binary	0	0	0	0	0	0	0	0	0
						Unknown	0	0	0	0	0	0	0	0	0
	Spec I Comm Svcs	3	NA	1	0	Male	0	0	0	0	0	0	0	0	0
						Female	1	1	0	0	0	0	0	0	0
						Non-binary	0	0	0	0	0	0	0	0	0
						Unknown	0	0	0	0	0	0	0	0	0

Edwardsville

Department: Information Technology Srvcs Manager Name: Steve Huffstutler

Incl/		EEO	Salary	Tot							Native		Pacific	Two or more	
Excl	Job Title	Code	Code	Employees			Total	White	Black	Asian		Hispanic		races	Unknown
	Specialist	2	NA	3	0	Male	1	1	0	0	0	0	0	0	0
						Female	2	2	0	0	0	0	0	0	0
						Non-binary	0	0	0	0	0	0	0	0	0
						Unknown	0	0	0	0	0	0	0	0	0
	Specialist I Web	3	NA	1	1	Male	0	0	0	0	0	0	0	0	0
						Female	1	0	1	0	0	0	0	0	0
						Non-binary	0	0	0	0	0	0	0	0	0
						Unknown	0	0	0	0	0	0	0	0	0
	Tech III Comm	3	NA	1	0	Male	1	1	0	0	0	0	0	0	0
						Female	0	0	0	0	0	0	0	0	0
						Non-binary	0	0	0	0	0	0	0	0	0
						Unknown	0	0	0	0	0	0	0	0	0
	Technician II,	3	NA	1	0	Male	1	1	0	0	0	0	0	0	0
	Communications					Female	0	0	0	0	0	0	0	0	0
						Non-binary	0	0	0	0	0	0	0	0	0
						Unknown	0	0	0	0	0	0	0	0	0
Totals	3			62	5	Male	42	39	1	1	0	0	0	1	0
					8.06	%	67.74	62.90	1.61	1.61	0.00	0.00	0.00	1.61	0.00
						Female	20	18	1	0	0	0	0	1	0
						%	32.26	29.03	1.61	0.00	0.00	0.00	0.00	1.61	0.00
						Non-binary	0	0	0	0	0	0	0	0	0
						%	0.00	0.00	0.00	0.00	0.00	0.00	0.00	0.00	0.00
						Unknown	0	0	0	0	0	0	0	0	0
						%	0.00	0.00	0.00	0.00	0.00	0.00	0.00	0.00	0.00

-

Edwardsville

Department: Inst Rsch and Studies Manager Name: Joan Lame

Incl/		EEO	Salary	Tot	l						Native		Pacific	Two or more	
Excl	Job Title	Code	Code	Employees			Total	White	Black	Asian	American	Hispanic		races	Unknown
	Director	2	NA	1	0	Male	0	0	0	0	0	0	0	0	0
						Female	1	1	0	0	0	0	0	0	0
						Non-binary	0	0	0	0	0	0	0	0	0
						Unknown	0	0	0	0	0	0	0	0	0
	Office Administrator	5	NA	1	0	Male	0	0	0	0	0	0	0	0	0
						Female	1	1	0	0	0	0	0	0	0
						Non-binary	0	0	0	0	0	0	0	0	0
						Unknown	0	0	0	0	0	0	0	0	0
	Researcher	2	NA	1	0	Male	0	0	0	0	0	0	0	0	0
						Female	1	1	0	0	0	0	0	0	0
						Non-binary	0	0	0	0	0	0	0	0	0
						Unknown	0	0	0	0	0	0	0	0	0
	Researcher, Senior	2	NA	2	0	Male	1	1	0	0	0	0	0	0	0
						Female	1	1	0	0	0	0	0	0	0
						Non-binary	0	0	0	0	0	0	0	0	0
						Unknown	0	0	0	0	0	0	0	0	0
Totals	;			5	0	Male	1	1	0	0	0	0	0	0	0
					0.00	%	20.00	20.00	0.00	0.00	0.00	0.00	0.00	0.00	0.00
						Female	4	4	0	0	0	0	0	0	0
						%	80.00	80.00	0.00	0.00	0.00	0.00	0.00	0.00	0.00
						Non-binary	0	0	0	0	0	0	0	0	0
						%	0.00	0.00	0.00	0.00	0.00	0.00	0.00	0.00	0.00
						Unknown	0	0	0	0	0	0	0	0	0
						%	0.00	0.00	0.00	0.00	0.00	0.00	0.00	0.00	0.00

-

Edwardsville

Department: Intercollegiate Athletics Manager Name: Andrew Gavin

Incl/		EEO	Salary	Tot							Native		Pacific	Two or more	
Excl	Job Title	Code	Code	Employees			Total	White	Black	Asian	American	Hispanic	Islander	races	Unknown
	Accounting Officer	5	NA	1	0	Male	0	0	0	0	0	0	0	0	0
						Female	1	1	0	0	0	0	0	0	0
						Non-binary	0	0	0	0	0	0	0	0	0
						Unknown	0	0	0	0	0	0	0	0	0
	Associate, Publicity-	2	NA	1	0	Male	1	1	0	0	0	0	0	0	0
	Promo					Female	0	0	0	0	0	0	0	0	0
						Non-binary	0	0	0	0	0	0	0	0	0
						Unknown	0	0	0	0	0	0	0	0	0
	Athletic Comm	2	NA	1	0	Male	1	1	0	0	0	0	0	0	0
	Associate					Female	0	0	0	0	0	0	0	0	0
						Non-binary	0	0	0	0	0	0	0	0	0
						Unknown	0	0	0	0	0	0	0	0	0
	Bus/Admin Associate	2	NA	1	0	Male	0	0	0	0	0	0	0	0	0
						Female	1	1	0	0	0	0	0	0	0
						Non-binary	0	0	0	0	0	0	0	0	0
						Unknown	0	0	0	0	0	0	0	0	0
	Coach	2	NA	12	1	Male	10	9	1	0	0	0	0	0	0
						Female	2	2	0	0	0	0	0	0	0
						Non-binary	0	0	0	0	0	0	0	0	0
						Unknown	0	0	0	0	0	0	0	0	0
	Coach, Ast	2	NA	19	3	Male	11	9	2	0	0	0	0	0	0
						Female	8	7	1	0	0	0	0	0	0
						Non-binary	0	0	0	0	0	0	0	0	0
						Unknown	0	0	0	0	0	0	0	0	0
						•••••••	•	•	•	÷	~	•	•	÷	•

_

Edwardsville

Department: Intercollegiate Athletics Manager Name: Andrew Gavin

Incl/		EEO	Salary	Тс	ol						Native		Pacific	Two or more	
Excl	Job Title	Code	Code	Employees			Total	White	Black	Asian	American	Hispanic	Islander	races	Unknown
	Coordinator	2	NA	1	0	Male	0	0	0	0	0	0	0	0	0
						Female	1	1	0	0	0	0	0	0	0
						Non-binary	0	0	0	0	0	0	0	0	0
						Unknown	0	0	0	0	0	0	0	0	0
	Director	2	NA	3	0	Male	2	2	0	0	0	0	0	0	0
						Female	1	1	0	0	0	0	0	0	0
						Non-binary	0	0	0	0	0	0	0	0	0
						Unknown	0	0	0	0	0	0	0	0	0
	Director Program	2	NA	1	0	Male	1	1	0	0	0	0	0	0	0
						Female	0	0	0	0	0	0	0	0	0
						Non-binary	0	0	0	0	0	0	0	0	0
						Unknown	0	0	0	0	0	0	0	0	0
	Director, Asc	2	NA	3	2	Male	2	1	0	0	0	1	0	0	0
						Female	1	0	1	0	0	0	0	0	0
						Non-binary	0	0	0	0	0	0	0	0	0
						Unknown	0	0	0	0	0	0	0	0	0
	Events Administrator	2	NA	2	0	Male	1	1	0	0	0	0	0	0	0
	Associate					Female	1	1	0	0	0	0	0	0	0
						Non-binary	0	0	0	0	0	0	0	0	0
						Unknown	0	0	0	0	0	0	0	0	0
	Program Assistant	2	NA	1	0	Male	1	1	0	0	0	0	0	0	0
	Ū					Female	0	0	0	0	0	0	0	0	0
						Non-binary	0	0	0	0	0	0	0	0	0
						Unknown	0	0	0	0	0	0	0	0	0
							-	-	-	-	-	-	-	-	-

Edwardsville Campus

Workforce Analysis

Edwardsville Department: Intercollegiate Athletics Manager Name: Andrew Gavin

				То	tal									Two or	
Incl/		EEO	Salary								Native		Pacific	more	
Excl	Job Title	Code	Code		Minorities		Total	White	Black	Asian	American	Hispanic	Islander	races	Unknown
	Trainer, Athletic	2	NA	5	2	Male	3	2	1	0	0	0	0	0	0
						Female	2	1	0	0	0	1	0	0	0
						Non-binary	0	0	0	0	0	0	0	0	0
						Unknown	0	0	0	0	0	0	0	0	0
Totals	5			51	8	Male	33	28	4	0	0	1	0	0	0
					15.69	%	64.71	54.90	7.84	0.00	0.00	1.96	0.00	0.00	0.00
						Female	18	15	2	0	0	1	0	0	0
						%	35.29	29.41	3.92	0.00	0.00	1.96	0.00	0.00	0.00
						Non-binary	0	0	0	0	0	0	0	0	0
						%	0.00	0.00	0.00	0.00	0.00	0.00	0.00	0.00	0.00
						Unknown	0	0	0	0	0	0	0	0	0
						%	0.00	0.00	0.00	0.00	0.00	0.00	0.00	0.00	0.00
	artment: Internatio ager Name: Chery														
				То	tal									Two or	
Incl/		EEO	Salary								Native		Pacific	more	
Excl	Job Title	Code	Code	Employees	Minorities		Total	White	Black	Asian	American	Hispanic	Islander	races	Unknown
	Assistant Director,	2	NA	1	0	Male	1	1	0	0	0	0	0	0	0
	Study Abro					Female	0	0	0	0	0	0	0	0	0

					Non-binary Unknown	0 0	0 0	0 0	0 0	0 0	0 0	0 0	0 0	0 0
Program/Student Advisor	2	NA	2	0	Male Female Non-binary Unknown	0 2 0 0	0 2 0 0	0 0 0	0 0 0 0	0 0 0 0	0 0 0 0	0 0 0	0 0 0 0	0 0 0 0

Edwardsville Department: International Affairs Manager Name: Cheryl Borowiak

				То	tal									Two or	
Incl/		EEO	Salary								Native		Pacific	more	
Excl	Job Title	Code	Code	Employees			Total	White	Black	Asian	American	-	Islander	races	Unknown
	Specialist, Lead	2	NA	2	0	Male	0	0	0	0	0	0	0	0	0
						Female	2	2	0	0	0	0	0	0	0
						Non-binary	0	0	0	0	0	0	0	0	0
						Unknown	0	0	0	0	0	0	0	0	0
Totals	;			5	0	Male	1	1	0	0	0	0	0	0	0
					0.00	%	20.00	20.00	0.00	0.00	0.00	0.00	0.00	0.00	0.00
						Female	4	4	0	0	0	0	0	0	0
						%	80.00	80.00	0.00	0.00	0.00	0.00	0.00	0.00	0.00
						Non-binary	0	0	0	0	0	0	0	0	0
						%	0.00	0.00	0.00	0.00	0.00	0.00	0.00	0.00	0.00
						Unknown	0	0	0	0	0	0	0	0	0
						%	0.00	0.00	0.00	0.00	0.00	0.00	0.00	0.00	0.00

Edwardsville

Department: IRIS Center Manager Name: Jessica DeSpain and Kristine Hildebrandt

Incl/		EEO	Salary	Tot							Native		Pacific	Two or more	
Excl	Job Title	Code	Code	Employees			Total	White	Black	Asian	American	Hispanic	Islander	races	Unknown
	Asst Professor,	2	NA	1	0	Male	0	0	0	0	0	0	0	0	0
	Research					Female	1	1	0	0	0	0	0	0	0
						Non-binary	0	0	0	0	0	0	0	0	0
						Unknown	0	0	0	0	0	0	0	0	0
Totals	5			1	0	Male	0	0	0	0	0	0	0	0	0
					0.00	%	0.00	0.00	0.00	0.00	0.00	0.00	0.00	0.00	0.00
						Female	1	1	0	0	0	0	0	0	0
						%	100.00	100.00	0.00	0.00	0.00	0.00	0.00	0.00	0.00
						Non-binary	0	0	0	0	0	0	0	0	0
						%	0.00	0.00	0.00	0.00	0.00	0.00	0.00	0.00	0.00
						Unknown	0	0	0	0	0	0	0	0	0
						%	0.00	0.00	0.00	0.00	0.00	0.00	0.00	0.00	0.00

Department: Kimmel Student Involvement Ctr Manager Name: Stephanie Weiskopf

Incl/ Excl	Job Title	EEO Code	Salary Code	To Employees			Total	White	Black	Asian	Native American	Hispanic	Pacific Islander	Two or more races	Unknown
	Coordinator, Program	2	NA	2	0	Male	1	1	0	0	0	0	0	0	0
						Female	1	1	0	0	0	0	0	0	0
						Non-binary	0	0	0	0	0	0	0	0	0
						Unknown	0	0	0	0	0	0	0	0	0
	Office Manager	5	NA	1	0	Male	0	0	0	0	0	0	0	0	0
						Female	1	1	0	0	0	0	0	0	0
						Non-binary	0	0	0	0	0	0	0	0	0
						Unknown	0	0	0	0	0	0	0	0	0

Edwardsville

Department: Kimmel Student Involvement Ctr Manager Name: Stephanie Weiskopf

Incl/		EEO	Salary	Tot							Native		Pacific	Two or more	
Excl	Job Title	Code	Code	Employees			Total	White	Black	Asian	American	Hispanic	Islander	races	Unknown
	Office Support	5	NA	2	1	Male	0	0	0	0	0	0	0	0	0
	Specialist					Female	2	1	0	1	0	0	0	0	0
						Non-binary	0	0	0	0	0	0	0	0	0
						Unknown	0	0	0	0	0	0	0	0	0
	Program Assistant	2	NA	1	0	Male	0	0	0	0	0	0	0	0	0
						Female	1	1	0	0	0	0	0	0	0
						Non-binary	0	0	0	0	0	0	0	0	0
						Unknown	0	0	0	0	0	0	0	0	0
Totals	6			6	1	Male	1	1	0	0	0	0	0	0	0
					16.67	%	16.67	16.67	0.00	0.00	0.00	0.00	0.00	0.00	0.00
						Female	5	4	0	1	0	0	0	0	0
						%	83.33	66.67	0.00	16.67	0.00	0.00	0.00	0.00	0.00
						Non-binary	0	0	0	0	0	0	0	0	0
						%	0.00	0.00	0.00	0.00	0.00	0.00	0.00	0.00	0.00
						Unknown	0	0	0	0	0	0	0	0	0
						%	0.00	0.00	0.00	0.00	0.00	0.00	0.00	0.00	0.00

Department: Learning Support Services Manager Name: Chad Verbais

Incl/		EEO	Salary	То	let						Native		Pacific	Two or more	
Excl	Job Title	Code	Code	Employees	Minorities		Total	White	Black	Asian	American	Hispanic	Islander	races	Unknown
	Bus/Admin Associate	2	NA	1	0	Male	0	0	0	0	0	0	0	0	0
						Female	1	1	0	0	0	0	0	0	0
						Non-binary	0	0	0	0	0	0	0	0	0
						Unknown	0	0	0	0	0	0	0	0	0

Edwardsville

Department: Learning Support Services Manager Name: Chad Verbais

Incl/		EEO	Salary	Tot							Native		Pacific	Two or more	
Excl	Job Title	Code	Code	Employees			Total	White	Black	Asian	American	Hispanic	Islander	races	Unknown
	Coordinator	2	NA	3	0	Male	1	1	0	0	0	0	0	0	0
						Female	2	2	0	0	0	0	0	0	0
						Non-binary	0	0	0	0	0	0	0	0	0
						Unknown	0	0	0	0	0	0	0	0	0
	Director, Ast	2	NA	1	0	Male	1	1	0	0	0	0	0	0	0
						Female	0	0	0	0	0	0	0	0	0
						Non-binary	0	0	0	0	0	0	0	0	0
						Unknown	0	0	0	0	0	0	0	0	0
	Lecturer (Lrn Spt Srvc)	2	NA	3	0	Male	2	2	0	0	0	0	0	0	0
						Female	1	1	0	0	0	0	0	0	0
						Non-binary	0	0	0	0	0	0	0	0	0
						Unknown	0	0	0	0	0	0	0	0	0
	Office Support	5	NA	1	1	Male	0	0	0	0	0	0	0	0	0
	Specialist					Female	1	0	1	0	0	0	0	0	0
						Non-binary	0	0	0	0	0	0	0	0	0
						Unknown	0	0	0	0	0	0	0	0	0
	Program Assistant	2	NA	1	1	Male	0	0	0	0	0	0	0	0	0
						Female	1	0	0	1	0	0	0	0	0
						Non-binary	0	0	0	0	0	0	0	0	0
						Unknown	0	0	0	0	0	0	0	0	0

-

Edwardsville Campus

Workforce Analysis

Edwardsville Department: Learning Support Services Manager Name: Chad Verbais

			То	tal									Two or	
Incl/	EEO	Salary								Native		Pacific	more	
Excl Job Title	Code	Code	Employees	Minorities		Total	White	Black	Asian	American	Hispanic	Islander	races	Unknown
Test Specialist	5	NA	1	0	Male	0	0	0	0	0	0	0	0	0
					Female	1	1	0	0	0	0	0	0	0
					Non-binary	0	0	0	0	0	0	0	0	0
					Unknown	0	0	0	0	0	0	0	0	0
Totals			11	2	Male	4	4	0	0	0	0	0	0	0
				18.18	%	36.36	36.36	0.00	0.00	0.00	0.00	0.00	0.00	0.00
					Female	7	5	1	1	0	0	0	0	0
					%	63.64	45.45	9.09	9.09	0.00	0.00	0.00	0.00	0.00
					Non-binary	0	0	0	0	0	0	0	0	0
					%	0.00	0.00	0.00	0.00	0.00	0.00	0.00	0.00	0.00
					Unknown	0	0	0	0	0	0	0	0	0
					%	0.00	0.00	0.00	0.00	0.00	0.00	0.00	0.00	0.00

Department: Lovejoy Library Manager Name: Eric Ruckh

Incl/		EEO	Salary	Tot							Native		Pacific	Two or more	
Excl	Job Title	Code	Code	Employees			Total	White	Black	Asian	American	Hispanic	Islander	races	Unknown
	Assoc Professor	2	NA	3	0	Male	1	1	0	0	0	0	0	0	0
						Female	2	2	0	0	0	0	0	0	0
						Non-binary	0	0	0	0	0	0	0	0	0
						Unknown	0	0	0	0	0	0	0	0	0
	Asst Professor	2	NA	6	2	Male	3	2	0	0	0	1	0	0	0
						Female	3	2	1	0	0	0	0	0	0

Non-binary	0	0	0	0	0	0	0	0	0
Unknown	0	0	0	0	0	0	0	0	0

Edwardsville

Department: Lovejoy Library Manager Name: Eric Ruckh

Incl/		EEO	Salary	Tot							Native		Pacific	Two or more	
Excl	Job Title	Code	Code	Employees			Total	White	Black	Asian	American	Hispanic	Islander	races	Unknown
	Bus/Admin Associate	2	NA	1	0	Male	0	0	0	0	0	0	0	0	0
						Female	1	1	0	0	0	0	0	0	0
						Non-binary	0	0	0	0	0	0	0	0	0
						Unknown	0	0	0	0	0	0	0	0	0
	Dean	1.1	NA	1	0	Male	1	1	0	0	0	0	0	0	0
						Female	0	0	0	0	0	0	0	0	0
						Non-binary	0	0	0	0	0	0	0	0	0
						Unknown	0	0	0	0	0	0	0	0	0
	Dean, Asc	1.2	NA	2	1	Male	0	0	0	0	0	0	0	0	0
						Female	2	1	1	0	0	0	0	0	0
						Non-binary	0	0	0	0	0	0	0	0	0
						Unknown	0	0	0	0	0	0	0	0	0
	Director	2	NA	2	0	Male	0	0	0	0	0	0	0	0	0
	2	-		-	·	Female	2	2	0	0	0	0	0	0	0
						Non-binary	0	0	0	0	0	0	0	0	0
						Unknown	0	0	0	0	0	0	0	0	0
	Library Ops Asc	3	NA	3	1	Male	1	1	-	0	0	0	0	0	0
	Library Ops Asc	3	INA	3	1	Female	•	·	0						
							2	1	0	0	0	0	0	1	0
						Non-binary	0	0	0	0	0	0	0	0	0
						Unknown	0	0	0	0	0	0	0	0	0
	Office Manager	5	NA	1	0	Male	0	0	0	0	0	0	0	0	0
						Female	1	1	0	0	0	0	0	0	0
						Non-binary	0	0	0	0	0	0	0	0	0
						Unknown	0	0	0	0	0	0	0	0	0

Edwardsville

Department: Lovejoy Library Manager Name: Eric Ruckh

Incl/ Excl	Job Title	EEO Code	Salary Code	To Employees			Total	White	Black	Asian	Native American	Hispanic	Pacific Islander	Two or more races	Unknown
	Office Support	5	NA	1	0	Male	0	0	0	0	0	0	0	0	0
	Specialist					Female	1	1	0	0	0	0	0	0	0
						Non-binary	0	0	0	0	0	0	0	0	0
						Unknown	0	0	0	0	0	0	0	0	0
	Professor	2	NA	1	0	Male	1	1	0	0	0	0	0	0	0
						Female	0	0	0	0	0	0	0	0	0
						Non-binary	0	0	0	0	0	0	0	0	0
						Unknown	0	0	0	0	0	0	0	0	0
	Senior Library Spec	3	NA	7	0	Male	2	2	0	0	0	0	0	0	0
						Female	5	5	0	0	0	0	0	0	0
						Non-binary	0	0	0	0	0	0	0	0	0
						Unknown	0	0	0	0	0	0	0	0	0
	Specialist, Instruc. Dev.	3	NA	1	0	Male	1	1	0	0	0	0	0	0	0
						Female	0	0	0	0	0	0	0	0	0
						Non-binary	0	0	0	0	0	0	0	0	0
						Unknown	0	0	0	0	0	0	0	0	0
Total	S			29	4	Male	10	9	0	0	0	1	0	0	0
					13.79	%	34.48	31.03	0.00	0.00	0.00	3.45	0.00	0.00	0.00
						Female	19	16	2	0	0	0	0	1	0
						%	65.52	55.17	- 6.90	0.00	0.00	0.00	0.00	3.45	0.00
							00.02	00.17	0.00	0.00	0.00	0.00	0.00	0.40	0.00
						Non-binary	0	0	0	0	0	0	0	0	0
						%	0.00	0.00	0.00	0.00	0.00	0.00	0.00	0.00	0.00
						Unknown	0	0	0	0	0	0	0	0	0
						%	0.00	0.00	0.00	0.00	0.00	0.00	0.00	0.00	0.00

Edwardsville

Department: Management and Mktg Manager Name: Edmund Herschberger

Incl/		EEO	Salary	Tot							Native		Pacific	Two or more	
Excl	Job Title	Code	Code	Employees			Total	White	Black	Asian	American	Hispanic	Islander	races	Unknown
	Office Support	5	NA	1	0	Male	0	0	0	0	0	0	0	0	0
	Specialist					Female	1	1	0	0	0	0	0	0	0
						Non-binary	0	0	0	0	0	0	0	0	0
						Unknown	0	0	0	0	0	0	0	0	0
Totals	5			1	0	Male	0	0	0	0	0	0	0	0	0
					0.00	%	0.00	0.00	0.00	0.00	0.00	0.00	0.00	0.00	0.00
						Female	1	1	0	0	0	0	0	0	0
						%	100.00	100.00	0.00	0.00	0.00	0.00	0.00	0.00	0.00
						Non-binary	0	0	0	0	0	0	0	0	0
						%	0.00	0.00	0.00	0.00	0.00	0.00	0.00	0.00	0.00
						Unknown	0	0	0	0	0	0	0	0	0
						%	0.00	0.00	0.00	0.00	0.00	0.00	0.00	0.00	0.00

Department: Mass Communications Manager Name: Musonda Kapatamoyo

inci/ Exci	Job Title	EEO Code	Salary Code	To Employees		Total	White	Black	Asian	Native American	Hispanic	Pacific Islander	Two or more races	Unknown
	Engineer Broadcast	3	NA	2	0 Male	1	1	0	0	0	0	0	0	0
					Female	1	1	0	0	0	0	0	0	0
					Non-binary	0	0	0	0	0	0	0	0	0
					Unknown	0	0	0	0	0	0	0	0	0

Edwardsville Department: Mass Communications Manager Name: Musonda Kapatamoyo

]	'otal									Two or	
Incl/		EEO	Salary								Native		Pacific	more	
Excl	Job Title	Code	Code	Employee	s Minorities		Total	White	Black	Asian	American	Hispanic	Islander	races	Unknown
	Office Administrator	5	NA	1	1	Male	0	0	0	0	0	0	0	0	0
						Female	1	0	0	1	0	0	0	0	0
						Non-binary	0	0	0	0	0	0	0	0	0
						Unknown	0	0	0	0	0	0	0	0	0
Totals	6			3	1	Male	1	1	0	0	0	0	0	0	0
					33.33	%	33.33	33.33	0.00	0.00	0.00	0.00	0.00	0.00	0.00
						Female	2	1	0	1	0	0	0	0	0
						%	66.67	33.33	0.00	33.33	0.00	0.00	0.00	0.00	0.00
						Non-binary	0	0	0	0	0	0	0	0	0
						%	0.00	0.00	0.00	0.00	0.00	0.00	0.00	0.00	0.00
						Unknown	0	0	0	0	0	0	0	0	0
						%	0.00	0.00	0.00	0.00	0.00	0.00	0.00	0.00	0.00

Edwardsville Campus

Workforce Analysis

Edwardsville Department: Mech and Mechatronics Eng Manager Name: Terry Yan

			То	tal									Two or	
Incl/	EEO	Salary								Native		Pacific	more	
Excl Job Title	Code	Code	Employees		Male	Total	White	Black	Asian	American		Islander	races	Unknown
Office Manager	5	NA	1	0	Female	0 1	0 1	0 0	0 0	0 0	0 0	0 0	0 0	0
						•	•							0
					Non-binary	0	0	0	0	0	0	0	0	0
					Unknown	0	0	0	0	0	0	0	0	0
Totals			1	0	Male	0	0	0	0	0	0	0	0	0
				0.00	%	0.00	0.00	0.00	0.00	0.00	0.00	0.00	0.00	0.00
					Female	1	1	0	0	0	0	0	0	0
					%	100.00	100.00	0.00	0.00	0.00	0.00	0.00	0.00	0.00
					Non-binary	0	0	0	0	0	0	0	0	0
					%	0.00	0.00	0.00	0.00	0.00	0.00	0.00	0.00	0.00
					Unknown	0	0	0	0	0	0	0	0	0
					%	0.00	0.00	0.00	0.00	0.00	0.00	0.00	0.00	0.00

Department: MUC Administration Manager Name: Kelly Jo Hendricks

Incl		EEO	Salary	Τοι							Native		Pacific	Two or more	
Exc	Job Title	Code	Code	Employees			Total	White	Black	Asian	American	Hispanic	Islander	races	Unknown
	Accountant II	2	NA	1	0	Male	1	1	0	0	0	0	0	0	0
						Female	0	0	0	0	0	0	0	0	0
						Non-binary	0	0	0	0	0	0	0	0	0
						Unknown	0	0	0	0	0	0	0	0	0
	Accounting Associate	2	NA	1	0	Male	0	0	0	0	0	0	0	0	0
						Female	1	1	0	0	0	0	0	0	0

Non-binary	0	0	0	0	0	0	0	0	0
Unknown	0	0	0	0	0	0	0	0	0

Edwardsville Department: MUC Administration Manager Name: Kelly Jo Hendricks

inci/ Exci	Job Title	EEO Code	Salary Code	Tot Employees			Total	White	Black	Asian	Native American	Hispanic	Pacific Islander	Two or more races	Unknown
	Accounting Officer	5	NA	2	1	Male	0	0	0	0	0	0	0	0	0
						Female	2	1	0	0	0	1	0	0	0
						Non-binary	0	0	0	0	0	0	0	0	0
						Unknown	0	0	0	0	0	0	0	0	0
	Associate, Publicity-	2	NA	1	0	Male	1	1	0	0	0	0	0	0	0
	Promo					Female	0	0	0	0	0	0	0	0	0
						Non-binary	0	0	0	0	0	0	0	0	0
						Unknown	0	0	0	0	0	0	0	0	0
	Ast to Dir of University	2	NA	1	0	Male	1	1	0	0	0	0	0	0	0
	Union					Female	0	0	0	0	0	0	0	0	0
						Non-binary	0	0	0	0	0	0	0	0	0
						Unknown	0	0	0	0	0	0	0	0	0
	Bldg Service Worker	9	NA	13	2	Male	8	6	1	0	0	1	0	0	0
						Female	5	5	0	0	0	0	0	0	0
						Non-binary	0	0	0	0	0	0	0	0	0
						Unknown	0	0	0	0	0	0	0	0	0
	Bldg Svc Sub-Foreman	9	NA	2	0	Male	1	1	0	0	0	0	0	0	0
						Female	1	1	0	0	0	0	0	0	0
						Non-binary	0	0	0	0	0	0	0	0	0
						Unknown	0	0	0	0	0	0	0	0	0
	Bldgs Superintendent	9	NA	1	0	Male	1	1	0	0	0	0	0	0	0
						Female	0	0	0	0	0	0	0	0	0
						Non-binary	0	0	0	0	0	0	0	0	0
						Unknown	0	0	0	0	0	0	0	0	0

Edwardsville

Department: MUC Administration Manager Name: Kelly Jo Hendricks

Incl/		EEO	Salary	Tot			Total		Black	Acien	Native	Uispenie	Pacific	Two or more	Unknown
Excl	Job Title Cashier II	Code 5	Code NA	Employees	0	Male	Total 0	White 0	Black 0	Asian 0	American 0	Hispanic 0	lslander 0	races 0	Unknown 0
		0		•	0	Female	1	1	0	0	0	0	0	0	0
						Non-binary	0	0	0	0	0	0	0	0	0
						Unknown			0			0	0	0	
	Discator	0	N14	4	0	Male	0	0		0	0				0
	Director	2	NA	1	0		0	0	0	0	0	0	0	0	0
						Female	1	1	0	0	0	0	0	0	0
						Non-binary	0	0	0	0	0	0	0	0	0
						Unknown	0	0	0	0	0	0	0	0	0
	Events Administrator	2	NA	1	0	Male	1	1	0	0	0	0	0	0	0
	Associate					Female	0	0	0	0	0	0	0	0	0
						Non-binary	0	0	0	0	0	0	0	0	0
						Unknown	0	0	0	0	0	0	0	0	0
	Events Coordinator	5	NA	1	0	Male	0	0	0	0	0	0	0	0	0
						Female	1	1	0	0	0	0	0	0	0
						Non-binary	0	0	0	0	0	0	0	0	0
						Unknown	0	0	0	0	0	0	0	0	0
	Office Manager	5	NA	1	0	Male	0	0	0	0	0	0	0	0	0
	ů.					Female	1	1	0	0	0	0	0	0	0
						Non-binary	0	0	0	0	0	0	0	0	0
						Unknown	0	0	0	0	0	0	0	0	0
	Steam and Power Plant	6	NA	1	0	Male	1	1	0	0	0	0	0	0	0
	Steam and Power Plant IV	č		•	Ŭ	Female									0
							0	0	0	0	0	0	0	0	0
						Non-binary	0	0	0	0	0	0	0	0	0
						Unknown	0	0	0	0	0	0	0	0	0

Edwardsville Department: MUC Administration Manager Name: Kelly Jo Hendricks

				То	tal									Two or	
Incl/		EEO	Salary								Native		Pacific	more	
Excl	Job Title	Code	Code	Employees	Minorities		Total	White	Black	Asian	American	Hispanic	Islander	races	Unknown
	Supv Building Srv	9	NA	1	0	Male	0	0	0	0	0	0	0	0	0
						Female	1	1	0	0	0	0	0	0	0
						Non-binary	0	0	0	0	0	0	0	0	0
						Unknown	0	0	0	0	0	0	0	0	0
Totals	5			29	3	Male	15	13	1	0	0	1	0	0	0
					10.34	%	51.72	44.83	3.45	0.00	0.00	3.45	0.00	0.00	0.00
						Female	14	13	0	0	0	1	0	0	0
						%	48.28	44.83	0.00	0.00	0.00	3.45	0.00	0.00	0.00
						Non-binary	0	0	0	0	0	0	0	0	0
						%	0.00	0.00	0.00	0.00	0.00	0.00	0.00	0.00	0.00
						Unknown	0	0	0	0	0	0	0	0	0
						%	0.00	0.00	0.00	0.00	0.00	0.00	0.00	0.00	0.00

Department: MUC Bookstore Manager Name: Anna Pavlik

Incl/		EEO	Salary	Tot							Native		Pacific	Two or more	
Excl	Job Title	Code	Code	Employees			Total	White	Black	Asian	American	Hispanic	Islander	races	Unknown
	Retail Associate	5	NA	2	0	Male	2	2	0	0	0	0	0	0	0
						Female	0	0	0	0	0	0	0	0	0
						Non-binary	0	0	0	0	0	0	0	0	0
						Unknown	0	0	0	0	0	0	0	0	0
	Retail Manager	2	NA	1	0	Male	0	0	0	0	0	0	0	0	0
						Female	1	1	0	0	0	0	0	0	0

_

Non-binary	0	0	0	0	0	0	0	0	0
Unknown	0	0	0	0	0	0	0	0	0

Edwardsville Department: MUC Bookstore Manager Name: Anna Pavlik

Incl/		EEO	Salary	Τοι							Native		Pacific	Two or more	
Excl	Job Title	Code	Code	Employees			Total	White	Black	Asian		Hispanic	Islander	races	Unknown
	Retail Supervisor	5	NA	1	1	Male	0	0	0	0	0	0	0	0	0
						Female	1	0	0	0	0	1	0	0	0
						Non-binary	0	0	0	0	0	0	0	0	0
						Unknown	0	0	0	0	0	0	0	0	0
	Storekeeper III	5	NA	1	0	Male	1	1	0	0	0	0	0	0	0
						Female	0	0	0	0	0	0	0	0	0
						Non-binary	0	0	0	0	0	0	0	0	0
						Unknown	0	0	0	0	0	0	0	0	0
Total	S			5	1	Male	3	3	0	0	0	0	0	0	0
					20.00	%	60.00	60.00	0.00	0.00	0.00	0.00	0.00	0.00	0.00
						Female	2	1	0	0	0	1	0	0	0
						%	40.00	20.00	0.00	0.00	0.00	20.00	0.00	0.00	0.00
						Non-binary	0	0	0	0	0	0	0	0	0
						%	0.00	0.00	0.00	0.00	0.00	0.00	0.00	0.00	0.00
						Unknown	0	0	0	0	0	0	0	0	0
						%	0.00	0.00	0.00	0.00	0.00	0.00	0.00	0.00	0.00

-

Department: MUC Food Service Manager Name: Dennis Wobbe

Incl/		EEO	Salary	То	tal						Native		Pacific	Two or more	
Excl	Job Title	Code	Code	Employees	Minorities		Total	White	Black	Asian	American	Hispanic	Islander	races	Unknown
	Accounting Officer	5	NA	1	0	Male	0	0	0	0	0	0	0	0	0
						Female	1	1	0	0	0	0	0	0	0
						Non-binary	0	0	0	0	0	0	0	0	0
						Unknown	0	0	0	0	0	0	0	0	0

Edwardsville Department: MUC Food Service Manager Name: Dennis Wobbe

Incl/		EEO	Salary	Tol							Native		Pacific	Two or more	
Excl	Job Title	Code	Code	Employees			Total	White	Black	Asian	American	Hispanic	Islander	races	Unknown
	Administrator I FS	2	NA	6	1	Male	4	3	1	0	0	0	0	0	0
						Female	2	2	0	0	0	0	0	0	0
						Non-binary	0	0	0	0	0	0	0	0	0
						Unknown	0	0	0	0	0	0	0	0	0
	Administrator III FS	2	NA	6	3	Male	3	1	2	0	0	0	0	0	0
						Female	3	2	0	1	0	0	0	0	0
						Non-binary	0	0	0	0	0	0	0	0	0
						Unknown	0	0	0	0	0	0	0	0	0
	Administrator IV FS	2	NA	1	0	Male	0	0	0	0	0	0	0	0	0
						Female	1	1	0	0	0	0	0	0	0
						Non-binary	0	0	0	0	0	0	0	0	0
						Unknown	0	0	0	0	0	0	0	0	0
	Aide, Administrative	5	NA	1	0	Male	0	0	0	0	0	0	0	0	0
						Female	1	1	0	0	0	0	0	0	0
						Non-binary	0	0	0	0	0	0	0	0	0
						Unknown	0	0	0	0	0	0	0	0	0
	Attendant Snack Bar	9	NA	8	2	Male	3	3	0	0	0	0	0	0	0
						Female	5	3	1	1	0	0	0	0	0
						Non-binary	0	0	0	0	0	0	0	0	0
						Unknown	0	0	0	0	0	0	0	0	0
	Cashier Food Srv	5	NA	5	0	Male	0	0	0	0	0	0	0	0	0
		-		-	-	Female	5	5	0	0	0	0	0	0	0
						Non-binary	0	0	0	0	0	0	0	0	0
						Unknown	0	0	0	0	0	0	0	0	0
						C.I.MIOWII	Ũ	5	5	Ū	0	5	5	5	5

Edwardsville Department: MUC Food Service Manager Name: Dennis Wobbe

Incl/		EEO	Salary	Tol							Native		Pacific	Two or more	
Excl	Job Title	Code	Code	Employees			Total	White	Black	Asian	American	Hispanic	Islander	races	Unknown
	Culinary Worker II	9	NA	10	0	Male	3	3	0	0	0	0	0	0	0
						Female	7	7	0	0	0	0	0	0	0
						Non-binary	0	0	0	0	0	0	0	0	0
						Unknown	0	0	0	0	0	0	0	0	0
	Culinary Worker IV	9	NA	4	1	Male	1	1	0	0	0	0	0	0	0
						Female	3	2	1	0	0	0	0	0	0
						Non-binary	0	0	0	0	0	0	0	0	0
						Unknown	0	0	0	0	0	0	0	0	0
	Culinary Worker V	9	NA	1	0	Male	0	0	0	0	0	0	0	0	0
						Female	1	1	0	0	0	0	0	0	0
						Non-binary	0	0	0	0	0	0	0	0	0
						Unknown	0	0	0	0	0	0	0	0	0
	Director	2	NA	1	0	Male	1	1	0	0	0	0	0	0	0
						Female	0	0	0	0	0	0	0	0	0
						Non-binary	0	0	0	0	0	0	0	0	0
						Unknown	0	0	0	0	0	0	0	0	0
	FS Sanitation Labor	9	NA	7	1	Male	4	4	0	0	0	0	0	0	0
						Female	3	2	0	1	0	0	0	0	0
						Non-binary	0	0	0	0	0	0	0	0	0
						Unknown	0	0	0	0	0	0	0	0	0
	Storekeeper III	5	NA	1	0	Male	0	0	0	0	0	0	0	0	0
	•					Female	1	1	0	0	0	0	0	0	0
						Non-binary	0	0	0	0	0	0	0	0	0
						Unknown	0	0	0	0	0	0	0	0	0
						e	•	•	•	÷	•	•	•	÷	•

Edwardsville Department: MUC Food Service Manager Name: Dennis Wobbe

				То	tal									Two or	
Incl/		EEO	Salary								Native		Pacific	more	
Excl	Job Title	Code	Code	Employees			Total	White	Black	Asian	American		Islander	races	Unknown
	Supv Catering	9	NA	1	0	Male	0	0	0	0	0	0	0	0	0
						Female	1	1	0	0	0	0	0	0	0
						Non-binary	0	0	0	0	0	0	0	0	0
						Unknown	0	0	0	0	0	0	0	0	0
	Supv Dish Room	9	NA	2	0	Male	1	1	0	0	0	0	0	0	0
						Female	1	1	0	0	0	0	0	0	0
						Non-binary	0	0	0	0	0	0	0	0	0
						Unknown	0	0	0	0	0	0	0	0	0
	Supv FS Area	9	NA	10	6	Male	3	2	0	0	0	1	0	0	0
						Female	7	2	1	1	0	2	0	1	0
						Non-binary	0	0	0	0	0	0	0	0	0
						Unknown	0	0	0	0	0	0	0	0	0
Totals	;			65	14	Male	23	19	3	0	0	1	0	0	0
					21.54	%	35.38	29.23	4.62	0.00	0.00	1.54	0.00	0.00	0.00
						Female	42	32	3	4	0	2	0	1	0
						%	64.62	49.23	4.62	6.15	0.00	3.08	0.00	1.54	0.00
						Non-binary	0	0	0	0	0	0	0	0	0
						%	0.00	0.00	0.00	0.00	0.00	0.00	0.00	0.00	0.00
						Unknown	0	0	0	0	0	0	0	0	0
						%	0.00	0.00	0.00	0.00	0.00	0.00	0.00	0.00	0.00

Тъ

Edwardsville

Department: Museum, The Univ Manager Name: Laura Fowler

Incl/ Excl	Job Title	EEO Code	Salary Code	Tol Employees			Total	White	Black	Asian	Native American	Hispanic	Pacific Islander	Two or more races	Unknown
	Preparator, Museum	2	NA	1	0	Male	0	0	0	0	0	0	0	0	0
	Exhibits					Female	1	1	0	0	0	0	0	0	0
						Non-binary	0	0	0	0	0	0	0	0	0
						Unknown	0	0	0	0	0	0	0	0	0
	Specialist	2	NA	1	0	Male	0	0	0	0	0	0	0	0	0
						Female	1	1	0	0	0	0	0	0	0
						Non-binary	0	0	0	0	0	0	0	0	0
						Unknown	0	0	0	0	0	0	0	0	0
Totals	; ;			2	0	Male	0	0	0	0	0	0	0	0	0
					0.00	%	0.00	0.00	0.00	0.00	0.00	0.00	0.00	0.00	0.00
						Female	2	2	0	0	0	0	0	0	0
						%	100.00	100.00	0.00	0.00	0.00	0.00	0.00	0.00	0.00
						Non-binary	0	0	0	0	0	0	0	0	0
						%	0.00	0.00	0.00	0.00	0.00	0.00	0.00	0.00	0.00
						Unknown	0	0	0	0	0	0	0	0	0
						%	0.00	0.00	0.00	0.00	0.00	0.00	0.00	0.00	0.00

Department: Music Manager Name: John Korak

Incl/		EEO	Salary	То	let						Native		Pacific	Two or more	
Excl	Job Title	Code	Code	Employees	Minorities		Total	White	Black	Asian	American	Hispanic	Islander	races	Unknown
	Instructor - Established	2	NA	2	0	Male	0	0	0	0	0	0	0	0	0
						Female	2	2	0	0	0	0	0	0	0
						Non-binary	0	0	0	0	0	0	0	0	0
						Unknown	0	0	0	0	0	0	0	0	0

Edwardsville

Department: Music Manager Name: John Korak

Incl/		EEO	Salary	Tot							Native		Pacific	Two or more	
Excl	Job Title	Code	Code	Employees			Total	White	Black	Asian	American	Hispanic	Islander	races	Unknown
	Musical Instrument	3	NA	2	1	Male	1	0	0	0	0	0	0	1	0
	Specialist					Female	1	1	0	0	0	0	0	0	0
						Non-binary	0	0	0	0	0	0	0	0	0
						Unknown	0	0	0	0	0	0	0	0	0
	Office Support	5	NA	2	0	Male	0	0	0	0	0	0	0	0	0
	Specialist					Female	2	2	0	0	0	0	0	0	0
						Non-binary	0	0	0	0	0	0	0	0	0
						Unknown	0	0	0	0	0	0	0	0	0
Totals	6			6	1	Male	1	0	0	0	0	0	0	1	0
					16.67	%	16.67	0.00	0.00	0.00	0.00	0.00	0.00	16.67	0.00
						Female	5	5	0	0	0	0	0	0	0
						%	83.33	83.33	0.00	0.00	0.00	0.00	0.00	0.00	0.00
						Non-binary	0	0	0	0	0	0	0	0	0
						%	0.00	0.00	0.00	0.00	0.00	0.00	0.00	0.00	0.00
						Unknown	0	0	0	0	0	0	0	0	0
						%	0.00	0.00	0.00	0.00	0.00	0.00	0.00	0.00	0.00

Department: Nat Corn Eth Rsch Ctr Manager Name: Yanong Zhang

Incl/ Excl	Job Title	EEO Code	Salary Code	Tol Employees		Tota	l White	e Black	Asian	Native American	Hispanic	Pacific Islander	Two or more races	Unknown
	Analyst, Ethanol PI Sci	2	NA	1	0 <i>M</i>	le 0	0	0	0	0	0	0	0	0
					Fe	nale 1	1	0	0	0	0	0	0	0
					Non-	binary 0	0	0	0	0	0	0	0	0
					Unk	nown 0	0	0	0	0	0	0	0	0

Edwardsville

Department: Nat Corn Eth Rsch Ctr Manager Name: Yanong Zhang

Incl/		EEO	Salary	Tot							Native		Pacific	Two or more	
Excl	Job Title	Code	Code	Employees			Total	White	Black	Asian	American	Hispanic	Islander	races	Unknown
	Asst Professor, Visiting	2	NA	2	1	Male	2	0	0	0	0	1	0	0	1
						Female	0	0	0	0	0	0	0	0	0
						Non-binary	0	0	0	0	0	0	0	0	0
						Unknown	0	0	0	0	0	0	0	0	0
	Business Manager	2	NA	1	0	Male	0	0	0	0	0	0	0	0	0
						Female	1	1	0	0	0	0	0	0	0
						Non-binary	0	0	0	0	0	0	0	0	0
						Unknown	0	0	0	0	0	0	0	0	0
	Director	2	NA	2	1	Male	1	1	0	0	0	0	0	0	0
						Female	1	0	0	1	0	0	0	0	0
						Non-binary	0	0	0	0	0	0	0	0	0
						Unknown	0	0	0	0	0	0	0	0	0
	Director, Asc	2	NA	1	1	Male	1	0	0	0	0	0	0	1	0
						Female	0	0	0	0	0	0	0	0	0
						Non-binary	0	0	0	0	0	0	0	0	0
						Unknown	0	0	0	0	0	0	0	0	0
	Engr, Ethanol Plant	2	NA	2	0	Male	2	2	0	0	0	0	0	0	0
	Research					Female	0	0	0	0	0	0	0	0	0
						Non-binary	0	0	0	0	0	0	0	0	0
						Unknown	0	0	0	0	0	0	0	0	0
	Ethanol Plant	6	NA	1	0	Male	0	0	0	0	0	0	0	0	0
	Operating Techni					Female	1	1	0	0	0	0	0	0	0
						Non-binary	0	0	0	0	0	0	0	0	0
						Unknown							0	0	
						UTIKNOWN	0	0	0	0	0	0	0	0	0

_

Edwardsville Department: Nat Corn Eth Rsch Ctr Manager Name: Yanong Zhang

Incl/		EEO	Salary								Native		Pacific	more	
Excl	Job Title	Code	Code	Employees	Minorities		Total	White	Black	Asian	American	Hispanic	Islander	races	Unknown
	Fellow	2	NA	1	0	Male	0	0	0	0	0	0	0	0	0
						Female	1	1	0	0	0	0	0	0	0
						Non-binary	0	0	0	0	0	0	0	0	0
						Unknown	0	0	0	0	0	0	0	0	0
Totals	i			11	3	Male	6	3	0	0	0	1	0	1	1
					27.27	%	54.55	27.27	0.00	0.00	0.00	9.09	0.00	9.09	9.09
						Female	5	4	0	1	0	0	0	0	0
						%	45.45	36.36	0.00	9.09	0.00	0.00	0.00	0.00	0.00
						Non-binary	0	0	0	0	0	0	0	0	0
						%	0.00	0.00	0.00	0.00	0.00	0.00	0.00	0.00	0.00
						Unknown	0	0	0	0	0	0	0	0	0
						%	0.00	0.00	0.00	0.00	0.00	0.00	0.00	0.00	0.00

Two or

Total

Edwardsville

Department: Nurse Anesthesiology Manager Name: Leah Baecht

inci/ Exci	Job Title	EEO Code	Salary Code	To Employees			Total	White	Black	Asian	Native American	Hispanic	Pacific Islander	Two or more races	Unknown
	Director	2	NA	1	0	Male	0	0	0	0	0	0	0	0	0
						Female	1	1	0	0	0	0	0	0	0
						Non-binary	0	0	0	0	0	0	0	0	0
						Unknown	0	0	0	0	0	0	0	0	0
Totals	5			1	0	Male	0	0	0	0	0	0	0	0	0
					0.00	%	0.00	0.00	0.00	0.00	0.00	0.00	0.00	0.00	0.00
						Female	1	1	0	0	0	0	0	0	0
						%	100.00	100.00	0.00	0.00	0.00	0.00	0.00	0.00	0.00
						Non-binary	0	0	0	0	0	0	0	0	0
						%	0.00	0.00	0.00	0.00	0.00	0.00	0.00	0.00	0.00
						Unknown	0	0	0	0	0	0	0	0	0
						%	0.00	0.00	0.00	0.00	0.00	0.00	0.00	0.00	0.00

Department: Nursing, School of (Admin) Manager Name: Judy Liesveld

Incl/		EEO	Salary	То	let						Native		Pacific	Two or more	
Excl	Job Title	Code	Code	Employees	Minorities		Total	White	Black	Asian	American	Hispanic	Islander	races	Unknown
	Academic Advisor I	2	NA	1	0	Male	1	1	0	0	0	0	0	0	0
						Female	0	0	0	0	0	0	0	0	0
						Non-binary	0	0	0	0	0	0	0	0	0
						Unknown	0	0	0	0	0	0	0	0	0
	Academic Advisor II	2	NA	3	0	Male	1	1	0	0	0	0	0	0	0
						Female	2	2	0	0	0	0	0	0	0
						Non-binary	0	0	0	0	0	0	0	0	0
						Unknown	0	0	0	0	0	0	0	0	0

Edwardsville

Department: Nursing, School of (Admin) Manager Name: Judy Liesveld

inci/ Exci	Job Title	EEO Code	Salary Code	Tot Employees			Total	White	Black	Asian	Native American	Hispanic	Pacific Islander	Two or more races	Unknown
	Bus/Admin Associate	2	NA	1	0	Male	0	0	0	0	0	0	0	0	0
						Female	1	1	0	0	0	0	0	0	0
						Non-binary	0	0	0	0	0	0	0	0	0
						Unknown	0	0	0	0	0	0	0	0	0
	Dean	1.1	NA	1	0	Male	0	0	0	0	0	0	0	0	0
						Female	1	1	0	0	0	0	0	0	0
						Non-binary	0	0	0	0	0	0	0	0	0
						Unknown	0	0	0	0	0	0	0	0	0
	Dean, Asc	1.2	NA	1	0	Male	0	0	0	0	0	0	0	0	0
						Female	1	1	0	0	0	0	0	0	0
						Non-binary	0	0	0	0	0	0	0	0	0
						Unknown	0	0	0	0	0	0	0	0	0
	Dean, Ast	1.2	NA	2	0	Male	0	0	0	0	0	0	0	0	0
						Female	2	2	0	0	0	0	0	0	0
						Non-binary	0	0	0	0	0	0	0	0	0
						Unknown	0	0	0	0	0	0	0	0	0
	Director	2	NA	1	1	Male	0	0	0	0	0	0	0	0	0
						Female	1	0	1	0	0	0	0	0	0
						Non-binary	0	0	0	0	0	0	0	0	0
						Unknown	0	0	0	0	0	0	0	0	0
	Instructor	2	NA	1	0	Male	0	0	0	0	0	0	0	0	0
						Female	1	1	0	0	0	0	0	0	0
						Non-binary	0	0	0	0	0	0	0	0	0
						Unknown	0	0	0	0	0	0	0	0	0

Edwardsville Campus

Workforce Analysis

Edwardsville Department: Nursing, School of (Admin) Manager Name: Judy Liesveld

Incl/		EEO	Salary								Native		Pacific	more	
Excl	Job Title	Code	Code	Employees	Minorities		Total	White	Black	Asian	American	Hispanic	Islander	races	Unknown
	IT Support Associate	3	NA	1	0	Male	1	1	0	0	0	0	0	0	0
						Female	0	0	0	0	0	0	0	0	0
						Non-binary	0	0	0	0	0	0	0	0	0
						Unknown	0	0	0	0	0	0	0	0	0
	Medical Social	2	NA	1	0	Male	1	1	0	0	0	0	0	0	0
	Consultant					Female	0	0	0	0	0	0	0	0	0
						Non-binary	0	0	0	0	0	0	0	0	0
						Unknown	0	0	0	0	0	0	0	0	0
	Office Support	5	NA	2	0	Male	0	0	0	0	0	0	0	0	0
	Specialist					Female	2	2	0	0	0	0	0	0	0
						Non-binary	0	0	0	0	0	0	0	0	0
						Unknown	0	0	0	0	0	0	0	0	0
	Program/Student	2	NA	2	1	Male	0	0	0	0	0	0	0	0	0
	Advisor					Female	2	1	1	0	0	0	0	0	0
						Non-binary	0	0	0	0	0	0	0	0	0
						Unknown	0	0	0	0	0	0	0	0	0

Two or

Total

Edwardsville Campus

Workforce Analysis

Edwardsville Department: Nursing, S Manager Name: Judy L														
			Το	tal									Two or	
Incl/	EEO	Salary								Native		Pacific	more	
Excl Job Title	Code	Code	Employees	Minorities		Total	White	Black	Asian	American	Hispanic	Islander	races	Unknown
Supv Departmntl Info	5	NA	1	0	Male	0	0	0	0	0	0	0	0	0
					Female	1	1	0	0	0	0	0	0	0
					Non-binary	0	0	0	0	0	0	0	0	0
					Unknown	0	0	0	0	0	0	0	0	0
Totals			18	2	Male	4	4	0	0	0	0	0	0	0
				11.11	%	22.22	22.22	0.00	0.00	0.00	0.00	0.00	0.00	0.00
					Female	14	12	2	0	0	0	0	0	0
					%	77.78	66.67	11.11	0.00	0.00	0.00	0.00	0.00	0.00
					Non-binary	0	0	0	0	0	0	0	0	0
					%	0.00	0.00	0.00	0.00	0.00	0.00	0.00	0.00	0.00
					Unknown	0	0	0	0	0	0	0	0	0
					%	0.00	0.00	0.00	0.00	0.00	0.00	0.00	0.00	0.00

Department: Online Services & Ed Outreach Manager Name: Mary Ettling

	,		0.1	Tot							NL-C		Design	Two or	
Inc		EEO	Salary								Native		Pacific	more	
Exc	I Job Title	Code	Code	Employees			Total	White	Black	Asian	American	Hispanic	Islander	races	Unknown
	Academic Advisor II	2	NA	1	1	Male	0	0	0	0	0	0	0	0	0
						Female	1	0	1	0	0	0	0	0	0
						Non-binary	0	0	0	0	0	0	0	0	0
						Unknown	0	0	0	0	0	0	0	0	0
	Budget Analyst	2	NA	1	0	Male	0	0	0	0	0	0	0	0	0
						Female	1	1	0	0	0	0	0	0	0

Non-binary	0	0	0	0	0	0	0	0	0
Unknown	0	0	0	0	0	0	0	0	0

Edwardsville

Department: Online Services & Ed Outreach Manager Name: Mary Ettling

inci/ Exci	Job Title	EEO Code	Salary Code	To Employees			Total	White	Black	Asian	Native American	Hispanic	Pacific Islander	Two or more races	Unknown
	Coordinator	2	NA	3	0	Male	0	0	0	0	0	0	0	0	0
						Female	3	3	0	0	0	0	0	0	0
						Non-binary	0	0	0	0	0	0	0	0	0
						Unknown	0	0	0	0	0	0	0	0	0
	Coordinator, Program	2	NA	2	0	Male	0	0	0	0	0	0	0	0	0
						Female	2	2	0	0	0	0	0	0	0
						Non-binary	0	0	0	0	0	0	0	0	0
						Unknown	0	0	0	0	0	0	0	0	0
	Director	2	NA	1	0	Male	0	0	0	0	0	0	0	0	0
						Female	1	1	0	0	0	0	0	0	0
						Non-binary	0	0	0	0	0	0	0	0	0
						Unknown	0	0	0	0	0	0	0	0	0
	Director Program	2	NA	2	0	Male	0	0	0	0	0	0	0	0	0
						Female	2	2	0	0	0	0	0	0	0
						Non-binary	0	0	0	0	0	0	0	0	0
						Unknown	0	0	0	0	0	0	0	0	0
	Director, Ast	2	NA	2	1	Male	0	0	0	0	0	0	0	0	0
						Female	2	1	1	0	0	0	0	0	0
						Non-binary	0	0	0	0	0	0	0	0	0
						Unknown	0	0	0	0	0	0	0	0	0
	Events Administrator	2	NA	1	0	Male	0	0	0	0	0	0	0	0	0
	Associate					Female	1	1	0	0	0	0	0	0	0
						Non-binary	0	0	0	0	0	0	0	0	0
						Unknown	0	0	0	0	0	0	0	0	0

Edwardsville

Department: Online Services & Ed Outreach Manager Name: Mary Ettling

Incl/		EEO	Salary	Tot							Native		Pacific	Two or more	
Excl	Job Title	Code	Code	Employees			Total	White	Black	Asian	American	Hispanic	Islander	races	Unknown
	Office Manager	5	NA	1	0	Male	1	1	0	0	0	0	0	0	0
						Female	0	0	0	0	0	0	0	0	0
						Non-binary	0	0	0	0	0	0	0	0	0
						Unknown	0	0	0	0	0	0	0	0	0
	Program/Student	2	NA	1	0	Male	0	0	0	0	0	0	0	0	0
	Advisor					Female	1	1	0	0	0	0	0	0	0
						Non-binary	0	0	0	0	0	0	0	0	0
						Unknown	0	0	0	0	0	0	0	0	0
Tota	S			15	2	Male	1	1	0	0	0	0	0	0	0
					13.33	%	6.67	6.67	0.00	0.00	0.00	0.00	0.00	0.00	0.00
						Female	14	12	2	0	0	0	0	0	0
						%	93.33	80.00	13.33	0.00	0.00	0.00	0.00	0.00	0.00
						Non-binary	0	0	0	0	0	0	0	0	0
						%	0.00	0.00	0.00	0.00	0.00	0.00	0.00	0.00	0.00
						Unknown	0	0	0	0	0	0	0	0	0
						%	0.00	0.00	0.00	0.00	0.00	0.00	0.00	0.00	0.00

Department: Parking Services Manager Name: Anthony Langendorf

Incl/		EEO	Salary	То	tal						Native		Pacific	Two or more	
Excl	Job Title	Code	Code	Employees	Minorities		Total	White	Black	Asian	American	Hispanic	Islander	races	Unknown
	Accounting Assistant	5	NA	1	1	Male	0	0	0	0	0	0	0	0	0
						Female	1	0	1	0	0	0	0	0	0
						Non-binary	0	0	0	0	0	0	0	0	0
						Unknown	0	0	0	0	0	0	0	0	0

Edwardsville

Department: Parking Services Manager Name: Anthony Langendorf

				То	tal									Two or	
Incl/		EEO	Salary								Native		Pacific	more	
Excl	Job Title	Code	Code	Employees	Minorities		Total	White	Black	Asian	American	Hispanic	Islander	races	Unknown
	Agent I Parking Svcs	9	NA	1	0	Male	0	0	0	0	0	0	0	0	0
						Female	1	1	0	0	0	0	0	0	0
						Non-binary	0	0	0	0	0	0	0	0	0
						Unknown	0	0	0	0	0	0	0	0	0
	Agent II Parking Svc	9	NA	4	0	Male	4	4	0	0	0	0	0	0	0
						Female	0	0	0	0	0	0	0	0	0
						Non-binary	0	0	0	0	0	0	0	0	0
						Unknown	0	0	0	0	0	0	0	0	0
	Coordinator of Parking	2	NA	1	0	Male	1	1	0	0	0	0	0	0	0
	and Tra					Female	0	0	0	0	0	0	0	0	0
						Non-binary	0	0	0	0	0	0	0	0	0
						Unknown	0	0	0	0	0	0	0	0	0
	Customer Svc Rep	5	NA	2	0	Male	0	0	0	0	0	0	0	0	0
						Female	2	2	0	0	0	0	0	0	0
						Non-binary	0	0	0	0	0	0	0	0	0
						Unknown	0	0	0	0	0	0	0	0	0
	Customer Svc	5	NA	1	0	Male	0	0	0	0	0	0	0	0	0
	Specialist					Female	1	1	0	0	0	0	0	0	0
						Non-binary	0	0	0	0	0	0	0	0	0
						Unknown	0	0	0	0	0	0	0	0	0

Edwardsville

Department: Parking Services Manager Name: Anthony Langendorf

Incl/		EEO	Salary	Tot							Native		Pacific	Two or more	
Excl	Job Title	Code	Code	Employees			Total	White	Black	Asian	American	Hispanic	Islander	races	Unknown
	Director	2	NA	1	0	Male	1	1	0	0	0	0	0	0	0
						Female	0	0	0	0	0	0	0	0	0
						Non-binary	0	0	0	0	0	0	0	0	0
						Unknown	0	0	0	0	0	0	0	0	0
Totals	;			11	1	Male	6	6	0	0	0	0	0	0	0
					9.09	%	54.55	54.55	0.00	0.00	0.00	0.00	0.00	0.00	0.00
						Female	5	4	1	0	0	0	0	0	0
						%	45.45	36.36	9.09	0.00	0.00	0.00	0.00	0.00	0.00
						Non-binary	0	0	0	0	0	0	0	0	0
						%	0.00	0.00	0.00	0.00	0.00	0.00	0.00	0.00	0.00
						Unknown	0	0	0	0	0	0	0	0	0
						%	0.00	0.00	0.00	0.00	0.00	0.00	0.00	0.00	0.00

Department: Pharmacy, School of Manager Name: Michael Crider

Incl/		EEO	Salary	То	let						Native		Pacific	Two or more	
Excl	Job Title	Code	Code	Employees	Minorities		Total	White	Black	Asian	American	Hispanic	Islander	races	Unknown
	Bus/Admin Associate	2	NA	2	0	Male	0	0	0	0	0	0	0	0	0
						Female	2	2	0	0	0	0	0	0	0
						Non-binary	0	0	0	0	0	0	0	0	0
						Unknown	0	0	0	0	0	0	0	0	0
	Coordinator	2	NA	1	0	Male	0	0	0	0	0	0	0	0	0
						Female	1	1	0	0	0	0	0	0	0
						Non-binary	0	0	0	0	0	0	0	0	0
						Unknown	0	0	0	0	0	0	0	0	0

Edwardsville

Department: Pharmacy, School of Manager Name: Michael Crider

Incl/		EEO	Salary	Tot							Native		Pacific	Two or more	
Excl	Job Title	Code	Code	Employees			Total	White	Black	Asian	American	Hispanic	Islander	races	Unknown
	Coordinator, Program	2	NA	1	0	Male	0	0	0	0	0	0	0	0	0
						Female	1	1	0	0	0	0	0	0	0
						Non-binary	0	0	0	0	0	0	0	0	0
						Unknown	0	0	0	0	0	0	0	0	0
	Dean	1.1	NA	1	0	Male	1	1	0	0	0	0	0	0	0
						Female	0	0	0	0	0	0	0	0	0
						Non-binary	0	0	0	0	0	0	0	0	0
						Unknown	0	0	0	0	0	0	0	0	0
	Dean, Asc	1.2	NA	1	0	Male	0	0	0	0	0	0	0	0	0
						Female	1	1	0	0	0	0	0	0	0
						Non-binary	0	0	0	0	0	0	0	0	0
						Unknown	0	0	0	0	0	0	0	0	0
	Dean, Ast	1.2	NA	1	1	Male	0	0	0	0	0	0	0	0	0
						Female	1	0	0	1	0	0	0	0	0
						Non-binary	0	0	0	0	0	0	0	0	0
						Unknown	0	0	0	0	0	0	0	0	0
	Director	2	NA	1	0	Male	1	1	0	0	0	0	0	0	0
						Female	0	0	0	0	0	0	0	0	0
						Non-binary	0	0	0	0	0	0	0	0	0
						Unknown	0	0	0	0	0	0	0	0	0
	Instructor, Clinical	2	NA	1	0	Male	1	1	0	0	0	0	0	0	0
						Female	0	0	0	0	0	0	0	0	0
						Non-binary	0	0	0	0	0	0	0	0	0
						Unknown	0	0	0	0	0	0	0	0	0
						Charlown	U	U	U	0	0	U	U	0	0

-

Edwardsville

Department: Pharmacy, School of Manager Name: Michael Crider

Incl/		EEO	Salary	Tot							Native		Pacific	Two or more	
Excl	Job Title	Code	Code	Employees			Total	White	Black	Asian	American	Hispanic	Islander	races	Unknown
	Office Manager	5	NA	1	0	Male	0	0	0	0	0	0	0	0	0
						Female	1	1	0	0	0	0	0	0	0
						Non-binary	0	0	0	0	0	0	0	0	0
						Unknown	0	0	0	0	0	0	0	0	0
	Office Support	5	NA	3	1	Male	0	0	0	0	0	0	0	0	0
	Specialist					Female	3	2	0	0	0	0	1	0	0
						Non-binary	0	0	0	0	0	0	0	0	0
						Unknown	0	0	0	0	0	0	0	0	0
	Program/Student	2	NA	2	0	Male	0	0	0	0	0	0	0	0	0
	Advisor					Female	2	2	0	0	0	0	0	0	0
						Non-binary	0	0	0	0	0	0	0	0	0
						Unknown	0	0	0	0	0	0	0	0	0
Tota	S			15	2	Male	3	3	0	0	0	0	0	0	0
					13.33	%	20.00	20.00	0.00	0.00	0.00	0.00	0.00	0.00	0.00
						Female	12	10	0	1	0	0	1	0	0
						%	80.00	66.67	0.00	6.67	0.00	0.00	6.67	0.00	0.00
						Non-binary	0	0	0	0	0	0	0	0	0
						%	0.00	0.00	0.00	0.00	0.00	0.00	0.00	0.00	0.00
						Unknown	0	0	0	0	0	0	0	0	0
						%	0.00	0.00	0.00	0.00	0.00	0.00	0.00	0.00	0.00

Edwardsville

Department: Philosophy Manager Name: Christopher Pearson

Incl/		EEO	Salary	Tot							Native		Pacific	Two or more	
Excl	Job Title	Code	Code	Employees			Total	White	Black	Asian	American	Hispanic	Islander	races	Unknown
	Office Support	5	NA	1	1	Male	0	0	0	0	0	0	0	0	0
	Specialist					Female	1	0	0	0	0	0	0	1	0
						Non-binary	0	0	0	0	0	0	0	0	0
						Unknown	0	0	0	0	0	0	0	0	0
Totals	;			1	1	Male	0	0	0	0	0	0	0	0	0
					100.00	%	0.00	0.00	0.00	0.00	0.00	0.00	0.00	0.00	0.00
						Female	1	0	0	0	0	0	0	1	0
						%	100.00	0.00	0.00	0.00	0.00	0.00	0.00	100.00	0.00
						Non-binary	0	0	0	0	0	0	0	0	0
						%	0.00	0.00	0.00	0.00	0.00	0.00	0.00	0.00	0.00
						Unknown	0	0	0	0	0	0	0	0	0
						%	0.00	0.00	0.00	0.00	0.00	0.00	0.00	0.00	0.00

-

Department: Physics Manager Name: Abdullatif Hamad

Incl/ Excl	Job Title	EEO Code	Salary Code	Tot Employees			Total	White	Black	Asian	Native American	Hispanic	Pacific Islander	Two or more races	Unknown
	Fellow	2	NA	1	0	Male	1	1	0	0	0	0	0	0	0
						Female	0	0	0	0	0	0	0	0	0
						Non-binary	0	0	0	0	0	0	0	0	0
						Unknown	0	0	0	0	0	0	0	0	0

Edwardsville

Department: Physics Manager Name: Abdullatif Hamad

Incl/		EEO	Salary	Tot							Native		Pacific	Two or more	
Excl	Job Title	Code	Code	Employees			Total	White	Black	Asian		Hispanic	Islander	races	Unknown
	Office Support	5	NA	1	0	Male	0	0	0	0	0	0	0	0	0
	Specialist					Female	1	1	0	0	0	0	0	0	0
						Non-binary	0	0	0	0	0	0	0	0	0
						Unknown	0	0	0	0	0	0	0	0	0
Totals	5			2	0	Male	1	1	0	0	0	0	0	0	0
					0.00	%	50.00	50.00	0.00	0.00	0.00	0.00	0.00	0.00	0.00
						Female	1	1	0	0	0	0	0	0	0
						%	50.00	50.00	0.00	0.00	0.00	0.00	0.00	0.00	0.00
						Non-binary	0	0	0	0	0	0	0	0	0
						%	0.00	0.00	0.00	0.00	0.00	0.00	0.00	0.00	0.00
						Unknown	0	0	0	0	0	0	0	0	0
						%	0.00	0.00	0.00	0.00	0.00	0.00	0.00	0.00	0.00

-

Department: Police Svcs Manager Name: David Goodwin

Incl/ Excl	Job Title	EEO Code	Salary Code	Tol Employees			Total	White	Black	Asian	Native American	Hispanic	Pacific Islander	Two or more races	Unknown
	Bus/Admin Associate	2	NA	1	0	Male	0	0	0	0	0	0	0	0	0
						Female	1	1	0	0	0	0	0	0	0
						Non-binary	0	0	0	0	0	0	0	0	0
						Unknown	0	0	0	0	0	0	0	0	0
	Office Administrator	5	NA	2	0	Male	0	0	0	0	0	0	0	0	0
						Female	2	2	0	0	0	0	0	0	0
						Non-binary	0	0	0	0	0	0	0	0	0
						Unknown	0	0	0	0	0	0	0	0	0

Edwardsville

Department: Police Svcs Manager Name: David Goodwin

inci/ Exci	Job Title	EEO Code	Salary Code	Toi Employees			Total	White	Black	Asian	Native American	Hispanic	Pacific Islander	Two or more races	Unknown
	Police Captain	9	NA	1	0	Male	1	1	0	0	0	0	0	0	0
						Female	0	0	0	0	0	0	0	0	0
						Non-binary	0	0	0	0	0	0	0	0	0
						Unknown	0	0	0	0	0	0	0	0	0
	Police Lieutenant	9	NA	3	0	Male	2	2	0	0	0	0	0	0	0
						Female	1	1	0	0	0	0	0	0	0
						Non-binary	0	0	0	0	0	0	0	0	0
						Unknown	0	0	0	0	0	0	0	0	0
	Police Officer	9	NA	28	10	Male	23	14	4	0	0	1	0	4	0
						Female	5	4	1	0	0	0	0	0	0
						Non-binary	0	0	0	0	0	0	0	0	0
						Unknown	0	0	0	0	0	0	0	0	0
	Police Sergeant	9	NA	8	0	Male	6	6	0	0	0	0	0	0	0
						Female	2	2	0	0	0	0	0	0	0
						Non-binary	0	0	0	0	0	0	0	0	0
						Unknown	0	0	0	0	0	0	0	0	0

Edwardsville

Department: Police Svcs Manager Name: David Goodwin

				То	tal									Two or	
Incl/		EEO	Salary								Native		Pacific	more	
Excl	Job Title	Code	Code	Employees	Minorities		Total	White	Black	Asian	American	Hispanic	Islander	races	Unknown
	Police Telecom	5	NA	4	0	Male	2	2	0	0	0	0	0	0	0
						Female	2	2	0	0	0	0	0	0	0
						Non-binary	0	0	0	0	0	0	0	0	0
						Unknown	0	0	0	0	0	0	0	0	0
Totals	;			47	10	Male	34	25	4	0	0	1	0	4	0
					21.28	%	72.34	53.19	8.51	0.00	0.00	2.13	0.00	8.51	0.00
						Female	13	12	1	0	0	0	0	0	0
						%	27.66	25.53	2.13	0.00	0.00	0.00	0.00	0.00	0.00
						Non-binary	0	0	0	0	0	0	0	0	0
						%	0.00	0.00	0.00	0.00	0.00	0.00	0.00	0.00	0.00
						Unknown	0	0	0	0	0	0	0	0	0
						%	0.00	0.00	0.00	0.00	0.00	0.00	0.00	0.00	0.00

Department: Post Office Manager Name: Debra Davis

Inc	I	EEO	Salary	Tot							Native		Pacific	Two or more	
Exc	I Job Title	Code	Code	Employees		Т	otal	White	Black	Asian	American	Hispanic	Islander	races	Unknown
	Mail Messenger	9	NA	2	0	Male	2	2	0	0	0	0	0	0	0
					F	emale	0	0	0	0	0	0	0	0	0
					No	n-binary	0	0	0	0	0	0	0	0	0
					Uı	nknown	0	0	0	0	0	0	0	0	0

Edwardsville Department: Post Office Manager Name: Debra Davis

			То	tal									Two or	
Incl/	EEO	Salary								Native		Pacific	more	
Excl Job Title	Code	Code	Employees	Minorities		Total	White	Black	Asian	American	Hispanic	Islander	races	Unknown
Mgr Mailing Svcs	2	NA	1	1	Male	0	0	0	0	0	0	0	0	0
					Female	1	0	1	0	0	0	0	0	0
					Non-binary	0	0	0	0	0	0	0	0	0
					Unknown	0	0	0	0	0	0	0	0	0
Totals			3	1	Male	2	2	0	0	0	0	0	0	0
				33.33	%	66.67	66.67	0.00	0.00	0.00	0.00	0.00	0.00	0.00
					Female	1	0	1	0	0	0	0	0	0
					%	33.33	0.00	33.33	0.00	0.00	0.00	0.00	0.00	0.00
					Non-binary	0	0	0	0	0	0	0	0	0
					%	0.00	0.00	0.00	0.00	0.00	0.00	0.00	0.00	0.00
					Unknown	0	0	0	0	0	0	0	0	0
					%	0.00	0.00	0.00	0.00	0.00	0.00	0.00	0.00	0.00

Department: Pri Care/Hth Sys Nur Manager Name: Sheri Compton-McBride

Incl/		EEO	Salary	Tot						Native		Pacific	Two or more	
Excl	Job Title	Code	Code	Employees		Total	White	Black	Asian	American	Hispanic	Islander	races	Unknown
	Academic Advisor I	2	NA	1	0 Male	0	0	0	0	0	0	0	0	0
					Female	1	1	0	0	0	0	0	0	0
					Non-binary	0	0	0	0	0	0	0	0	0
					Unknown	0	0	0	0	0	0	0	0	0

Edwardsville Department: Pri Care/Hth Sys Nur Manager Name: Sheri Compton-McBride

			То	tal									Two or	
Incl/	EEO	Salary								Native		Pacific	more	
Excl Job Title	Code	Code	Employees	Minorities		Total	White	Black	Asian	American	Hispanic	Islander	races	Unknown
Director	2	NA	1	0	Male	0	0	0	0	0	0	0	0	0
					Female	1	1	0	0	0	0	0	0	0
					Non-binary	0	0	0	0	0	0	0	0	0
					Unknown	0	0	0	0	0	0	0	0	0
Totals			2	0	Male	0	0	0	0	0	0	0	0	0
				0.00	%	0.00	0.00	0.00	0.00	0.00	0.00	0.00	0.00	0.00
					Female	2	2	0	0	0	0	0	0	0
					%	100.00	100.00	0.00	0.00	0.00	0.00	0.00	0.00	0.00
					Non-binary	0	0	0	0	0	0	0	0	0
					%	0.00	0.00	0.00	0.00	0.00	0.00	0.00	0.00	0.00
					Unknown	0	0	0	0	0	0	0	0	0
					%	0.00	0.00	0.00	0.00	0.00	0.00	0.00	0.00	0.00

Department: Provost and VC (Admin) Manager Name: Denise Cobb

inci/ Exci	Job Title	EEO Code	Salary Code	Tot Employees			Total	White	Black	Asian	Native American	Hispanic	Pacific Islander	Two or more races	Unknown
	Administrative	2	NA	1	0	Male	0	0	0	0	0	0	0	0	0
	Assistant					Female	1	1	0	0	0	0	0	0	0
						Non-binary	0	0	0	0	0	0	0	0	0
						Unknown	0	0	0	0	0	0	0	0	0
	Bus/Admin Associate	2	NA	1	0	Male	0	0	0	0	0	0	0	0	0
						Female	1	1	0	0	0	0	0	0	0

Non-binary	0	0	0	0	0	0	0	0	0
Unknown	0	0	0	0	0	0	0	0	0

Workforce Analysis

Edwardsville	
Department: Provost and VC Manager Name: Denise Cobb	(Admin)

1/	EEO	Salary								Native		Pacific	more	
cl Job Title	Code	Code	Employees	Minorities		Total	White	Black	Asian	American	Hispanic	Islander	races	Unknown
Coordinator	2	NA	1	0	Male	1	1	0	0	0	0	0	0	0
					Female	0	0	0	0	0	0	0	0	0
					Non-binary	0	0	0	0	0	0	0	0	0
					Unknown	0	0	0	0	0	0	0	0	0
Director	2	NA	1	0	Male	1	1	0	0	0	0	0	0	0
					Female	0	0	0	0	0	0	0	0	0
					Non-binary	0	0	0	0	0	0	0	0	0
					Unknown	0	0	0	0	0	0	0	0	0
Immigration Specialist	5	NA	1	0	Male	0	0	0	0	0	0	0	0	0
					Female	1	1	0	0	0	0	0	0	0
					Non-binary	0	0	0	0	0	0	0	0	0
					Unknown	0	0	0	0	0	0	0	0	0
Provost and Vice	1.1	NA	1	0	Male	0	0	0	0	0	0	0	0	0
Chancellor					Female	1	1	0	0	0	0	0	0	0
					Non-binary	0	0	0	0	0	0	0	0	0
					Unknown	0	0	0	0	0	0	0	0	0

Total

Two or

Edwardsville

Department: Provost and VC Manager Name: Denis Cobb (Admin)

Incl/ Excl	Job Title	EEO Code	Salary Code	To Employees			Total	White	Black	Asian	Native American	Hispanic	Pacific Islander	Two or more races	Unknown
	Provost, Asc	1.1	NA	1	0	Male	0	0	0	0	0	0	0	0	0
						Female	1	1	0	0	0	0	0	0	0
						Non-binary	0	0	0	0	0	0	0	0	0
						Unknown	0	0	0	0	0	0	0	0	0
Totals	5			7	0	Male	2	2	0	0	0	0	0	0	0
					0.00	%	28.57	28.57	0.00	0.00	0.00	0.00	0.00	0.00	0.00
						Female	5	5	0	0	0	0	0	0	0
						%	71.43	71.43	0.00	0.00	0.00	0.00	0.00	0.00	0.00
						Non-binary	0	0	0	0	0	0	0	0	0
						%	0.00	0.00	0.00	0.00	0.00	0.00	0.00	0.00	0.00
						Unknown	0	0	0	0	0	0	0	0	0
						%	0.00	0.00	0.00	0.00	0.00	0.00	0.00	0.00	0.00

Department: Provost and VC (Cen1) Manager Name: Jessica Hutchins

Incl/		EEO	Salary	То	let						Native		Pacific	Two or more	
Excl	Job Title	Code	Code	Employees	Minorities		Total	White	Black	Asian	American	Hispanic	Islander	races	Unknown
	Academic Advisor II	2	NA	1	0	Male	0	0	0	0	0	0	0	0	0
						Female	1	1	0	0	0	0	0	0	0
						Non-binary	0	0	0	0	0	0	0	0	0
						Unknown	0	0	0	0	0	0	0	0	0
	Director	2	NA	1	0	Male	0	0	0	0	0	0	0	0	0
						Female	1	1	0	0	0	0	0	0	0
						Non-binary	0	0	0	0	0	0	0	0	0
						Unknown	0	0	0	0	0	0	0	0	0

Workforce Analysis

Edwardsville Department: Provost and VC (Cen1) Manager Name: Jessica Hutchins

Incl/		EEO	Salary								Native		Pacific	more	
Excl	Job Title	Code	Code	Employees	Minorities		Total	White	Black	Asian	American	Hispanic	Islander	races	Unknown
	Director, Ast	2	NA	1	0	Male	1	1	0	0	0	0	0	0	0
						Female	0	0	0	0	0	0	0	0	0
						Non-binary	0	0	0	0	0	0	0	0	0
						Unknown	0	0	0	0	0	0	0	0	0
Totals				3	0	Male	1	1	0	0	0	0	0	0	0
					0.00	%	33.33	33.33	0.00	0.00	0.00	0.00	0.00	0.00	0.00
						Female	2	2	0	0	0	0	0	0	0
						%	66.67	66.67	0.00	0.00	0.00	0.00	0.00	0.00	0.00
						Non-binary	0	0	0	0	0	0	0	0	0
						%	0.00	0.00	0.00	0.00	0.00	0.00	0.00	0.00	0.00
						Unknown	0	0	0	0	0	0	0	0	0
						%	0.00	0.00	0.00	0.00	0.00	0.00	0.00	0.00	0.00

Total

Two or

Workforce Analysis

Edwardsville Department: Provost and VC (Cen2) Manager Name: Elza Ibroscheva

Incl/		EEO	Salary								Native		Pacific	more	
Excl	Job Title	Code	Code	Employee	s Minorities		Total	White	Black	Asian	American	Hispanic	Islander	races	Unknown
	Office Administrator	5	NA	1	1	Male	0	0	0	0	0	0	0	0	0
						Female	1	0	1	0	0	0	0	0	0
						Non-binary	0	0	0	0	0	0	0	0	0
						Unknown	0	0	0	0	0	0	0	0	0
Totals	;			1	1	Male	0	0	0	0	0	0	0	0	0
					100.00	%	0.00	0.00	0.00	0.00	0.00	0.00	0.00	0.00	0.00
						Female	1	0	1	0	0	0	0	0	0
						%	100.00	0.00	100.00	0.00	0.00	0.00	0.00	0.00	0.00
						Non-binary	0	0	0	0	0	0	0	0	0
						%	0.00	0.00	0.00	0.00	0.00	0.00	0.00	0.00	0.00
						Unknown	0	0	0	0	0	0	0	0	0
						%	0.00	0.00	0.00	0.00	0.00	0.00	0.00	0.00	0.00

Total

Two or

Edwardsville

Department: Psychology Manager Name: Gregory Everett

Incl/		EEO	Salary	Tot							Native		Pacific	Two or more	
Excl	Job Title	Code	Code	Employees			Total	White	Black	Asian		Hispanic	Islander	races	Unknown
	Office Support	5	NA	1	0	Male	0	0	0	0	0	0	0	0	0
	Specialist					Female	1	1	0	0	0	0	0	0	0
						Non-binary	0	0	0	0	0	0	0	0	0
						Unknown	0	0	0	0	0	0	0	0	0
Totals	5			1	0	Male	0	0	0	0	0	0	0	0	0
					0.00	%	0.00	0.00	0.00	0.00	0.00	0.00	0.00	0.00	0.00
						Female	1	1	0	0	0	0	0	0	0
						%	100.00	100.00	0.00	0.00	0.00	0.00	0.00	0.00	0.00
						Non-binary	0	0	0	0	0	0	0	0	0
						%	0.00	0.00	0.00	0.00	0.00	0.00	0.00	0.00	0.00
						Unknown	0	0	0	0	0	0	0	0	0
						%	0.00	0.00	0.00	0.00	0.00	0.00	0.00	0.00	0.00

Edwardsville Department: Pub Adm and Pol Analys Manager Name: Nancy Huyck

				То	tal									Two or	
Incl/		EEO	Salary								Native		Pacific	more	
Excl	Job Title	Code	Code	Employees	Minorities		Total	White	Black	Asian	American	Hispanic	Islander	races	Unknown
	Office Manager	5	NA	1	0	Male	0	0	0	0	0	0	0	0	0
						Female	1	1	0	0	0	0	0	0	0
						Non-binary	0	0	0	0	0	0	0	0	0
						Unknown	0	0	0	0	0	0	0	0	0
Totals	5			1	0	Male	0	0	0	0	0	0	0	0	0
					0.00	%	0.00	0.00	0.00	0.00	0.00	0.00	0.00	0.00	0.00
						Female	1	1	0	0	0	0	0	0	0
						%	100.00	100.00	0.00	0.00	0.00	0.00	0.00	0.00	0.00
						Non-binary	0	0	0	0	0	0	0	0	0
						%	0.00	0.00	0.00	0.00	0.00	0.00	0.00	0.00	0.00
						Unknown	0	0	0	0	0	0	0	0	0
						%	0.00	0.00	0.00	0.00	0.00	0.00	0.00	0.00	0.00

Department: Purchasing Manager Name: Matthew Brown

Incl/		EEO	Salary	Tot							Native		Pacific	Two or more	
Excl	Job Title	Code	Code	Employees			Total	White	Black	Asian	American	Hispanic	Islander	races	Unknown
	Director	2	NA	1	0	Male	1	1	0	0	0	0	0	0	0
						Female	0	0	0	0	0	0	0	0	0
						Non-binary	0	0	0	0	0	0	0	0	0
						Unknown	0	0	0	0	0	0	0	0	0
	Office Administrator	5	NA	1	0	Male	0	0	0	0	0	0	0	0	0
						Female	1	1	0	0	0	0	0	0	0

Non-binary	0	0	0	0	0	0	0	0	0
Unknown	0	0	0	0	0	0	0	0	0

Edwardsville

Department: Purchasing Manager Name: Matthew Brown

Incl/		EEO	Salary	Tot							Native		Pacific	Two or more	
Excl	Job Title	Code	Code	Employees			Total	White	Black	Asian	American	Hispanic	Islander	races	Unknown
	Procurement Officer	5	NA	1	0	Male	0	0	0	0	0	0	0	0	0
						Female	1	1	0	0	0	0	0	0	0
						Non-binary	0	0	0	0	0	0	0	0	0
						Unknown	0	0	0	0	0	0	0	0	0
	Procurement Officer	5	NA	1	0	Male	1	1	0	0	0	0	0	0	0
	Assistant					Female	0	0	0	0	0	0	0	0	0
						Non-binary	0	0	0	0	0	0	0	0	0
						Unknown	0	0	0	0	0	0	0	0	0
	Procurement Officer	5	NA	4	0	Male	0	0	0	0	0	0	0	0	0
	Specialist					Female	4	4	0	0	0	0	0	0	0
						Non-binary	0	0	0	0	0	0	0	0	0
						Unknown	0	0	0	0	0	0	0	0	0
	Procurement Officer	5	NA	1	0	Male	0	0	0	0	0	0	0	0	0
	Supervisor					Female	1	1	0	0	0	0	0	0	0
						Non-binary	0	0	0	0	0	0	0	0	0
						Unknown	0	0	0	0	0	0	0	0	0
	Route Driver	9	NA	1	0	Male	1	1	0	0	0	0	0	0	0
		3		I	0	Female	0	0	0	0	0	0	0	0	0
															Ũ
						Non-binary	0	0	0	0	0	0	0	0	0
	0 / 1	_				Unknown	0	0	0	0	0	0	0	0	0
	Storekeeper III	5	NA	1	1	Male	1	0	1	0	0	0	0	0	0
						Female	0	0	0	0	0	0	0	0	0
						Non-binary	0	0	0	0	0	0	0	0	0
						Unknown	0	0	0	0	0	0	0	0	0

Edwardsville Department: Purchasing Manager Name: Matthew Brown

			То	tal									Two or	
Incl/	EEO	Salary								Native		Pacific	more	
Excl Job Title	Code	Code	Employees	Minorities		Total	White	Black	Asian	American	Hispanic	Islander	races	Unknown
Supv Dist Svcs	5	NA	1	0	Male	1	1	0	0	0	0	0	0	0
					Female	0	0	0	0	0	0	0	0	0
					Non-binary	0	0	0	0	0	0	0	0	0
					Unknown	0	0	0	0	0	0	0	0	0
Totals			12	1	Male	5	4	1	0	0	0	0	0	0
				8.33	%	41.67	33.33	8.33	0.00	0.00	0.00	0.00	0.00	0.00
					Female	7	7	0	0	0	0	0	0	0
					%	58.33	58.33	0.00	0.00	0.00	0.00	0.00	0.00	0.00
					Non-binary	0	0	0	0	0	0	0	0	0
					%	0.00	0.00	0.00	0.00	0.00	0.00	0.00	0.00	0.00
					Unknown	0	0	0	0	0	0	0	0	0
					%	0.00	0.00	0.00	0.00	0.00	0.00	0.00	0.00	0.00

Department: Records Management Manager Name: Kurt Schoenborn

Incl/		EEO	Salary	Tot							Native		Pacific	Two or more	
Excl	Job Title	Code	Code	Employees			Total	White	Black	Asian	American	Hispanic	Islander	races	Unknown
	Officer Records Mgmt	3	NA	1	0	Male	1	1	0	0	0	0	0	0	0
						Female	0	0	0	0	0	0	0	0	0
						Non-binary	0	0	0	0	0	0	0	0	0
						Unknown	0	0	0	0	0	0	0	0	0
	Oper/Tech I Micro	3	NA	1	0	Male	1	1	0	0	0	0	0	0	0
						Female	0	0	0	0	0	0	0	0	0

Non-binary	0	0	0	0	0	0	0	0	0
Unknown	0	0	0	0	0	0	0	0	0

Edwardsville Department: Records Management Manager Name: Kurt Schoenborn

				Το	tal									Two or	
Incl/		EEO	Salary								Native		Pacific	more	
Excl	Job Title	Code	Code	Employees			Total	White	Black	Asian	American		Islander	races	Unknown
	Oper/Tech II Micro	3	NA	1	0	Male	0	0	0	0	0	0	0	0	0
						Female	1	1	0	0	0	0	0	0	0
						Non-binary	0	0	0	0	0	0	0	0	0
						Unknown	0	0	0	0	0	0	0	0	0
Totals	5			3	0	Male	2	2	0	0	0	0	0	0	0
					0.00	%	66.67	66.67	0.00	0.00	0.00	0.00	0.00	0.00	0.00
						Female	1	1	0	0	0	0	0	0	0
						%	33.33	33.33	0.00	0.00	0.00	0.00	0.00	0.00	0.00
						Non-binary	0	0	0	0	0	0	0	0	0
						%	0.00	0.00	0.00	0.00	0.00	0.00	0.00	0.00	0.00
						Unknown	0	0	0	0	0	0	0	0	0
						%	0.00	0.00	0.00	0.00	0.00	0.00	0.00	0.00	0.00
	artment: Registrar ager Name: Patrick	Sears													
				To	tal									Two or	
Incl/		EEO	Salary								Native		Pacific	more	
Excl	Job Title	Code	Code	Employees	Minorities		Total	White	Black	Asian	American		Islander	races	Unknown
	Admissions & Records Assistant	5	NA	3	1	Male	0	0	0	0	0	0	0	0	0
	A331310111					Female	3	2	1	0	0	0	0	0	0

					Non-binary Unknown	0 0		
Admissions & Records Associate	2	NA	3	0	Male Female Non-binary Unknown	0 3 0 0	0 3 0 0	0 0 0 0

Edwardsville

Department: Registrar Manager Name: Patrick Sears

Incl/		EEO	Salary	Tot							Native		Pacific	Two or more	
Excl	Job Title	Code	Code	Employees			Total	White	Black	Asian	American	Hispanic	Islander	races	Unknown
	Admissions & Records	2	NA	1	0	Male	0	0	0	0	0	0	0	0	0
	Coord.					Female	1	1	0	0	0	0	0	0	0
						Non-binary	0	0	0	0	0	0	0	0	0
						Unknown	0	0	0	0	0	0	0	0	0
	Bus/Admin Associate	2	NA	1	0	Male	0	0	0	0	0	0	0	0	0
						Female	1	1	0	0	0	0	0	0	0
						Non-binary	0	0	0	0	0	0	0	0	0
						Unknown	0	0	0	0	0	0	0	0	0
	Coordinator	2	NA	1	0	Male	1	1	0	0	0	0	0	0	0
						Female	0	0	0	0	0	0	0	0	0
						Non-binary	0	0	0	0	0	0	0	0	0
						Unknown	0	0	0	0	0	0	0	0	0
	IT Technical Asc	3	NA	3	0	Male	2	2	0	0	0	0	0	0	0
						Female	1	1	0	0	0	0	0	0	0
						Non-binary	0	0	0	0	0	0	0	0	0
						Unknown	0	0	0	0	0	0	0	0	0
	Manager	2	NA	1	0	Male	0	0	0	0	0	0	0	0	0
						Female	1	1	0	0	0	0	0	0	0
						Non-binary	0	0	0	0	0	0	0	0	0
						Unknown	0	0	0	0	0	0	0	0	0
	Office Administrator	5	NA	1	0	Male	0	0	0	0	0	0	0	0	0
						Female	1	1	0	0	0	0	0	0	0
						Non-binary	0	0	0	0	0	0	0	0	0
						Unknown	0	0	0	0	0	0	0	0	0

-

Edwardsville

Department: Registrar Manager Name: Patrick Sears

Incl/		EEO	Salary		Tot						Native		Pacific	Two or more	
Excl	Job Title	Code	Code	Emplo	yees		Total	White	Black	Asian	American	Hispanic	Islander	races	Unknown
	Office Support	5	NA	2	! 1	Male	0	0	0	0	0	0	0	0	0
	Specialist					Female	2	1	0	0	0	1	0	0	0
						Non-binary	0	0	0	0	0	0	0	0	0
						Unknown	0	0	0	0	0	0	0	0	0
	Officer, Adm/Rec	2	NA	8	2	Male	1	0	0	0	0	1	0	0	0
						Female	7	6	1	0	0	0	0	0	0
						Non-binary	0	0	0	0	0	0	0	0	0
						Unknown	0	0	0	0	0	0	0	0	0
	Program/Student	2	NA	1	0	Male	0	0	0	0	0	0	0	0	0
	Advisor					Female	1	1	0	0	0	0	0	0	0
						Non-binary	0	0	0	0	0	0	0	0	0
						Unknown	0	0	0	0	0	0	0	0	0
	Registrar	1.2	NA	1	0	Male	1	1	0	0	0	0	0	0	0
						Female	0	0	0	0	0	0	0	0	0
						Non-binary	0	0	0	0	0	0	0	0	0
						Unknown	0	0	0	0	0	0	0	0	0
Totals	5			20	6 4	. Male	5	4	0	0	0	1	0	0	0
					15.	38 %	19.23	15.38	0.00	0.00	0.00	3.85	0.00	0.00	0.00
						Female	21	18	2	0	0	1	0	0	0
						%	80.77	69.23	7.69	0.00	0.00	3.85	0.00	0.00	0.00
						Non-binary	0	0	0	0	0	0	0	0	0
						%	0.00	0.00	0.00	0.00	0.00	0.00	0.00	0.00	0.00
						Unknown	0	0	0	0	0	0	0	0	0
						%	0.00	0.00	0.00	0.00	0.00	0.00	0.00	0.00	0.00

-

Workforce Analysis

Edwardsville

Department: Res and Proj Fiscal Mgt Manager Name: Pamela Love

			То	tal									Two or	
Incl/	EEO	Salary								Native		Pacific	more	
Excl Job Title	Code	Code	Employees	Minorities		Total	White	Black	Asian	American	Hispanic	Islander	races	Unknown
Specialist	2	NA	2	0	Male	0	0	0	0	0	0	0	0	0
					Female	2	2	0	0	0	0	0	0	0
					Non-binary	0	0	0	0	0	0	0	0	0
					Unknown	0	0	0	0	0	0	0	0	0
Totals			2	0	Male	0	0	0	0	0	0	0	0	0
				0.00	%	0.00	0.00	0.00	0.00	0.00	0.00	0.00	0.00	0.00
					Female	2	2	0	0	0	0	0	0	0
					%	100.00	100.00	0.00	0.00	0.00	0.00	0.00	0.00	0.00
					Non-binary	0	0	0	0	0	0	0	0	0
					%	0.00	0.00	0.00	0.00	0.00	0.00	0.00	0.00	0.00
					Unknown	0	0	0	0	0	0	0	0	0
					%	0.00	0.00	0.00	0.00	0.00	0.00	0.00	0.00	0.00

Department: Res and Proj Gen Ofc Manager Name: Jerry Weinberg

lnc Ex		EEO Code	Salary Code	Tot Employees			Total	White	Black	Asian	Native American	Hispanic	Pacific Islander	Two or more races	Unknown
	Bus/Admin Associate	2	NA	1	1	Male	0	0	0	0	0	0	0	0	0
						Female	1	0	1	0	0	0	0	0	0
						Non-binary	0	0	0	0	0	0	0	0	0
						Unknown	0	0	0	0	0	0	0	0	0
	Dean, Asc	1.2	NA	1	0	Male	0	0	0	0	0	0	0	0	0
						Female	1	1	0	0	0	0	0	0	0

Non-binary	0	0	0	0	0	0	0	0	0
Unknown	0	0	0	0	0	0	0	0	0

Edwardsville

Department: Res and Proj Gen Ofc Manager Name: Jerry Weinberg

Incl/		EEO	Salary	Tot							Native		Pacific	Two or more	
Excl	Job Title	Code	Code	Employees			Total	White	Black	Asian	American	Hispanic	Islander	races	Unknown
	Director	2	NA	1	0	Male	0	0	0	0	0	0	0	0	0
						Female	1	1	0	0	0	0	0	0	0
						Non-binary	0	0	0	0	0	0	0	0	0
						Unknown	0	0	0	0	0	0	0	0	0
	Grants and Contracts	2	NA	2	0	Male	0	0	0	0	0	0	0	0	0
	Associate					Female	2	2	0	0	0	0	0	0	0
						Non-binary	0	0	0	0	0	0	0	0	0
						Unknown	0	0	0	0	0	0	0	0	0
Totals	;			5	1	Male	0	0	0	0	0	0	0	0	0
					20.00	%	0.00	0.00	0.00	0.00	0.00	0.00	0.00	0.00	0.00
						Female	5	4	1	0	0	0	0	0	0
						%	100.00	80.00	20.00	0.00	0.00	0.00	0.00	0.00	0.00
						Non-binary	0	0	0	0	0	0	0	0	0
						%	0.00	0.00	0.00	0.00	0.00	0.00	0.00	0.00	0.00
						Unknown	0	0	0	0	0	0	0	0	0
						%	0.00	0.00	0.00	0.00	0.00	0.00	0.00	0.00	0.00

Workforce Analysis

Edwardsville

Department: ROTC Manager Name: Eddie Woody

Incl/		EEO	Salary	Tot							Native		Pacific	Two or more	
Excl	Job Title	Code	Code	Employees			Total	White	Black	Asian	American	Hispanic		races	Unknown
	Office Support	5	NA	1	0	Male	0	0	0	0	0	0	0	0	0
	Specialist					Female	1	1	0	0	0	0	0	0	0
						Non-binary	0	0	0	0	0	0	0	0	0
						Unknown	0	0	0	0	0	0	0	0	0
Totals				1	0	Male	0	0	0	0	0	0	0	0	0
					0.00	%	0.00	0.00	0.00	0.00	0.00	0.00	0.00	0.00	0.00
						Female	1	1	0	0	0	0	0	0	0
						%	100.00	100.00	0.00	0.00	0.00	0.00	0.00	0.00	0.00
						Non-binary	0	0	0	0	0	0	0	0	0
						%	0.00	0.00	0.00	0.00	0.00	0.00	0.00	0.00	0.00
						Unknown	0	0	0	0	0	0	0	0	0
						%	0.00	0.00	0.00	0.00	0.00	0.00	0.00	0.00	0.00

-

Edwardsville

Department: Social Work Manager Name: Kimberly Carter

Incl/		EEO	Salary	Tot							Native		Pacific	Two or more	
Excl	Job Title	Code	Code	Employees			Total	White	Black	Asian	American	Hispanic	Islander	races	Unknown
-	Office Support	5	NA	1	0	Male	0	0	0	0	0	0	0	0	0
	Specialist					Female	1	1	0	0	0	0	0	0	0
						Non-binary	0	0	0	0	0	0	0	0	0
						Unknown	0	0	0	0	0	0	0	0	0
Totals	5			1	0	Male	0	0	0	0	0	0	0	0	0
					0.00	%	0.00	0.00	0.00	0.00	0.00	0.00	0.00	0.00	0.00
						Female	1	1	0	0	0	0	0	0	0
						%	100.00	100.00	0.00	0.00	0.00	0.00	0.00	0.00	0.00
						Non-binary	0	0	0	0	0	0	0	0	0
						%	0.00	0.00	0.00	0.00	0.00	0.00	0.00	0.00	0.00
						Unknown	0	0	0	0	0	0	0	0	0
						%	0.00	0.00	0.00	0.00	0.00	0.00	0.00	0.00	0.00

Edwardsville

Department: Sociology Manager Name: Florence Maatita

Incl/		EEO	Salary	Tot							Native		Pacific	Two or more	
Excl	Job Title	Code	Code	Employees			Total	White	Black	Asian		Hispanic	Islander	races	Unknown
	Office Support	5	NA	1	0	Male	0	0	0	0	0	0	0	0	0
	Specialist					Female	1	1	0	0	0	0	0	0	0
						Non-binary	0	0	0	0	0	0	0	0	0
						Unknown	0	0	0	0	0	0	0	0	0
Totals	5			1	0	Male	0	0	0	0	0	0	0	0	0
					0.00	%	0.00	0.00	0.00	0.00	0.00	0.00	0.00	0.00	0.00
						Female	1	1	0	0	0	0	0	0	0
						%	100.00	100.00	0.00	0.00	0.00	0.00	0.00	0.00	0.00
						Non-binary	0	0	0	0	0	0	0	0	0
						%	0.00	0.00	0.00	0.00	0.00	0.00	0.00	0.00	0.00
						Unknown	0	0	0	0	0	0	0	0	0
						%	0.00	0.00	0.00	0.00	0.00	0.00	0.00	0.00	0.00

Department: Stu Financial Aid Manager Name: Sally Mullen

Incl/ Excl	Job Title	EEO Code	Salary Code	Tol Employees			Total	White	Black	Asian	Native American	Hispanic	Pacific Islander	Two or more races	Unknown
	Coordinator, Program	2	NA	1	0	Male	0	0	0	0	0	0	0	0	0
						Female	1	1	0	0	0	0	0	0	0
						Non-binary	0	0	0	0	0	0	0	0	0
						Unknown	0	0	0	0	0	0	0	0	0
	Director	2	NA	1	1	Male	0	0	0	0	0	0	0	0	0
						Female	1	0	1	0	0	0	0	0	0
						Non-binary	0	0	0	0	0	0	0	0	0
						Unknown	0	0	0	0	0	0	0	0	0

Edwardsville

Department: Stu Financial Aid Manager Name: Sally Mullen

Incl/ Excl	Job Title	EEO Code	Salary Code	Toi Employees			Total	White	Black	Asian	Native American	Hispanic	Pacific Islander	Two or more races	Unknown
	Financial Aid	2	NA	7	0	Male	2	2	0	0	0	0	0	0	0
	Coordinator					Female	5	5	0	0	0	0	0	0	0
						Non-binary	0	0	0	0	0	0	0	0	0
						Unknown	0	0	0	0	0	0	0	0	0
	Financial Aid Manager	2	NA	6	1	Male	0	0	0	0	0	0	0	0	0
						Female	6	5	0	0	0	1	0	0	0
						Non-binary	0	0	0	0	0	0	0	0	0
						Unknown	0	0	0	0	0	0	0	0	0
	Financial Aid	5	NA	2	1	Male	0	0	0	0	0	0	0	0	0
	Representative					Female	2	1	0	1	0	0	0	0	0
						Non-binary	0	0	0	0	0	0	0	0	0
						Unknown	0	0	0	0	0	0	0	0	0
	IT Mgr/Admin. Coord.	3	NA	1	0	Male	1	1	0	0	0	0	0	0	0
						Female	0	0	0	0	0	0	0	0	0
						Non-binary	0	0	0	0	0	0	0	0	0
						Unknown	0	0	0	0	0	0	0	0	0
	IT Technical Asc	3	NA	1	0	Male	0	0	0	0	0	0	0	0	0
						Female	1	1	0	0	0	0	0	0	0
						Non-binary	0	0	0	0	0	0	0	0	0
						Unknown	0	0	0	0	0	0	0	0	0
	Office Support	5	NA	1	0	Male	0	0	0	0	0	0	0	0	0
	Specialist					Female	1	1	0	0	0	0	0	0	0
						Non-binary	0	0	0	0	0	0	0	0	0
						Unknown	0	0	0	0	0	0	0	0	0

Edwardsville

Department: Stu Financial Aid Manager Name: Sally Mullen

			То	tal									Two or	
Incl/	EEO	Salary								Native		Pacific	more	
Excl Job Title	Code	Code	Employees	Minorities		Total	White	Black	Asian	American	Hispanic	Islander	races	Unknown
Payroll Spec III	5	NA	1	1	Male	1	0	0	0	1	0	0	0	0
					Female	0	0	0	0	0	0	0	0	0
					Non-binary	0	0	0	0	0	0	0	0	0
					Unknown	0	0	0	0	0	0	0	0	0
Totals			21	4	Male	4	3	0	0	1	0	0	0	0
				19.05	%	19.05	14.29	0.00	0.00	4.76	0.00	0.00	0.00	0.00
					Female	17	14	1	1	0	1	0	0	0
					%	80.95	66.67	4.76	4.76	0.00	4.76	0.00	0.00	0.00
					Non-binary	0	0	0	0	0	0	0	0	0
					%	0.00	0.00	0.00	0.00	0.00	0.00	0.00	0.00	0.00
					Unknown	0	0	0	0	0	0	0	0	0
					%	0.00	0.00	0.00	0.00	0.00	0.00	0.00	0.00	0.00

Department: Student Affairs, VC Manager Name: Miriam Roccia

ncl/ Excl Job Title		EEO Code	Salary Code	To: Employees			Total	White	Black	Asian	Native American	Hispanic	Pacific Islander	Two or more races	Unknown
Coordinator	, Program	2	NA	1	0	Male	1	1	0	0	0	0	0	0	0
						Female	0	0	0	0	0	0	0	0	0
						Non-binary	0	0	0	0	0	0	0	0	0
						Unknown	0	0	0	0	0	0	0	0	0
Director		2	NA	1	0	Male	0	0	0	0	0	0	0	0	0
						Female	1	1	0	0	0	0	0	0	0

Non-binary	0	0	0	0	0	0	0	0	0
Unknown	0	0	0	0	0	0	0	0	0

Edwardsville

Department: Student Affairs, VC Manager Name: Miriam Roccia

Incl/		EEO	Salary	Tot							Native		Pacific	Two or more	
Excl	Job Title	Code	Code	Employees			Total	White	Black	Asian	American		Islander	races	Unknown
	Director, Ast	2	NA	1	0	Male	0	0	0	0	0	0	0	0	0
						Female	1	1	0	0	0	0	0	0	0
						Non-binary	0	0	0	0	0	0	0	0	0
						Unknown	0	0	0	0	0	0	0	0	0
	Director, Program	2	NA	1	0	Male	0	0	0	0	0	0	0	0	0
						Female	1	1	0	0	0	0	0	0	0
						Non-binary	0	0	0	0	0	0	0	0	0
						Unknown	0	0	0	0	0	0	0	0	0
	Office Support	5	NA	2	0	Male	0	0	0	0	0	0	0	0	0
	Specialist					Female	2	2	0	0	0	0	0	0	0
						Non-binary	0	0	0	0	0	0	0	0	0
						Unknown	0	0	0	0	0	0	0	0	0
	Program/Student	2	NA	2	1	Male	0	0	0	0	0	0	0	0	0
	Advisor					Female	2	1	1	0	0	0	0	0	0
						Non-binary	0	0	0	0	0	0	0	0	0
						Unknown	0	0	0	0	0	0	0	0	0
	Vice Chancellor	1.1	NA	2	0	Male	1	1	0	0	0	0	0	0	0
						Female	1	1	0	0	0	0	0	0	0
						Non-binary	0	0	0	0	0	0	0	0	0
						Unknown	0	0	0	0	0	0	0	0	0

Edwardsville Department: Student Affairs, VC Manager Name: Miriam Roccia

			То	tal									Two or	
Incl/	EEO	Salary								Native		Pacific	more	
Excl Job Title	Code	Code	Employees	Minorities		Total	White	Black	Asian	American	Hispanic	Islander	races	Unknown
Vice Chancellor, Asc	1.1	NA	1	1	Male	1	0	1	0	0	0	0	0	0
					Female	0	0	0	0	0	0	0	0	0
					Non-binary	0	0	0	0	0	0	0	0	0
					Unknown	0	0	0	0	0	0	0	0	0
Totals			11	2	Male	3	2	1	0	0	0	0	0	0
				18.18	%	27.27	18.18	9.09	0.00	0.00	0.00	0.00	0.00	0.00
					Female	8	7	1	0	0	0	0	0	0
					%	72.73	63.64	9.09	0.00	0.00	0.00	0.00	0.00	0.00
					Non-binary	0	0	0	0	0	0	0	0	0
					%	0.00	0.00	0.00	0.00	0.00	0.00	0.00	0.00	0.00
					Unknown	0	0	0	0	0	0	0	0	0
					%	0.00	0.00	0.00	0.00	0.00	0.00	0.00	0.00	0.00

Department: Teaching and Learning Manager Name: Nathaniel Williams

Incl/		EEO	Salary	Tot						Native		Pacific	Two or more	
Excl	Job Title	Code	Code	Employees		Tot	al White	Black	Asian	American	Hispanic	Islander	races	Unknown
	Office Manager	5	NA	1	0 /	Vale 0	0	0	0	0	0	0	0	0
					F	emale 1	1	0	0	0	0	0	0	0
					Noi	n-binary 0	0	0	0	0	0	0	0	0
					Ur	nknown 0	0	0	0	0	0	0	0	0

Edwardsville

Department: Teaching and Learning Manager Name: Nathaniel Williams

inci/ Exci J	Job Title	EEO Code	Salary Code	Tot Employees			Total	White	Black	Asian	Native American	Hispanic	Pacific Islander	Two or more races	Unknown
	Office Support	5	NA	1	1	Male	0	0	0	0	0	0	0	0	0
ç	Specialist					Female	1	0	1	0	0	0	0	0	0
						Non-binary	0	0	0	0	0	0	0	0	0
						Unknown	0	0	0	0	0	0	0	0	0
Totals				2	1	Male	0	0	0	0	0	0	0	0	0
					50.00	%	0.00	0.00	0.00	0.00	0.00	0.00	0.00	0.00	0.00
						Female	2	1	1	0	0	0	0	0	0
						%	100.00	50.00	50.00	0.00	0.00	0.00	0.00	0.00	0.00
						Non-binary	0	0	0	0	0	0	0	0	0
						%	0.00	0.00	0.00	0.00	0.00	0.00	0.00	0.00	0.00
						Unknown	0	0	0	0	0	0	0	0	0
						%	0.00	0.00	0.00	0.00	0.00	0.00	0.00	0.00	0.00
	tment: Textboo ger Name: Nicko														
				Tot	al									Two or	
Incl/		EEO	Salary								Native		Pacific	more	
Excl J	Job Title	Code	Code	Employees	Minorities		Total	White	Black	Asian	American	Hispanic	Islander	races	Unknown

E	kcl Job Title	Code	Code	Employees	Minorities		Total	White	Black	Asian	American	Hispanic	Islander	races	Unknown	
	Accounting Specialist	5	NA	1	0	Male	0	0	0	0	0	0	0	0	0	
						Female	1	1	0	0	0	0	0	0	0	
						Non-binary	0	0	0	0	0	0	0	0	0	
						Unknown	0	0	0	0	0	0	0	0	0	
	Retail Assistant	2	NA	1	0	Male	1	1	0	0	0	0	0	0	0	
	Manager					Female	0	0	0	0	0	0	0	0	0	

Non-binary	0	0	0	0	0	0	0	0	0
Unknown	0	0	0	0	0	0	0	0	0

Edwardsville

Department: Textbook Service Manager Name: Nickolus Cooper

				То	tal									Two or	
Incl/		EEO	Salary								Native		Pacific	more	
Excl	Job Title	Code	Code	Employees			Total	White	Black	Asian	American		Islander	races	Unknown
	Retail Associate	5	NA	1	0	Male	0	0	0	0	0	0	0	0	0
						Female	1	1	0	0	0	0	0	0	0
						Non-binary	0	0	0	0	0	0	0	0	0
						Unknown	0	0	0	0	0	0	0	0	0
	Retail Supervisor	5	NA	1	0	Male	1	1	0	0	0	0	0	0	0
						Female	0	0	0	0	0	0	0	0	0
						Non-binary	0	0	0	0	0	0	0	0	0
						Unknown	0	0	0	0	0	0	0	0	0
	Storekeeper III	5	NA	1	0	Male	0	0	0	0	0	0	0	0	0
						Female	1	1	0	0	0	0	0	0	0
						Non-binary	0	0	0	0	0	0	0	0	0
						Unknown	0	0	0	0	0	0	0	0	0
Totals	5			5	0	Male	2	2	0	0	0	0	0	0	0
					0.00	%	40.00	40.00	0.00	0.00	0.00	0.00	0.00	0.00	0.00
						Female	3	3	0	0	0	0	0	0	0
						%	60.00	60.00	0.00	0.00	0.00	0.00	0.00	0.00	0.00
						Non-binary	0	0	0	0	0	0	0	0	0
						%	0.00	0.00	0.00	0.00	0.00	0.00	0.00	0.00	0.00
						Unknown	0	0	0	0	0	0	0	0	0
						%	0.00	0.00	0.00	0.00	0.00	0.00	0.00	0.00	0.00

T.

Edwardsville Department: Theater and Dance Manager Name: Charlies Harper

			То	tal									Two or	
Incl/	EEO	Salary								Native		Pacific	more	
Excl Job Title	Code	Code	Employees	Minorities		Total	White	Black	Asian	American	Hispanic	Islander	races	Unknown
Office Manager	5	NA	1	0	Male	0	0	0	0	0	0	0	0	0
					Female	1	1	0	0	0	0	0	0	0
					Non-binary	0	0	0	0	0	0	0	0	0
					Unknown	0	0	0	0	0	0	0	0	0
Totals			1	0	Male	0	0	0	0	0	0	0	0	0
				0.00	%	0.00	0.00	0.00	0.00	0.00	0.00	0.00	0.00	0.00
					Female	1	1	0	0	0	0	0	0	0
					%	100.00	100.00	0.00	0.00	0.00	0.00	0.00	0.00	0.00
					Non-binary	0	0	0	0	0	0	0	0	0
					%	0.00	0.00	0.00	0.00	0.00	0.00	0.00	0.00	0.00
					Unknown	0	0	0	0	0	0	0	0	0
					%	0.00	0.00	0.00	0.00	0.00	0.00	0.00	0.00	0.00

Edwardsville Department: Transportation Svc Manager Name: Pamela Heepke

				То	tal									Two or	
Incl/		EEO	Salary								Native		Pacific	more	
Excl	Job Title	Code	Code	Employees	Minorities		Total	White	Black	Asian	American	Hispanic	Islander	races	Unknown
	Accounting Officer	5	NA	1	0	Male	1	1	0	0	0	0	0	0	0
						Female	0	0	0	0	0	0	0	0	0
						Non-binary	0	0	0	0	0	0	0	0	0
						Unknown	0	0	0	0	0	0	0	0	0
Totals	5			1	0	Male	1	1	0	0	0	0	0	0	0
					0.00	%	100.00	100.00	0.00	0.00	0.00	0.00	0.00	0.00	0.00
						Female	0	0	0	0	0	0	0	0	0
						%	0.00	0.00	0.00	0.00	0.00	0.00	0.00	0.00	0.00
						Non-binary	0	0	0	0	0	0	0	0	0
						%	0.00	0.00	0.00	0.00	0.00	0.00	0.00	0.00	0.00
						Unknown	0	0	0	0	0	0	0	0	0
						%	0.00	0.00	0.00	0.00	0.00	0.00	0.00	0.00	0.00

Workforce Analysis

Edwardsville Department: Univ Adv and Found OPS Manager Name: Janine Meyer

			То	tal									Two or	
Incl/	EEO	Salary								Native		Pacific	more	
Excl Job Title	Code	Code	Employees	Minorities		Total	White	Black	Asian	American	Hispanic	Islander	races	Unknown
Accounting Associate	2	NA	1	0	Male	0	0	0	0	0	0	0	0	0
					Female	1	1	0	0	0	0	0	0	0
					Non-binary	0	0	0	0	0	0	0	0	0
					Unknown	0	0	0	0	0	0	0	0	0
Totals			1	0	Male	0	0	0	0	0	0	0	0	0
				0.00	%	0.00	0.00	0.00	0.00	0.00	0.00	0.00	0.00	0.00
					Female	1	1	0	0	0	0	0	0	0
					%	100.00	100.00	0.00	0.00	0.00	0.00	0.00	0.00	0.00
					Non-binary	0	0	0	0	0	0	0	0	0
					%	0.00	0.00	0.00	0.00	0.00	0.00	0.00	0.00	0.00
					Unknown	0	0	0	0	0	0	0	0	0
					%	0.00	0.00	0.00	0.00	0.00	0.00	0.00	0.00	0.00

Department: Univ Advancement, VC Manager Name: Constance Collins

lno Ex	cl Job Title	EEO Code	Salary Code	Tol Employees			Total	White	Black	Asian	Native American	Hispanic	Pacific Islander	Two or more races	Unknown
	Accounting Associate	2	NA	2	0	Male	1	1	0	0	0	0	0	0	0
						Female	1	1	0	0	0	0	0	0	0
						Non-binary	0	0	0	0	0	0	0	0	0
						Unknown	0	0	0	0	0	0	0	0	0
	Bus/Admin Associate	2	NA	1	0	Male	0	0	0	0	0	0	0	0	0
						Female	1	1	0	0	0	0	0	0	0

Non-binary	0	0	0	0	0	0	0	0	0
Unknown	0	0	0	0	0	0	0	0	0

Edwardsville

Department: Univ Advancement, VC Manager Name: Constance Collins

Incl/ Excl	Job Title	EEO Code	Salary Code	Tol Employees			Total	White	Black	Asian	Native American	Hispanic	Pacific Islander	Two or more races	Unknown
LAGI	Coordinator, Program	2	NA	1	0	Male	1	1	0	0	0	0	0	0	0
	, j					Female	0	0	0	0	0	0	0	0	0
						Non-binary	0	0	0	0	0	0	0	0	0
						Unknown	0	0	0	0	0	0	0	0	0
	Director	2	NA	13	٥	Male	6	6	0	0	0	0	0		0
	Director	2	NA	13	0									0	0
						Female	7	7	0	0	0	0	0	0	0
						Non-binary	0	0	0	0	0	0	0	0	0
						Unknown	0	0	0	0	0	0	0	0	0
	Director, Asc	2	NA	1	0	Male	0	0	0	0	0	0	0	0	0
						Female	1	1	0	0	0	0	0	0	0
						Non-binary	0	0	0	0	0	0	0	0	0
						Unknown	0	0	0	0	0	0	0	0	0
	IT Mgr/Admin. Coord.	3	NA	1	0	Male	0	0	0	0	0	0	0	0	0
						Female	1	1	0	0	0	0	0	0	0
						Non-binary	0	0	0	0	0	0	0	0	0
						Unknown	0	0	0	0	0	0	0	0	0
	Office Manager	5	NA	1	0	Male	0	0	0	0	0	0	0	0	0
	omoo managoi	Ũ	TU (U	Female	1	1	0	0	0		0		0
							1	•				0		0	•
						Non-binary	0	0	0	0	0	0	0	0	0
						Unknown	0	0	0	0	0	0	0	0	0

Edwardsville Department: Univ Advancement, VC Manager Name: Constance Collins

				То	tal									Two or	
Incl/		EEO	Salary								Native		Pacific	more	
Excl	Job Title	Code		Employees	Minorities		Total	White	Black	Asian	American	Hispanic	Islander	races	Unknown
	Vice Chancellor	1.1	NA	1	0	Male	1	1	0	0	0	0	0	0	0
						Female	0	0	0	0	0	0	0	0	0
						Non-binary	0	0	0	0	0	0	0	0	0
						Unknown	0	0	0	0	0	0	0	0	0
Totals				21	0	Male	9	9	0	0	0	0	0	0	0
					0.00	%	42.86	42.86	0.00	0.00	0.00	0.00	0.00	0.00	0.00
						Female	12	12	0	0	0	0	0	0	0
						%	57.14	57.14	0.00	0.00	0.00	0.00	0.00	0.00	0.00
						Non-binary	0	0	0	0	0	0	0	0	0
						%	0.00	0.00	0.00	0.00	0.00	0.00	0.00	0.00	0.00
						Unknown	0	0	0	0	0	0	0	0	0
						%	0.00	0.00	0.00	0.00	0.00	0.00	0.00	0.00	0.00

Department: Univ Mktg & Comm Manager Name: Kedra Tolson

Incl/ Excl	Job Title	EEO Code	Salary Code	Tot Employees			Total	White	Black	Asian	Native American	Hispanic	Pacific Islander	Two or more races	Unknown
	Director	2	NA	2	1	Male	1	1	0	0	0	0	0	0	0
						Female	1	0	1	0	0	0	0	0	0
						Non-binary	0	0	0	0	0	0	0	0	0
						Unknown	0	0	0	0	0	0	0	0	0
	Director, Asc	2	NA	1	1	Male	1	0	0	1	0	0	0	0	0
						Female	0	0	0	0	0	0	0	0	0

Non-binary	0	0	0	0	0	0	0	0	0
Unknown	0	0	0	0	0	0	0	0	0

Edwardsville

Department: Univ Mktg & Comm Manager Name: Kedra Tolson

Incl/ Excl	Job Title	EEO Code	Salary Code	Tot Employees			Total	White	Black	Asian	Native American	Hispanic	Pacific Islander	Two or more races	Unknown
	Director, Ast	2	NA	2	1	Male	0	0	0	0	0	0	0	0	0
						Female	2	1	1	0	0	0	0	0	0
						Non-binary	0	0	0	0	0	0	0	0	0
						Unknown	0	0	0	0	0	0	0	0	0
	Director, Executive	1.2	NA	1	1	Male	0	0	0	0	0	0	0	0	0
						Female	1	0	1	0	0	0	0	0	0
						Non-binary	0	0	0	0	0	0	0	0	0
						Unknown	0	0	0	0	0	0	0	0	0
	Graphic Designer	3	NA	3	1	Male	1	0	1	0	0	0	0	0	0
	Associate					Female	2	2	0	0	0	0	0	0	0
						Non-binary	0	0	0	0	0	0	0	0	0
						Unknown	0	0	0	0	0	0	0	0	0
	IT Technical Asc	3	NA	1	0	Male	0	0	0	0	0	0	0	0	0
						Female	1	1	0	0	0	0	0	0	0
						Non-binary	0	0	0	0	0	0	0	0	0
						Unknown	0	0	0	0	0	0	0	0	0
	Manager Graphics	2	NA	1	0	Male	0	0	0	0	0	0	0	0	0
	Design					Female	1	1	0	0	0	0	0	0	0
						Non-binary	0	0	0	0	0	0	0	0	0
						Unknown	0	0	0	0	0	0	0	0	0
	Marketing Associate	2	NA	3	2	Male	1	0	0	0	0	0	0	1	0
						Female	2	1	0	0	0	1	0	0	0
						Non-binary	0	0	0	0	0	0	0	0	0
						Unknown	0	0	0	0	0	0	0	0	0

Edwardsville

Department: Univ Mktg & Comm Manager Name: Kedra Tolson

inci/ Exci	Job Title	EEO Code	Salary Code	To Employees			Total	White	Black	Asian	Native American	Hispanic	Pacific Islander	Two or more races	Unknown
LACI	Office Manager	5	NA	1	0	Male	0	0	0	0	0	0	0	0	0
	- U					Female	1	1	0	0	0	0	0	0	0
						Non-binary	0	0	0	0	0	0	0	0	0
						Unknown	0	0	0	0	0	0	0	0	0
	Photographer II	3	NA	1	0	Male	1	1	0	0	0	0	0	0	0
	5 1					Female	0	0	0	0	0	0	0	0	0
						Non-binary	0	0	0	0	0	0	0	0	0
						Unknown	0	0	0	0	0	0	0	0	0
	Specialist	2	NA	1	0	Male	0	0	0	0	0	0	0	0	0
	•					Female	1	1	0	0	0	0	0	0	0
						Non-binary	0	0	0	0	0	0	0	0	0
						Unknown	0	0	0	0	0	0	0	0	0
	Specialist II Web	3	NA	1	0	Male	1	1	0	0	0	0	0	0	0
						Female	0	0	0	0	0	0	0	0	0
						Non-binary	0	0	0	0	0	0	0	0	0
						Unknown	0	0	0	0	0	0	0	0	0
Totals	S			18	7	Male	6	3	1	1	0	0	0	1	0
					38.89	%	33.33	16.67	5.56	5.56	0.00	0.00	0.00	5.56	0.00
						Female	12	8	3	0	0	1	0	0	0
						%	66.67	44.44	16.67	0.00	0.00	5.56	0.00	0.00	0.00
						Non-binary	0	0	0	0	0	0	0	0	0
						%	0.00	0.00	0.00	0.00	0.00	0.00	0.00	0.00	0.00
						Unknown	0	0	0	0	0	0	0	0	0
						%	0.00	0.00	0.00	0.00	0.00	0.00	0.00	0.00	0.00

Edwardsville

Department: University Wide Svcs Manager Name: Kimberly Labonte

			10	tal									Two or	
	EEO	Salary								Native		Pacific	more	
ob Title	Code	Code	Employees	Minorities		Total	White	Black	Asian	American	Hispanic	Islander	races	Unknown
uditor, Internal	2	NA	1	0	Male	1	1	0	0	0	0	0	0	0
					Female	0	0	0	0	0	0	0	0	0
					Non-binary	0	0	0	0	0	0	0	0	0
					Unknown	0	0	0	0	0	0	0	0	0
rector	2	NA	1	0	Male	0	0	0	0	0	0	0	0	0
					Female	1	1	0	0	0	0	0	0	0
					Non-binary	0	0	0	0	0	0	0	0	0
					Unknown	0	0	0	0	0	0	0	0	0
ternal Audit Asc	2	NA	2	0	Male	0	0	0	0	0	0	0	0	0
					Female	2	2	0	0	0	0	0	0	0
					Non-binary	0	0	0	0	0	0	0	0	0
					Unknown	0	0	0	0	0	0	0	0	0
enior Assoc.General	1.1	NA	1	0	Male	0	0	0	0	0	0	0	0	0
ounsel					Female	1	1	0	0	0	0	0	0	0
					Non-binary	0	0	0	0	0	0	0	0	0
					Unknown	0	0	0	0	0	0	0	0	0
ir t	ditor, Internal ector ernal Audit Asc enior Assoc.General	b TitleCodeditor, Internal2ector2ector2ernal Audit Asc2enior Assoc.General1.1	b Title Code Code ditor, Internal 2 NA ector 2 NA ernal Audit Asc 2 NA enior Assoc.General 1.1 NA	EEOSalaryb TitleCodeCodeEmployeesditor, Internal2NA1ector2NA1ernal Audit Asc2NA2enior Assoc.General1.1NA1	b TitleCodeCodeEmployeesMinoritiesditor, Internal2NA10ector2NA10ernal Audit Asc2NA20enior Assoc.General1.1NA10	EEO Salary b Title Code Code Employees Minorities ditor, Internal 2 NA 1 0 Male Employee 1 0 Male Female Non-binary NA 1 0 Male Ector 2 NA 1 0 Male Female Non-binary Unknown Female Non-binary ector 2 NA 1 0 Male Female Non-binary Unknown Female Non-binary unsel 1 NA 2 0 Male Female Non-binary Unknown Non-binary Unknown unsel 1 NA 1 0 Male Female Non-binary Unknown Non-binary Unknown unsel 1 1 0 Male Female Non-binary Unknown Non-binary Non-binary Unknown 1 0 Male Female Non-binary <td< td=""><td>b Title Code Code Employees Minorities Total ditor, Internal 2 NA 1 0 Male 1 Female 0 Non-binary 0 Unknown 0 ector 2 NA 1 0 Male 0 Female 1 Non-binary 0 Unknown 0 emai Audit Asc 2 NA 2 0 Male 0 Female 2 Non-binary 0 Unknown 0 Internate 1 Female 2 Non-binary 0 Unknown 0 Female 2 Non-binary 0 Unknown 0 Female 2 Non-binary 0 Unknown 0 Female 2 Non-binary 0 Unknown 0</td><td>EEO Salary b Title Code Code Employes Minorities Total White ditor, Internal 2 NA 1 0 Male 1 1 Female 0 0 Non-binary 0 00 Unknown 0 0 Unknown 0 0 0 0 0 0 0 0 0 0 0 0 0 0</td><td>EEO Salary b Title Code Code Code Employees Minorities Total White Black ditor, Internal 2 NA 1 0 Male 1 0 0</td><td>EEO Salary britie Code Code Employees Minorities Total White Black Asian ditor, Internal 2 NA 1 0 Male 1 1 0 0 ditor, Internal 2 NA 1 0 Male 1 0 00</td><td>EEO Sary State bitic Code Code Employes Minoritis Total White Black Asian American ditor, Internal 2 NA 1 0 1 1 0 0 0 ditor, Internal 2 NA 1 0</td><td>EE0 Saray Total White Black Asian American Hspanican bittle Code Code Employee Minoritis Tot White Black Asian American Hspanican ditor, Internal 2 NA 1 0 1 0 0 0 0 0 editor, Internal 2 NA 1 0 Hale 1 1 0</td><td>EED Sary Native Native Native Partice bittle Code Code Employee Minorities Total Neite Asia America Hapania Image ditor, Internal 2 NA 1 0 Image Neite Image Image Neite Image Neite Neite</td><td>EC Stary Native Native</td></td<>	b Title Code Code Employees Minorities Total ditor, Internal 2 NA 1 0 Male 1 Female 0 Non-binary 0 Unknown 0 ector 2 NA 1 0 Male 0 Female 1 Non-binary 0 Unknown 0 emai Audit Asc 2 NA 2 0 Male 0 Female 2 Non-binary 0 Unknown 0 Internate 1 Female 2 Non-binary 0 Unknown 0 Female 2 Non-binary 0 Unknown 0 Female 2 Non-binary 0 Unknown 0 Female 2 Non-binary 0 Unknown 0	EEO Salary b Title Code Code Employes Minorities Total White ditor, Internal 2 NA 1 0 Male 1 1 Female 0 0 Non-binary 0 00 Unknown 0 0 Unknown 0 0 0 0 0 0 0 0 0 0 0 0 0 0	EEO Salary b Title Code Code Code Employees Minorities Total White Black ditor, Internal 2 NA 1 0 Male 1 0 0	EEO Salary britie Code Code Employees Minorities Total White Black Asian ditor, Internal 2 NA 1 0 Male 1 1 0 0 ditor, Internal 2 NA 1 0 Male 1 0 00	EEO Sary State bitic Code Code Employes Minoritis Total White Black Asian American ditor, Internal 2 NA 1 0 1 1 0 0 0 ditor, Internal 2 NA 1 0	EE0 Saray Total White Black Asian American Hspanican bittle Code Code Employee Minoritis Tot White Black Asian American Hspanican ditor, Internal 2 NA 1 0 1 0 0 0 0 0 editor, Internal 2 NA 1 0 Hale 1 1 0	EED Sary Native Native Native Partice bittle Code Code Employee Minorities Total Neite Asia America Hapania Image ditor, Internal 2 NA 1 0 Image Neite Image Image Neite Image Neite Neite	EC Stary Native Native

Total

Two or

Edwardsville

Department: University Wide Svcs Manager Name: Kimberly Labonte

				Το	tal									Two or	
Incl/		EEO	Salary								Native		Pacific	more	
Excl	Job Title	Code	Code	Employees	Minorities	Male	Total	White	Black	Asian	American		Islander	races	Unknown
	Senior System Counsel	1.1	NA	1	1		0 1	0	0	0	0	0	0	0	0
						Female	-	0	1	0	0	0	0	0	0
						Non-binary	0	0	0	0	0	0	0	0	0
						Unknown	0	0	0	0	0	0	0	0	0
Totals	;			6	1	Male	1	1	0	0	0	0	0	0	0
					16.67	%	16.67	16.67	0.00	0.00	0.00	0.00	0.00	0.00	0.00
						Female	5	4	1	0	0	0	0	0	0
						%	83.33	66.67	16.67	0.00	0.00	0.00	0.00	0.00	0.00
						Non-binary	0	0	0	0	0	0	0	0	0
						%	0.00	0.00	0.00	0.00	0.00	0.00	0.00	0.00	0.00
						Unknown	0	0	0	0	0	0	0	0	0
						%	0.00	0.00	0.00	0.00	0.00	0.00	0.00	0.00	0.00

Department: WSIE-FM Manager Name: Jason Church

Incl/		EEO	Salary	Tot							Native		Pacific	Two or more	
Excl	Job Title	Code	Code	Employees			Total	White	Black	Asian	American	Hispanic	Islander	races	Unknown
	Director	2	NA	1	0	Male	1	1	0	0	0	0	0	0	0
						Female	0	0	0	0	0	0	0	0	0
						Non-binary	0	0	0	0	0	0	0	0	0
						Unknown	0	0	0	0	0	0	0	0	0
	Director, Asc	2	NA	1	1	Male	0	0	0	0	0	0	0	0	0
						Female	1	0	1	0	0	0	0	0	0

Non-binary	0	0	0	0	0	0	0	0	0
Unknown	0	0	0	0	0	0	0	0	0

Edwardsville Campus

Workforce Analysis

Edwardsville Department: WSIE-FM Manager Name: Jason Church

			Total				Two or
Incl/	EEO S	Salary			Native	Pacific	more

Excl	Job Title Code		Code	Employee s	Minorities	6	Total	White	Black	Asian	America	n Hispanic	Islander	races	Unknown
	Engineer Broadcast	3	NA	1	1	Male	1	0	0	0	0	1	0	0	0
						Female	0	0	0	0	0	0	0	0	0
						Non-binary	0	0	0	0	0	0	0	0	0
						Unknown	0	0	0	0	0	0	0	0	0
Totals	;			3	2	Male	2	1	0	0	0	1	0	0	0
					66.67	%	66.67	33.33	0.00	0.00	0.00	33.33	0.00	0.00	0.00
						Female	1	0	1	0	0	0	0	0	0
						%	33.33	0.00	33.33	0.00	0.00	0.00	0.00	0.00	0.00
						Non-binary	0	0	0	0	0	0	0	0	0
						%	0.00	0.00	0.00	0.00	0.00	0.00	0.00	0.00	0.00
						Unknown	0	0	0	0	0	0	0	0	0

Edwardsville Campus

Utilization Analysis for Protected Veterans

Analysis Data as of 01/12/2024

Edwardsville

Benchmark for Veterans:	5.50%					Total Employ	yees in F	Plan: 1,122
Plan Representation for Veterans:	6.77%					Total Vetera	ns in Pla	an: 76
		E Total	mployee Ve	es teran	Goal Set?	Underutilized	St	nortfall
Job Group			#	%	octi	#	#	>= 0.01?
1 - Exec/Admin/Mgrl		42	0	0.00	Yes	2.31	2.31	Yes
3 - Professional Non-Fac		496	24	4.84	Yes	3.28	3.28	Yes
4 - Clerical/Secretarial		202	5	2.48	Yes	6.11	6.11	Yes
5 - Technical and Paraprof		119	6	5.04	Yes	0.55	0.55	Yes
6 - Skilled Crafts		65	12	18.46	No		0.00	No
7 - Service Maintenance		198	29	14.65	No		0.00	No
Total		1,122	76	6.77		4		

eeo6-edw-2024

Edwardsville Campus Utilization Analysis for Individuals with Disabilities

Analysis Data as of 01/12/2024

Edwardsville

Goal for Individuals with Disabilities: 7.00%

	Er	nploye	es	Goal	Underutilized	CH	ortfall
	Total	Di	sabled	Set?	Underutilized	51	Iortiali
Job Group	#	#	%		#	#	>= 0.01?
1 - Exec/Admin/Mgrl	42	0	0.00	Yes	2.94	2.94	Yes
3 - Professional Non-Fac	496	0	0.00	Yes	34.72	34.72	Yes
4 - Clerical/Secretarial	202	0	0.00	Yes	14.14	14.14	Yes
5 - Technical and Paraprof	119	0	0.00	Yes	8.33	8.33	Yes
6 - Skilled Crafts	65	0	0.00	Yes	4.55	4.55	Yes
7 - Service Maintenance	198	0	0.00	Yes	13.86	13.86	Yes
Total	1,122	0	0.00				

Faculty

Job Group: 1 - Dentistry (DDS, DMD)

Factor	Weight	То	tal	Та	tal	Bl	ack	As	ian	Na	tive	Hisp	banic	Pac	cific	Two	o or
		Fen	nale	Mind	orities					Ame	rican			Islar	nder	more	races
		<u>Avail</u>	Wtd	<u>Avail</u>	Wtd	<u>Avail</u>	<u>Wtd</u>	<u>Avail</u>	<u>Wtd</u>	<u>Avail</u>	<u>Wtd</u>	Avail	<u>Wtd</u>	<u>Avail</u>	<u>Wtd</u>	<u>Avail</u>	<u>Wtd</u>
Requisite skills in recruitment discpline	100.00	53.02	53.02	0.34	0.34	1.72	1.72	10.15	10.15	0.12	0.12	3.79	3.79	0.04	0.04	0.00	0.00
Total Weighted Availability			53.02		0.34		1.72		10.15		0.12		3.79		0.04		0.00
Current Utilization			68.18		22.73		0.00		9.09		0.00		13.64		0.00		0.00
Incumbents Total: 22			15		5		0		2		0		3		0		0
Binomial Probability Exact Binomial less than or equal to 0.0500			0.9512 No		1.0000 No		0.6822 No		0.6109 No		0.9742 No		0.9913 No		0.9902 No		1.0000 No

Faculty

Job Group: 2 - Pharmacy, Pharm Sci & Admin

Factor	Weight	То	tal	Та	otal	Bl	ack	As	ian	Na	tive	Hisp	anic	Pac	ific	Two	o or
		Fen	nale	Mind	orities					Ame	rican			Islar	nder	more	races
		Avail	Wtd	<u>Avail</u>	<u>Wtd</u>	<u>Avail</u>	Wtd	<u>Avail</u>	<u>Wtd</u>	<u>Avail</u>	Wtd	Avail	Wtd	<u>Avail</u>	<u>Wtd</u>	<u>Avail</u>	<u>Wtd</u>
Requisite skills in recruitment discpline	100.00	64.27	64.27	0.30	0.30	2.94	2.94	8.26	8.26	0.09	0.09	3.23	3.23	0.04	0.04	0.00	0.00
Total Weighted Availability			64.27		0.30		2.94		8.26		0.09		3.23		0.04		0.00
Current Utilization			33.33		22.22		5.56		11.11		0.00		5.56		0.00		0.00
Incumbents Total: 18			6		4		1		2		0		1		0		0
Binomial Probability Exact Binomial less than or equal to 0.0500			0.0149 Yes		1.0000 No		0.9032 No		0.8180 No		0.9836 No		0.8862 No		0.9936 No		1.0000 No

Faculty

Job Group: 3 - Library Science

Factor	Weight	То	tal	Та	tal	Bl	ack	As	ian	Na	tive	Hisp	banic	Pac	ific	Two	o or
		Fen	nale	Mind	orities					Ame	rican			Islar	nder	more	races
		<u>Avail</u>	Wtd	<u>Avail</u>	<u>Wtd</u>	<u>Avail</u>	Wtd	Avail	<u>Wtd</u>	<u>Avail</u>	<u>Wtd</u>	<u>Avail</u>	<u>Wtd</u>	<u>Avail</u>	<u>Wtd</u>	<u>Avail</u>	<u>Wtd</u>
Requisite skills in recruitment discpline	100.00	82.61	82.61	0.43	0.43	0.83	0.83	0.75	0.75	0.07	0.07	1.79	1.79	0.03	0.03	0.00	0.00
Total Weighted Availability			82.61		0.43		0.83		0.75		0.07		1.79		0.03		0.00
Current Utilization			50.00		20.00		10.00		0.00		0.00		10.00		0.00		0.00
Incumbents Total: 10			5		2		1		0		0		1		0		0
Binomial Probability Exact Binomial less than or equal to 0.0500			0.0370 Yes		1.0000 No		0.9970 No		0.9278 No		0.9931 No		0.9869 No		0.9965 No		1.0000 No

Faculty

Job Group: 4 - Fine & Studio Art

Factor	Weight	То	tal	Та	tal	Bl	ack	As	ian	Na	tive	Hisp	oanic	Pac	cific	Two	o or
		Fen	nale	Mind	orities					Ame	rican			Islar	nder	more	races
		<u>Avail</u>	Wtd	<u>Avail</u>	Wtd	<u>Avail</u>	<u>Wtd</u>										
Requisite skills in recruitment discpline	100.00	75.34	75.34	0.45	0.45	1.59	1.59	1.27	1.27	0.05	0.05	3.50	3.50	0.09	0.09	0.00	0.00
Total Weighted Availability			75.34		0.45		1.59		1.27		0.05		3.50		0.09		0.00
Current Utilization			62.50		25.00		6.25		12.50		0.00		0.00		0.00		6.25
Incumbents Total: 16			10		4		1		2		0		0		0		1
Binomial Probability Exact Binomial less than or equal to 0.0500			0.1808 No		1.0000 No		0.9738 No		0.9990 No		0.9928 No		0.5658 No		0.9856 No		1.0000 No

Faculty

Job Group: 5 - Mass Communications

Factor	Weight	То	tal	То	tal	Bl	ack	As	ian	Na	tive	Hisp	banic	Pac	ific	Tw	o or
		Fen	nale	Minc	orities					Ame	rican			Islar	ıder	more	races
		<u>Avail</u>	<u>Wtd</u>	<u>Avail</u>	Wtd	<u>Avail</u>	<u>Wtd</u>	Avail	<u>Wtd</u>	<u>Avail</u>	Wtd	<u>Avail</u>	<u>Wtd</u>	<u>Avail</u>	Wtd	<u>Avail</u>	<u>Wtd</u>
Requisite skills in recruitment discpline	100.00	67.11	67.11	0.00	0.00	0.00	0.00	0.66	0.66	0.00	0.00	0.66	0.66	0.00	0.00	0.00	0.00
Total Weighted Availability			67.11		0.00		0.00		0.66		0.00		0.66		0.00		0.00
Current Utilization			44.44		77.78		11.11		44.44		0.00		11.11		0.00		11.11
Incumbents Total: 9			4		7		1		4		0		1		0		1
Binomial Probability Exact Binomial less than or equal to 0.0500			0.1382 No		1.0000 No		1.0000 No		1.0000 No		1.0000 No		0.9985 No		1.0000 No		1.0000 No

Faculty

Job Group: 6 - Music

Factor	Weight	То	tal	Та	tal	Bl	ack	As	ian	Na	tive	Hisp	anic	Pac	cific	Two	o or
		Fen	nale	Mind	orities					Ame	rican			Islar	nder	more	races
		<u>Avail</u>	<u>Wtd</u>	<u>Avail</u>	Wtd	<u>Avail</u>	Wtd	<u>Avail</u>	<u>Wtd</u>								
Requisite skills in recruitment discpline	100.00	43.34	43.34	0.00	0.00	1.78	1.78	1.07	1.07	0.00	0.00	3.37	3.37	0.00	0.00	0.00	0.00
Total Weighted Availability			43.34		0.00		1.78		1.07		0.00		3.37		0.00		0.00
Current Utilization			43.75		18.75		0.00		12.50		0.00		6.25		0.00		0.00
Incumbents Total: 16			7		3		0		2		0		1		0		0
Binomial Probability Exact Binomial less than or equal to 0.0500			0.6158 No		1.0000 No		0.7507 No		0.9994 No		1.0000 No		0.9000 No		1.0000 No		1.0000 No

Faculty

Job Group: 7 - Applied Communication Studies

Factor	Weight	То	tal	Тс	otal	Bl	ack	As	ian	Na	tive	Hisp	anic	Pac	cific	Tw	o or
		Fen	nale	Mind	orities					Ame	rican			Islar	nder	more	races
		<u>Avail</u>	Wtd	<u>Avail</u>	<u>Wtd</u>	<u>Avail</u>	Wtd	<u>Avail</u>	Wtd	<u>Avail</u>	<u>Wtd</u>	Avail	Wtd	<u>Avail</u>	Wtd	<u>Avail</u>	<u>Wtd</u>
Requisite skills in recruitment discpline	100.00	70.46	70.46	0.00	0.00	0.00	0.00	0.84	0.84	0.00	0.00	1.69	1.69	0.00	0.00	0.00	0.00
Total Weighted Availability			70.46		0.00		0.00		0.84		0.00		1.69		0.00		0.00
Current Utilization			55.56		22.22		0.00		22.22		0.00		0.00		0.00		0.00
Incumbents Total: 9			5		2		0		2		0		0		0		0
Binomial Probability Exact Binomial less than or equal to 0.0500			0.2598 No		1.0000 No		1.0000 No		1.0000 No		1.0000 No		0.8580 No		1.0000 No		1.0000 No

Faculty

Job Group: 8 - Dram/Theatre Arts & Stagecraft

Factor	Weight	То	tal	Тс	otal	Bl	ack	As	ian	Na	tive	Hisp	anic	Pac	cific	Two	o or
		Fen	nale	Mind	orities					Ame	rican			Islar	nder	more	races
		<u>Avail</u>	<u>Wtd</u>	<u>Avail</u>	<u>Wtd</u>	<u>Avail</u>	Wtd	<u>Avail</u>	<u>Wtd</u>	<u>Avail</u>	Wtd	<u>Avail</u>	<u>Wtd</u>	<u>Avail</u>	<u>Wtd</u>	<u>Avail</u>	<u>Wtd</u>
Requisite skills in recruitment discpline	100.00	60.97	60.97	0.66	0.66	3.20	3.20	0.55	0.55	0.11	0.11	3.86	3.86	0.00	0.00	0.00	0.00
Total Weighted Availability			60.97		0.66		3.20		0.55		0.11		3.86		0.00		0.00
Current Utilization			50.00		33.33		33.33		0.00		0.00		0.00		0.00		0.00
Incumbents Total: 6			3		2		2		0		0		0		0		0
Binomial Probability Exact Binomial less than or equal to 0.0500			0.4356 No		1.0000 No		0.9994 No		0.9674 No		0.9934 No		0.7897 No		1.0000 No		1.0000 No

Faculty

Job Group: 9 - English

Factor	Weight	То	tal	Та	tal	Bla	ack	As	ian	Na	tive	Hisp	anic	Pac	ific	Tw	o or
		Fen	nale	Mind	orities					Ame	rican			Islar	nder	more	races
		Avail	Wtd	<u>Avail</u>	<u>Wtd</u>	<u>Avail</u>	<u>Wtd</u>	Avail	<u>Wtd</u>	<u>Avail</u>	<u>Wtd</u>	Avail	Wtd	<u>Avail</u>	<u>Wtd</u>	<u>Avail</u>	<u>Wtd</u>
Requisite skills in recruitment discpline	100.00	69.38	69.38	0.53	0.53	1.53	1.53	0.80	0.80	0.13	0.13	3.34	3.34	0.01	0.01	0.00	0.00
Total Weighted Availability			69.38		0.53		1.53		0.80		0.13		3.34		0.01		0.00
Current Utilization			50.00		22.73		9.09		0.00		0.00		9.09		0.00		4.55
Incumbents Total: 22			11		5		2		0		0		2		0		1
Binomial Probability Exact Binomial less than or equal to 0.0500			0.0893 No		1.0000 No		0.9955 No		0.8386 No		0.9707 No		0.9644 No		0.9973 No		1.0000 No

Faculty

Job Group: 10 - Ling, Comp, & Lang Stu & Svcs

Factor	Weight	To	tal	Тс	otal	Bla	ack	As	ian	Na	tive	Hisp	banic	Pac	cific	Two	o or
		Ferr	nale	Mind	orities					Ame	rican			Islar	nder	more	races
		<u>Avail</u>	Wtd	<u>Avail</u>	<u>Wtd</u>	<u>Avail</u>	Wtd	<u>Avail</u>	<u>Wtd</u>	<u>Avail</u>	Wtd	<u>Avail</u>	<u>Wtd</u>	<u>Avail</u>	<u>Wtd</u>	<u>Avail</u>	<u>Wtd</u>
Requisite skills in recruitment discpline	100.00	65.52	65.52	0.00	0.00	0.00	0.00	0.00	0.00	0.00	0.00	0.00	0.00	0.00	0.00	0.00	0.00
Total Weighted Availability			65.52		0.00		0.00		0.00		0.00		0.00		0.00		0.00
Current Utilization			40.00		40.00		0.00		0.00		0.00		40.00		0.00		0.00
Incumbents Total: 5			2		2		0		0		0		2		0		0
Binomial Probability			0.2272		1.0000		1.0000		1.0000		1.0000		1.0000		1.0000		1.0000
Exact Binomial less than or equal to 0.0500			No		No		No		No		No		No		No		No

Faculty

Job Group: 11 - Philosophy

Factor	Weight	То	tal	Та	tal	Bl	ack	As	ian	Na	tive	Hisp	anic	Pac	cific	Tw	o or
		Fen	nale	Mind	orities					Ame	rican			Islar	nder	more	races
		<u>Avail</u>	Wtd	<u>Avail</u>	<u>Wtd</u>	<u>Avail</u>	<u>Wtd</u>	<u>Avail</u>	<u>Wtd</u>	<u>Avail</u>	<u>Wtd</u>	<u>Avail</u>	Wtd	<u>Avail</u>	<u>Wtd</u>	<u>Avail</u>	<u>Wtd</u>
Requisite skills in recruitment discpline	100.00	31.41	31.41	0.00	0.00	2.36	2.36	2.62	2.62	0.00	0.00	2.88	2.88	0.00	0.00	0.00	0.00
Total Weighted Availability			31.41		0.00		2.36		2.62		0.00		2.88		0.00		0.00
Current Utilization			25.00		8.33		0.00		8.33		0.00		0.00		0.00		0.00
Incumbents Total: 12			3		1		0		1		0		0		0		0
Binomial Probability Exact Binomial less than or equal to 0.0500			0.4495 No		1.0000 No		0.7512 No		0.9620 No		1.0000 No		0.7042 No		1.0000 No		1.0000 No

Faculty

Job Group: 12 - Biology

Factor	Weight	То	tal	То	tal	Bla	ack	As	ian	Na	tive	Hisp	anic	Pac	cific	Two	oor
		Fen	nale	Mind	rities					Ame	rican			Islar	nder	more	races
		<u>Avail</u>	Wtd	<u>Avail</u>	<u>Wtd</u>	<u>Avail</u>	Wtd	<u>Avail</u>	<u>Wtd</u>	<u>Avail</u>	<u>Wtd</u>	Avail	Wtd	<u>Avail</u>	<u>Wtd</u>	<u>Avail</u>	<u>Wtd</u>
Requisite skills in recruitment discpline	100.00	55.52	55.52	0.28	0.28	1.38	1.38	2.76	2.76	0.09	0.09	4.05	4.05	0.00	0.00	0.00	0.00
Total Weighted Availability			55.52		0.28		1.38		2.76		0.09		4.05		0.00		0.00
Current Utilization			50.00		11.11		5.56		0.00		0.00		5.56		0.00		0.00
Incumbents Total: 18			9		2		1		0		0		1		0		0
Binomial Probability Exact Binomial less than or equal to 0.0500			0.4044 No		1.0000 No		0.9748 No		0.6040 No		0.9836 No		0.8360 No		1.0000 No		1.0000 No

Faculty

Job Group: 13 - Chemistry

Factor	Weight	То	tal	Тс	tal	Bl	ack	As	ian	Na	tive	Hisp	anic	Pac	ific	Two	oor
		Fen	nale	Mind	orities					Ame	rican			Islar	nder	more	races
		<u>Avail</u>	Wtd	<u>Avail</u>	Wtd	<u>Avail</u>	Wtd	<u>Avail</u>	<u>Wtd</u>								
Requisite skills in recruitment discpline	100.00	41.17	41.17	0.06	0.06	0.81	0.81	3.49	3.49	0.03	0.03	3.20	3.20	0.00	0.00	0.00	0.00
Total Weighted Availability			41.17		0.06		0.81		3.49		0.03		3.20		0.00		0.00
Current Utilization			37.50		31.25		6.25		25.00		0.00		0.00		0.00		0.00
Incumbents Total: 16			6		5		1		4		0		0		0		0
Binomial Probability Exact Binomial less than or equal to 0.0500			0.4886 No		1.0000 No		0.9927 No		0.9998 No		0.9948 No		0.5946 No		1.0000 No		1.0000 No

Faculty

Job Group: 14 - Environmental Science

Factor	Weight	То	tal	Тс	otal	Bl	ack	As	ian	Na	tive	Hisp	anic	Pac	ific	Tw	o or
		Fen	nale	Mind	orities					Ame	rican			Islar	nder	more	races
		<u>Avail</u>	Wtd	<u>Avail</u>	<u>Wtd</u>	<u>Avail</u>	Wtd	<u>Avail</u>	<u>Wtd</u>	<u>Avail</u>	Wtd	<u>Avail</u>	<u>Wtd</u>	<u>Avail</u>	<u>Wtd</u>	<u>Avail</u>	<u>Wtd</u>
Requisite skills in recruitment discpline	100.00	58.15	58.15	1.09	1.09	0.54	0.54	0.54	0.54	0.00	0.00	2.72	2.72	0.00	0.00	0.00	0.00
Total Weighted Availability			58.15		1.09		0.54		0.54		0.00		2.72		0.00		0.00
Current Utilization			0.00		80.00		40.00		40.00		0.00		0.00		0.00		0.00
Incumbents Total: 5			0		4		2		2		0		0		0		0
Binomial Probability Exact Binomial less than or equal to 0.0500			0.0257 Yes		1.0000 No		1.0000 No		1.0000 No		1.0000 No		0.8713 No		1.0000 No		1.0000 No

Faculty

Job Group: 15 - Mathematics

Factor	Weight	То	tal	Тс	otal	Bl	ack	As	ian	Na	tive	Hisp	banic	Pac	cific	Two	o or
		Fen	nale	Mind	orities					Ame	rican			Islar	nder	more	races
		<u>Avail</u>	<u>Wtd</u>	<u>Avail</u>	<u>Wtd</u>	<u>Avail</u>	Wtd	<u>Avail</u>	<u>Wtd</u>	<u>Avail</u>	Wtd	<u>Avail</u>	<u>Wtd</u>	<u>Avail</u>	<u>Wtd</u>	<u>Avail</u>	<u>Wtd</u>
Requisite skills in recruitment discpline	100.00	25.97	25.97	0.08	0.08	0.87	0.87	4.28	4.28	0.08	0.08	2.61	2.61	0.00	0.00	0.00	0.00
Total Weighted Availability			25.97		0.08		0.87		4.28		0.08		2.61		0.00		0.00
Current Utilization			50.00		43.75		0.00		43.75		0.00		0.00		0.00		0.00
Incumbents Total: 16			8		7		0		7		0		0		0		0
Binomial Probability Exact Binomial less than or equal to 0.0500			0.9903 No		1.0000 No		0.8694 No		1.0000 No		0.9874 No		0.6547 No		1.0000 No		1.0000 No

Faculty

Job Group: 16 - Physics

Factor	Weight	То	tal	Та	tal	Bl	ack	As	ian	Nat	ive	Hisp	banic	Pac	ific	Two	o or
		Ferr	nale	Mind	orities					Ame	rican			Islar	nder	more	races
		<u>Avail</u>	Wtd	<u>Avail</u>	Wtd	<u>Avail</u>	<u>Wtd</u>	<u>Avail</u>	<u>Wtd</u>	<u>Avail</u>	<u>Wtd</u>	Avail	Wtd	Avail	<u>Wtd</u>	<u>Avail</u>	<u>Wtd</u>
Requisite skills in recruitment discpline	100.00	20.90	20.90	0.11	0.11	0.55	0.55	3.74	3.74	0.11	0.11	3.52	3.52	0.06	0.06	0.00	0.00
Total Weighted Availability			20.90		0.11		0.55		3.74		0.11		3.52		0.06		0.00
Current Utilization			0.00		16.67		0.00		0.00		0.00		16.67		0.00		0.00
Incumbents Total: 6			0		1		0		0		0		1		0		0
Binomial Probability Exact Binomial less than or equal to 0.0500			0.2449 No		1.0000 No		0.9674 No		0.7955 No		0.9934 No		0.9831 No		0.9967 No		1.0000 No

Faculty

Job Group: 17 - Anthropology

Factor	Weight	То	tal	Та	otal	Bl	ack	As	ian	Na	tive	Hisp	anic	Pac	cific	Two	o or
		Fen	nale	Mind	orities					Ame	rican			Islar	nder	more	races
		<u>Avail</u>	Wtd	<u>Avail</u>	<u>Wtd</u>	<u>Avail</u>	<u>Wtd</u>	Avail	<u>Wtd</u>	<u>Avail</u>	<u>Wtd</u>	Avail	Wtd	<u>Avail</u>	<u>Wtd</u>	<u>Avail</u>	<u>Wtd</u>
Requisite skills in recruitment discpline	100.00	65.84	65.84	0.83	0.83	1.24	1.24	2.07	2.07	0.41	0.41	4.35	4.35	0.00	0.00	0.00	0.00
Total Weighted Availability			65.84		0.83		1.24		2.07		0.41		4.35		0.00		0.00
Current Utilization			80.00		0.00		0.00		0.00		0.00		0.00		0.00		0.00
Incumbents Total: 5			4		0		0		0		0		0		0		0
Binomial Probability Exact Binomial less than or equal to 0.0500			0.8763 No		0.9593 No		0.9394 No		0.9007 No		0.9795 No		0.8007 No		1.0000 No		1.0000 No

Faculty

Job Group: 18 - Geography & Cartography

Factor	Weight	То	tal	Тс	otal	Bl	ack	As	sian	Na	tive	Hisp	banic	Pac	cific	Two	o or
		Fen	nale	Mind	orities					Ame	rican			Islar	nder	more	races
		<u>Avail</u>	Wtd	<u>Avail</u>	<u>Wtd</u>	<u>Avail</u>	Wtd	<u>Avail</u>	Wtd	<u>Avail</u>	<u>Wtd</u>	Avail	Wtd	<u>Avail</u>	Wtd	<u>Avail</u>	<u>Wtd</u>
Requisite skills in recruitment discpline	100.00	58.29	58.29	0.50	0.50	1.01	1.01	1.51	1.51	0.00	0.00	2.51	2.51	0.00	0.00	0.00	0.00
Total Weighted Availability			58.29		0.50		1.01		1.51		0.00		2.51		0.00		0.00
Current Utilization			50.00		30.00		0.00		20.00		0.00		10.00		0.00		0.00
Incumbents Total: 10			5		3		0		2		0		1		0		0
Binomial Probability Exact Binomial less than or equal to 0.0500			0.4103 No		1.0000 No		0.9039 No		0.9996 No		1.0000 No		0.9752 No		1.0000 No		1.0000 No

Faculty

Job Group: 19 - Political Science & Government

Factor	Weight	То	tal	Тс	otal	Bl	ack	As	ian	Na	tive	Hisp	anic	Pac	cific	Two	o or
		Fen	nale	Mind	orities					Ame	erican			Islar	nder	more	races
		<u>Avail</u>	Wtd	<u>Avail</u>	<u>Wtd</u>	<u>Avail</u>	Wtd	<u>Avail</u>	<u>Wtd</u>	<u>Avail</u>	<u>Wtd</u>	Avail	Wtd	<u>Avail</u>	<u>Wtd</u>	<u>Avail</u>	<u>Wtd</u>
Requisite skills in recruitment discpline	100.00	41.85	41.85	0.14	0.14	1.12	1.12	2.25	2.25	0.00	0.00	3.65	3.65	0.14	0.14	0.00	0.00
Total Weighted Availability			41.85		0.14		1.12		2.25		0.00		3.65		0.14		0.00
Current Utilization			50.00		50.00		25.00		25.00		0.00		0.00		0.00		0.00
Incumbents Total: 4			2		2		1		1		0		0		0		0
Binomial Probability Exact Binomial less than or equal to 0.0500			0.7988 No		1.0000 No		0.9993 No		0.9971 No		1.0000 No		0.8617 No		0.9944 No		1.0000 No

Faculty

Job Group: 20 - History

Factor	Weight	То	tal	Та	tal	Bl	ack	As	ian	Na	tive	Hisp	anic	Pac	ific	Tw	o or
		Fen	nale	Mind	orities					Ame	rican			Islar	nder	more	races
		Avail	Wtd	<u>Avail</u>	<u>Wtd</u>	Avail	<u>Wtd</u>	Avail	<u>Wtd</u>	<u>Avail</u>	<u>Wtd</u>	Avail	Wtd	<u>Avail</u>	<u>Wtd</u>	<u>Avail</u>	<u>Wtd</u>
Requisite skills in recruitment discpline	100.00	46.52	46.52	0.59	0.59	2.07	2.07	1.04	1.04	0.59	0.59	4.44	4.44	0.00	0.00	0.00	0.00
Total Weighted Availability			46.52		0.59		2.07		1.04		0.59		4.44		0.00		0.00
Current Utilization			46.15		15.38		15.38		0.00		0.00		0.00		0.00		0.00
Incumbents Total: 13			6		2		2		0		0		0		0		0
Binomial Probability Exact Binomial less than or equal to 0.0500			0.6011 No		0.9999 No		0.9978 No		0.8733 No		0.9256 No		0.5538 No		1.0000 No		1.0000 No

Faculty

Job Group: 21 - Criminal Justice & Corrections

Factor	Weight	То	tal	Тс	otal	Bl	ack	As	ian	Na	tive	Hisp	anic	Pac	cific	Two	o or
		Fen	nale	Mind	orities					Ame	rican			Islar	nder	more	races
		<u>Avail</u>	Wtd	<u>Avail</u>	<u>Wtd</u>	<u>Avail</u>	<u>Wtd</u>	<u>Avail</u>	<u>Wtd</u>	<u>Avail</u>	<u>Wtd</u>	Avail	Wtd	<u>Avail</u>	<u>Wtd</u>	<u>Avail</u>	<u>Wtd</u>
Requisite skills in recruitment discpline	100.00	54.40	54.40	0.80	0.80	8.00	8.00	0.00	0.00	0.80	0.80	4.00	4.00	0.00	0.00	0.00	0.00
Total Weighted Availability			54.40		0.80		8.00		0.00		0.80		4.00		0.00		0.00
Current Utilization			66.67		16.67		16.67		0.00		0.00		0.00		0.00		0.00
Incumbents Total: 6			4		1		1		0		0		0		0		0
Binomial Probability Exact Binomial less than or equal to 0.0500			0.8437 No		0.9991 No		0.9227 No		1.0000 No		0.9529 No		0.7828 No		1.0000 No		1.0000 No

Faculty

Job Group: 22 - Sociology

Factor	Weight	То	tal	Та	otal	Bla	ack	As	ian	Na	tive	Hisp	banic	Pac	cific	Two	oor
		Fen	nale	Mind	orities					Ame	rican			Islar	nder	more	races
		<u>Avail</u>	Wtd	<u>Avail</u>	Wtd	<u>Avail</u>	Wtd	<u>Avail</u>	<u>Wtd</u>	<u>Avail</u>	Wtd	Avail	<u>Wtd</u>	<u>Avail</u>	<u>Wtd</u>	<u>Avail</u>	Wtd
Requisite skills in recruitment discpline	100.00	62.52	62.52	0.17	0.17	3.15	3.15	2.32	2.32	0.00	0.00	3.65	3.65	0.00	0.00	0.00	0.00
Total Weighted Availability			62.52		0.17		3.15		2.32		0.00		3.65		0.00		0.00
Current Utilization			60.00		40.00		20.00		0.00		0.00		20.00		0.00		0.00
Incumbents Total: 5			3		2		1		0		0		1		0		0
Binomial Probability Exact Binomial less than or equal to 0.0500			0.6182 No		1.0000 No		0.9907 No		0.8892 No		1.0000 No		0.9876 No		1.0000 No		1.0000 No

Faculty

Job Group: 23 - Social Work

Factor	Weight	To	tal	Тс	otal	Bl	ack	As	ian	Na	tive	Hisp	anic	Pac	ific	Tw	o or
		Ferr	nale	Mind	orities					Ame	rican			Islar	nder	more	races
		<u>Avail</u>	<u>Wtd</u>	<u>Avail</u>	<u>Wtd</u>	<u>Avail</u>	Wtd	Avail	<u>Wtd</u>	<u>Avail</u>	<u>Wtd</u>	<u>Avail</u>	<u>Wtd</u>	<u>Avail</u>	<u>Wtd</u>	<u>Avail</u>	<u>Wtd</u>
Requisite skills in recruitment discpline	100.00	79.62	79.62	0.94	0.94	4.91	4.91	0.38	0.38	0.00	0.00	1.32	1.32	0.19	0.19	0.00	0.00
Total Weighted Availability			79.62		0.94		4.91		0.38		0.00		1.32		0.19		0.00
Current Utilization			100.00		40.00		40.00		0.00		0.00		0.00		0.00		0.00
Incumbents Total: 5			5		2		2		0		0		0		0		0
Binomial Probability Exact Binomial less than or equal to 0.0500			1.0000 No		1.0000 No		0.9989 No		0.9813 No		1.0000 No		0.9357 No		0.9906 No		1.0000 No

Faculty

Job Group: 24 - Public Administration

Factor	Weight	То	tal	Тс	otal	Bl	ack	As	ian	Na	tive	Hisp	anic	Pac	ific	Two	o or
		Fen	nale	Mind	orities					Ame	rican			Islar	nder	more	races
		<u>Avail</u>	Wtd	<u>Avail</u>	Wtd	<u>Avail</u>	Wtd	<u>Avail</u>	<u>Wtd</u>	<u>Avail</u>	Wtd	Avail	Wtd	<u>Avail</u>	<u>Wtd</u>	<u>Avail</u>	Wtd
Requisite skills in recruitment discpline	100.00	52.88	52.88	0.27	0.27	12.05	12.05	0.27	0.27	0.00	0.00	1.92	1.92	0.00	0.00	0.00	0.00
Total Weighted Availability			52.88		0.27		12.05		0.27		0.00		1.92		0.00		0.00
Current Utilization			20.00		20.00		20.00		0.00		0.00		0.00		0.00		0.00
Incumbents Total: 5			1		1		1		0		0		0		0		0
Binomial Probability Exact Binomial less than or equal to 0.0500			0.1536 No		0.9999 No		0.8867 No		0.9864 No		1.0000 No		0.9077 No		1.0000 No		1.0000 Yes

Faculty

Job Group: 25 - Accounting & Related Srvcs

Factor	Weight	То	tal	Тс	otal	Bla	ack	As	ian	Na	tive	Hisp	anic	Pac	cific	Two	o or
		Fen	nale	Mind	orities					Ame	erican			Islar	nder	more	races
		<u>Avail</u>	Wtd	<u>Avail</u>	<u>Wtd</u>	<u>Avail</u>	Wtd	<u>Avail</u>	Wtd	<u>Avail</u>	<u>Wtd</u>	Avail	Wtd	<u>Avail</u>	Wtd	<u>Avail</u>	<u>Wtd</u>
Requisite skills in recruitment discpline	100.00	64.44	64.44	0.00	0.00	4.44	4.44	2.22	2.22	0.00	0.00	0.00	0.00	0.00	0.00	0.00	0.00
Total Weighted Availability			64.44		0.00		4.44		2.22		0.00		0.00		0.00		0.00
Current Utilization			40.00		40.00		0.00		20.00		0.00		20.00		0.00		0.00
Incumbents Total: 5			2		2		0		1		0		1		0		0
Binomial Probability Exact Binomial less than or equal to 0.0500			0.2439 No		1.0000 No		0.7967 No		0.9953 No		1.0000 No		1.0000 No		1.0000 No		1.0000 No

Faculty

Job Group: 26 - Economics

Factor	Weight	Total		Та	Total		Black		Asian		Native		Hispanic		Pacific		Two or	
		Female		Minorities						Ame	American				Islander		more races	
		<u>Avail</u>	Wtd	<u>Avail</u>	Wtd	<u>Avail</u>	<u>Wtd</u>	<u>Avail</u>	<u>Wtd</u>									
Requisite skills in recruitment discpline	100.00	36.50	36.50	0.00	0.00	0.76	0.76	1.52	1.52	0.00	0.00	1.52	1.52	0.00	0.00	0.00	0.00	
Total Weighted Availability			36.50		0.00		0.76		1.52		0.00		1.52		0.00		0.00	
Current Utilization			33.33		33.33		33.33		0.00		0.00		0.00		0.00		0.00	
Incumbents Total: 3			1		1		1		0		0		0		0		0	
Binomial Probability Exact Binomial less than or equal to 0.0500			0.6976 No		1.0000 No		0.9998 No		0.9551 No		1.0000 No		0.9551 No		1.0000 No		1.0000 No	

Faculty

Job Group: 27 - Finance & Financial Mgt Srvcs

Factor	Weight	Tot	tal	Та	otal	Bl	ack	As	ian	Na	tive	Hisp	anic	Pac	cific	Two	o or
		Fem	nale	Mind	orities					Ame	rican			Islar	nder	more	races
		Avail	Wtd	<u>Avail</u>	<u>Wtd</u>	<u>Avail</u>	<u>Wtd</u>	Avail	<u>Wtd</u>	<u>Avail</u>	<u>Wtd</u>	Avail	Wtd	<u>Avail</u>	<u>Wtd</u>	<u>Avail</u>	<u>Wtd</u>
Requisite skills in recruitment discpline	100.00	25.00	25.00	0.00	0.00	10.71	10.71	0.00	0.00	0.00	0.00	7.14	7.14	0.00	0.00	0.00	0.00
Total Weighted Availability			25.00		0.00		10.71		0.00		0.00		7.14		0.00		0.00
Current Utilization			20.00		60.00		0.00		40.00		0.00		0.00		20.00		0.00
Incumbents Total: 5			1		3		0		2		0		0		1		0
Binomial Probability Exact Binomial less than or equal to 0.0500			0.6328 No		1.0000 No		0.5674 No		1.0000 No		1.0000 No		0.6904 No		1.0000 No		1.0000 No

Faculty

Job Group: 28 - Bus Admin, Mgmt & Operations

Factor	Weight	То	tal	Тс	otal	Bl	ack	As	ian	Na	tive	Hisp	anic	Pac	ific	Tw	o or
		Fen	nale	Mind	orities					Ame	rican			Islar	nder	more	races
		<u>Avail</u>	Wtd	<u>Avail</u>	<u>Wtd</u>	<u>Avail</u>	Wtd	<u>Avail</u>	<u>Wtd</u>	<u>Avail</u>	<u>Wtd</u>	<u>Avail</u>	<u>Wtd</u>	<u>Avail</u>	<u>Wtd</u>	<u>Avail</u>	Wtd
Requisite skills in recruitment discpline	100.00	45.16	45.16	0.31	0.31	9.88	9.88	3.09	3.09	0.15	0.15	2.93	2.93	0.05	0.05	0.00	0.00
Total Weighted Availability			45.16		0.31		9.88		3.09		0.15		2.93		0.05		0.00
Current Utilization			55.56		44.44		0.00		44.44		0.00		0.00		0.00		0.00
Incumbents Total: 9			5		4		0		4		0		0		0		0
Binomial Probability Exact Binomial less than or equal to 0.0500			0.8316 No		1.0000 No		0.3922 No		1.0000 No		0.9862 No		0.7650 No		0.9954 No		1.0000 No

Faculty

Job Group: 29 - Mgt Information Sys & Srvcs

Factor		Weight		tal		otal	Bl	ack	As	ian		tive	Hisp	anic	Pac Islar			oor
			Fen Avail	nale <u>Wtd</u>	<u>Avail</u>	orities Wtd	Avail	<u>Wtd</u>	Avail	Wtd	Ame Avail	rican Wtd	<u>Avail</u>	Wtd	Avail	ider <u>Wtd</u>	more Avail	wtd
Requisite skills in recruitme	nt discpline	100.00	#N/A	#N/A	#N/A	#N/A	#N/A	#N/A	#N/A	#N/A	#N/A	#N/A	#N/A	#N/A	#N/A	#N/A	#N/A	#N/A
Total Weighted Availab	ility			#N/A		#N/A		#N/A		#N/A		#N/A		#N/A		#N/A		#N/A
Current Utilization				#N/A		#N/A		#N/A		#N/A		#N/A		#N/A		#N/A		#N/A
Incumbents	#N/A			#N/A		#N/A		#N/A		#N/A		#N/A		#N/A		#N/A		#N/A
Binomial Probability Exact Binomial less thar	or equal to 0.0500			#N/A #N/A		#N/A #N/A		#N/A #N/A		#N/A #N/A		#N/A #N/A		#N/A #N/A		#N/A #N/A		#N/A #N/A

Incumbency vs. Availability

Analysis Data as of 01/11/2024

Faculty

Job Group: 30 - Marketing

ctor	Weight	Tot	tal	Та	tal	Bla	ack	As	ian	Nat	tive	Hisp	anic	Pac	ific	Two	or
		Fem	ale	Mino	orities					Ame	rican			Islar	ıder	more	races
		<u>Avail</u>	<u>Wtd</u>	<u>Avail</u>	<u>Wtd</u>	<u>Avail</u>	<u>Wtd</u>	<u>Avail</u>	<u>Wtd</u>	<u>Avail</u>	<u>Wtd</u>	<u>Avail</u>	<u>Wtd</u>	<u>Avail</u>	<u>Wtd</u>	<u>Avail</u>	<u>Wtd</u>
quisite skills in recruitment discpline	100.00	38.89	38.89	0.00	0.00	0.00	0.00	5.56	5.56	0.00	0.00	0.00	0.00	0.00	0.00	0.00	0.00
tal Weighted Availability			38.89		0.00		0.00		5.56		0.00		0.00		0.00		0.00
rrent Utilization			40.00		20.00		0.00		20.00		0.00		0.00		0.00		0.00
umbents Total: 5			2		1		0		1		0		0		0		0
nomial Probability			0.7016		1.0000		1.0000		0.9724		1.0000		1.0000		1.0000		1.0000
act Binomial less than or equal to 0.0500			No		No		No		No		No		No		No		No
	ctor quisite skills in recruitment discpline tal Weighted Availability rrent Utilization sumbents Total: 5 nomial Probability act Binomial less than or equal to 0.0500	quisite skills in recruitment discpline 100.00 tal Weighted Availability rrent Utilization sumbents Total: 5 nomial Probability	Ferr Avail quisite skills in recruitment discpline 100.00 38.89 tal Weighted Availability rrent Utilization sumbents Total: 5 nomial Probability	Female Avail Wtd quisite skills in recruitment discpline 100.00 38.89 tal Weighted Availability 38.89 rrent Utilization 40.00 sumbents Total: 5 2 nomial Probability 0.7016	Female Mino Avail Wtd Avail quisite skills in recruitment discpline 100.00 38.89 38.89 0.00 tal Weighted Availability 38.89 40.00 38.89 38.89 rrent Utilization 40.00 40.00 40.00 40.00 sumbents Total: 5 2 0.7016	Female Minorities Avail Wtd Avail Wtd quisite skills in recruitment discpline 100.00 38.89 38.89 0.00 0.00 tal Weighted Availability 38.89 38.89 0.00 20.00 trent Utilization 40.00 20.00 20.00 sumbents Total: 5 2 1 nomial Probability 0.7016 1.0000	Female Minorities Avail Wtd Avail Avail Book 0.00 Avail Wtd Avail Avail Book 0.00 Avail Book 1.0000	Female Minorities Avail Wtd Avail Wtd Avail Wtd quisite skills in recruitment discpline 100.00 38.89 38.89 0.00 0.00 0.00 tal Weighted Availability 38.89 0.00 0.00 0.00 0.00 trent Utilization 40.00 20.00 0.00 sumbents Total: 5 2 1 0 nomial Probability 0.7016 1.0000 1.0000	Female Minorities Avail Wtd Avail Muinorities Avail Wtd Avail Wtd Avail Muinorities Avail Wtd Avail Wtd Avail Muinorities Avail Wtd Avail Wtd Avail Wtd Avail Muinorities Avail Wtd Avail Wtd Avail Muinorities Avail Muinorities Size Avail Muinorities Size Avail Muinorities Size Avail Muinorities Size Avail Muinorities Avail Muinorities Size Avail Muinorities Size Avail Muinorities Size Avail Avail Avail <	Female Minorities Avail Wtd Avail	Female Minorities Ame Avail Wtd Avail Mud Avail Mud	Female Minorities American Avail Wtd Avail Wtd	Female Minorities American Avail Wtd Avail Avail Avail Wtd Avail Wtd	Female Minorities American Avail Wtd Avail Wtd	Female Minorities American Islam Avail Wtd Avail	Female Minorities American Islander Avail Wtd Avail <th>Female Minorities American Islander more Avail Wtd Avail Wtd</th>	Female Minorities American Islander more Avail Wtd Avail Wtd

Faculty

Job Group: 31 - Computer Info Sciences, Gen

Factor	Weight	То	tal	Тс	tal	Bl	ack	As	ian	Na	tive	Hisp	banic	Pac	cific	Tw	o or
		Fen	nale	Mind	orities					Ame	rican			Islar	nder	more	races
		<u>Avail</u>	<u>Wtd</u>	<u>Avail</u>	Wtd	<u>Avail</u>	Wtd	Avail	<u>Wtd</u>	<u>Avail</u>	<u>Wtd</u>	<u>Avail</u>	<u>Wtd</u>	<u>Avail</u>	<u>Wtd</u>	<u>Avail</u>	Wtd
Requisite skills in recruitment discpline	100.00	25.36	25.36	0.13	0.13	2.07	2.07	3.36	3.36	0.13	0.13	1.55	1.55	0.00	0.00	0.00	0.00
Total Weighted Availability			25.36		0.13		2.07		3.36		0.13		1.55		0.00		0.00
Current Utilization			44.44		22.22		11.11		0.00		0.00		0.00		11.11		0.00
Incumbents Total: 9			4		2		1		0		0		0		1		0
Binomial Probability Exact Binomial less than or equal to 0.0500			0.9482 No		1.0000 No		0.9860 No		0.7350 No		0.9884 No		0.8687 No		1.0000 No		1.0000 No

Faculty

Job Group: 32 - Public Health

Factor	Weight	То	tal	Та	tal	Bl	ack	As	ian	Na	tive	Hisp	anic	Pac	ific	Two	o or
		Fen	nale	Mind	orities					Ame	rican			Islar	nder	more	races
		Avail	Wtd	<u>Avail</u>	Wtd	<u>Avail</u>	<u>Wtd</u>	Avail	<u>Wtd</u>	<u>Avail</u>	<u>Wtd</u>	Avail	Wtd	<u>Avail</u>	<u>Wtd</u>	<u>Avail</u>	<u>Wtd</u>
Requisite skills in recruitment discpline	100.00	83.33	83.33	1.11	1.11	3.33	3.33	1.11	1.11	0.00	0.00	1.11	1.11	0.00	0.00	0.00	0.00
Total Weighted Availability			83.33		1.11		3.33		1.11		0.00		1.11		0.00		0.00
Current Utilization			37.50		0.00		0.00		0.00		0.00		0.00		0.00		0.00
Incumbents Total: 8			3		0		0		0		0		0		0		0
Binomial Probability Exact Binomial less than or equal to 0.0500			0.0092 Yes		0.9145 No		0.7625 No		0.9145 No		1.0000 No		0.9145 No		1.0000 No		1.0000 No

Faculty

Job Group: 33 - Health & Phys Ed/Fitness

Factor	Weight	То	tal	Тс	otal	Bl	ack	As	ian	Na	tive	Hisp	anic	Pac	ific	Tw	o or
		Fen	nale	Mind	orities					Ame	rican			Islar	nder	more	races
		<u>Avail</u>	Wtd	<u>Avail</u>	<u>Wtd</u>	<u>Avail</u>	Wtd	Avail	Wtd	<u>Avail</u>	Wtd	Avail	Wtd	<u>Avail</u>	<u>Wtd</u>	<u>Avail</u>	<u>Wtd</u>
Requisite skills in recruitment discpline	100.00	54.95	54.95	1.10	1.10	2.75	2.75	2.75	2.75	0.00	0.00	1.65	1.65	0.00	0.00	0.00	0.00
Total Weighted Availability			54.95		1.10		2.75		2.75		0.00		1.65		0.00		0.00
Current Utilization			75.00		75.00		25.00		50.00		0.00		0.00		0.00		0.00
Incumbents Total: 4			3		3		1		2		0		0		0		0
Binomial Probability Exact Binomial less than or equal to 0.0500			0.9089 No		1.0000 No		0.9956 No		0.9999 No		1.0000 No		0.9357 No		1.0000 No		1.0000 No

Faculty

Job Group: 34 - Comm Disorders Sci & Srvcs

Factor	Weight	То	tal	Та	otal	Bl	ack	As	ian	Na	tive	Hisp	anic	Pac	cific	Two	o or
		Fen	nale	Mind	orities					Ame	erican			Islar	nder	more	races
		<u>Avail</u>	Wtd	<u>Avail</u>	<u>Wtd</u>	<u>Avail</u>	Wtd	<u>Avail</u>	<u>Wtd</u>	<u>Avail</u>	<u>Wtd</u>	Avail	Wtd	<u>Avail</u>	<u>Wtd</u>	<u>Avail</u>	<u>Wtd</u>
Requisite skills in recruitment discpline	100.00	76.29	76.29	0.00	0.00	0.00	0.00	0.00	0.00	0.00	0.00	0.00	0.00	0.00	0.00	0.00	0.00
Total Weighted Availability			76.29		0.00		0.00		0.00		0.00		0.00		0.00		0.00
Current Utilization			75.00		0.00		0.00		0.00		0.00		0.00		0.00		0.00
Incumbents Total: 4			3		0		0		0		0		0		0		0
Binomial Probability Exact Binomial less than or equal to 0.0500			0.6613 No		1.0000 No		1.0000 No		1.0000 No		1.0000 No		1.0000 No		1.0000 No		1.0000 No

Incumbency vs. Availability

Analysis Data as of 01/11/2024

Faculty

Job Group: 35 - Clin Nutrition/Nutritionist

Factor	Weight	Tota	al	То	tal	Bla	ack	As	ian	Nat	ive	Hisp	anic	Pac	ific	Two	oor
		Fema	ale	Mind	orities					Ame	rican			Islar	nder	more	races
		<u>Avail</u>	<u>Wtd</u>														
Requisite skills in recruitment discpline	100.00	87.50	87.50	0.00	0.00	0.00	0.00	0.00	0.00	0.00	0.00	0.00	0.00	0.00	0.00	0.00	0.00
Total Weighted Availability			87.50		0.00		0.00		0.00		0.00		0.00		0.00		0.00
Current Utilization			100.00		0.00		0.00		0.00		0.00		0.00		0.00		0.00
Incumbents Total: 1			1		0		0		0		0		0		0		0
Binomial Probability			1.0000		1.0000		1.0000		1.0000		1.0000		1.0000		1.0000		1.0000
Exact Binomial less than or equal to 0.0500			No														
Binomial Probability					1.0000		1.0000		1.0000		1.0000		1.0000		1.0000		1.00

Faculty

Job Group: 36 - Educ Admin & Supervision

Factor	Weight	То	tal	Тс	otal	Bl	ack	As	ian	Na	tive	Hisp	anic	Pac	cific	Two	oor
		Fen	nale	Mind	orities					Ame	rican			Islar	nder	more	races
		<u>Avail</u>	Wtd	<u>Avail</u>	<u>Wtd</u>	Avail	Wtd	Avail	<u>Wtd</u>	<u>Avail</u>	Wtd	Avail	Wtd	<u>Avail</u>	<u>Wtd</u>	<u>Avail</u>	Wtd
Requisite skills in recruitment discpline	100.00	68.04	68.04	0.59	0.59	6.75	6.75	1.01	1.01	0.12	0.12	3.07	3.07	0.06	0.06	0.00	0.00
Total Weighted Availability			68.04		0.59		6.75		1.01		0.12		3.07		0.06		0.00
Current Utilization			50.00		75.00		75.00		0.00		0.00		0.00		0.00		0.00
Incumbents Total: 4			2		3		3		0		0		0		0		0
Binomial Probability Exact Binomial less than or equal to 0.0500			0.3830 No		1.0000 No		1.0000 No		0.9601 No		0.9952 No		0.8828 No		0.9976 No		1.0000 No

Faculty

Job Group: 37 - Ed/Instructional Media Design

Factor	Weight	То	tal	Тс	otal	Bl	ack	As	ian	Na	tive	Hisp	anic	Pac	cific	Two	o or
		Fen	nale	Mind	orities					Ame	rican			Islar	nder	more	races
		<u>Avail</u>	Wtd	<u>Avail</u>	<u>Wtd</u>	<u>Avail</u>	<u>Wtd</u>	Avail	<u>Wtd</u>	<u>Avail</u>	Wtd	Avail	Wtd	<u>Avail</u>	<u>Wtd</u>	<u>Avail</u>	<u>Wtd</u>
Requisite skills in recruitment discpline	100.00	70.83	70.83	0.00	0.00	5.56	5.56	1.85	1.85	0.00	0.00	0.46	0.46	0.00	0.00	0.00	0.00
Total Weighted Availability			70.83		0.00		5.56		1.85		0.00		0.46		0.00		0.00
Current Utilization			33.33		33.33		0.00		33.33		0.00		0.00		0.00		0.00
Incumbents Total: 3			1		1		0		1		0		0		0		0
Binomial Probability Exact Binomial less than or equal to 0.0500			0.2056 No		1.0000 No		0.8424 No		0.9990 No		1.0000 No		0.9862 No		1.0000 No		1.0000 No

Faculty

Job Group: 38 - Social & Phil Found of Educ

Factor	Weight	То	tal	Тс	otal	Bl	ack	As	ian	Na	tive	Hisp	anic	Pac	ific	Tw	o or
		Fen	nale	Mine	orities					Ame	erican			Islar	nder	more	races
		<u>Avail</u>	Wtd	<u>Avail</u>	<u>Wtd</u>	<u>Avail</u>	Wtd	<u>Avail</u>	<u>Wtd</u>								
Requisite skills in recruitment discpline	100.00	64.15	64.15	0.94	0.94	6.60	6.60	0.00	0.00	0.94	0.94	5.66	5.66	0.00	0.00	0.00	0.00
Total Weighted Availability			64.15		0.94		6.60		0.00		0.94		5.66		0.00		0.00
Current Utilization			50.00		50.00		25.00		25.00		0.00		0.00		0.00		0.00
Incumbents Total: 4			2		n		ĭ		1		ō		0		0		0
Incumbents Total: 4			Z		Z		1		1		U		0		U		0
Binomial Probability Exact Binomial less than or equal to 0.0500			0.4521 No		1.0000 No		0.9761 No		1.0000 No		0.9628 No		0.7921 No		1.0000 No		1.0000 No

Faculty

Job Group: 39 - Psychology

Factor	Weight	То	tal	Та	tal	Bl	ack	As	ian	Na	tive	Hisp	anic	Pac	ific	Tw	o or
		Fen	nale	Mind	orities					Ame	rican			Islar	nder	more	races
		<u>Avail</u>	Wtd	<u>Avail</u>	Wtd	<u>Avail</u>	Wtd	<u>Avail</u>	<u>Wtd</u>	<u>Avail</u>	<u>Wtd</u>	<u>Avail</u>	<u>Wtd</u>	<u>Avail</u>	<u>Wtd</u>	<u>Avail</u>	Wtd
Requisite skills in recruitment discpline	100.00	72.90	72.90	0.46	0.46	2.25	2.25	1.59	1.59	0.13	0.13	2.97	2.97	0.00	0.00	0.00	0.00
Total Weighted Availability			72.90		0.46		2.25		1.59		0.13		2.97		0.00		0.00
Current Utilization			47.06		17.65		5.88		11.76		0.00		0.00		0.00		0.00
Incumbents Total: 17			8		3		1		2		0		0		0		0
Binomial Probability Exact Binomial less than or equal to 0.0500			0.0423 Yes		1.0000 No		0.9451 No		0.9977 No		0.9778 No		0.5985 No		1.0000 No		1.0000 No

Faculty

Job Group: 40 - Curriculum and Instruction

Factor	Weight	То	tal	Тс	otal	Bl	ack	As	ian	Na	tive	Hisp	anic	Pac	cific	Two	o or
		Fen	nale	Mind	orities					Ame	rican			Islar	nder	more	races
		<u>Avail</u>	Wtd	<u>Avail</u>	<u>Wtd</u>	<u>Avail</u>	Wtd	<u>Avail</u>	<u>Wtd</u>	<u>Avail</u>	Wtd	Avail	Wtd	<u>Avail</u>	<u>Wtd</u>	<u>Avail</u>	<u>Wtd</u>
Requisite skills in recruitment discpline	100.00	75.25	75.25	0.42	0.42	3.33	3.33	0.59	0.59	0.00	0.00	1.84	1.84	0.00	0.00	0.00	0.00
Total Weighted Availability			75.25		0.42		3.33		0.59		0.00		1.84		0.00		0.00
Current Utilization			60.00		20.00		20.00		0.00		0.00		0.00		0.00		0.00
Incumbents Total: 10			6		2		2		0		0		0		0		0
Binomial Probability Exact Binomial less than or equal to 0.0500			0.2182 No		1.0000 No		0.9963 No		0.9421 No		1.0000 No		0.8302 No		1.0000 No		1.0000 No

Faculty

Job Group: 41 - Special Ed & Teaching

Factor	Weight	То	tal	Тс	otal	Bl	ack	As	ian	Na	tive	Hisp	oanic	Pac	cific	Twe	o or
		Fen	nale	Mind	orities					Ame	rican			Islar	nder	more	e races
		<u>Avail</u>	Wtd	<u>Avail</u>	<u>Wtd</u>	<u>Avail</u>	<u>Wtd</u>	Avail	<u>Wtd</u>	<u>Avail</u>	<u>Wtd</u>	<u>Avail</u>	<u>Wtd</u>	<u>Avail</u>	<u>Wtd</u>	<u>Avail</u>	<u>Wtd</u>
Requisite skills in recruitment discpline	100.00	78.85	78.85	1.54	1.54	1.15	1.15	0.77	0.77	1.15	1.15	0.77	0.77	0.00	0.00	0.00	0.00
Total Weighted Availability			78.85		1.54		1.15		0.77		1.15		0.77		0.00		0.00
Current Utilization			75.00		25.00		0.00		0.00		0.00		25.00		0.00		0.00
Incumbents Total: 4			3		1		0		0		0		1		0		0
Binomial Probability Exact Binomial less than or equal to 0.0500			0.6135 No		0.9986 No		0.9546 No		0.9696 No		0.9546 No		0.9996 No		1.0000 No		1.0000 No

Faculty

Job Group: 42 - Civil Engineering

Factor	Weight	To	tal	Та	otal	Bla	ack	As	ian	Na	tive	Hisp	anic	Pac	ific	Tw	o or
		Ferr	nale	Mind	orities					Ame	rican			Islar	nder	more	races
		<u>Avail</u>	Wtd	<u>Avail</u>	<u>Wtd</u>	<u>Avail</u>	Wtd	<u>Avail</u>	<u>Wtd</u>								
Requisite skills in recruitment discpline	100.00	29.79	29.79	0.00	0.00	0.86	0.86	2.50	2.50	0.00	0.00	1.30	1.30	0.00	0.00	0.00	0.00
Total Weighted Availability			29.79		0.00		0.86		2.50		0.00		1.30		0.00		0.00
Current Utilization			11.11		55.56		0.00		55.56		0.00		0.00		0.00		0.00
Incumbents Total: 9			1		5		0		5		0		0		0		0
Binomial Probability Exact Binomial less than or equal to 0.0500			0.1997 No		1.0000 No		0.9249 No		1.0000 No		1.0000 No		0.8893 No		1.0000 No		1.0000 No

Faculty

Job Group: 43 - Construction Engineering Tech

Factor	Weight	То	tal	Тс	otal	Bl	ack	As	ian	Na	tive	Hisp	anic	Pac	cific	Two	o or
		Fen	nale	Mind	orities					Ame	rican			Islar	nder	more	races
		<u>Avail</u>	Wtd	<u>Avail</u>	<u>Wtd</u>	Avail	<u>Wtd</u>	<u>Avail</u>	<u>Wtd</u>	<u>Avail</u>	<u>Wtd</u>	Avail	Wtd	<u>Avail</u>	<u>Wtd</u>	<u>Avail</u>	<u>Wtd</u>
Requisite skills in recruitment discpline	100.00	28.76	28.76	0.54	0.54	6.18	6.18	4.84	4.84	0.27	0.27	11.29	11.29	0.00	0.00	0.00	0.00
Total Weighted Availability			28.76		0.54		6.18		4.84		0.27		11.29		0.00		0.00
Current Utilization			25.00		0.00		0.00		0.00		0.00		0.00		0.00		0.00
Incumbents Total: 4			1		0		0		0		0		0		0		0
Binomial Probability Exact Binomial less than or equal to 0.0500			0.6734 No		0.9787 No		0.7747 No		0.8201 No		0.9893 No		0.6193 No		1.0000 No		1.0000 No

Faculty

Job Group: 44 - Elect, Electronics & Comm Engr

Factor	Weight	То	tal	Тс	otal	Bl	ack	As	ian	Na	tive	Hisp	anic	Pac	cific	Two	o or
		Fen	nale	Mind	orities					Ame	rican			Islar	nder	more	races
		<u>Avail</u>	Wtd	<u>Avail</u>	<u>Wtd</u>	<u>Avail</u>	<u>Wtd</u>	<u>Avail</u>	<u>Wtd</u>	<u>Avail</u>	Wtd	Avail	Wtd	<u>Avail</u>	<u>Wtd</u>	<u>Avail</u>	<u>Wtd</u>
Requisite skills in recruitment discpline	100.00	18.35	18.35	0.04	0.04	0.92	0.92	4.40	4.40	0.04	0.04	1.68	1.68	0.00	0.00	0.00	0.00
Total Weighted Availability			18.35		0.04		0.92		4.40		0.04		1.68		0.00		0.00
Current Utilization			12.50		50.00		12.50		37.50		0.00		0.00		0.00		0.00
Incumbents Total: 8			1		4		1		3		0		0		0		0
Binomial Probability Exact Binomial less than or equal to 0.0500			0.5526 No		1.0000 No		0.9977 No		0.9998 No		0.9971 No		0.8729 No		1.0000 No		1.0000 No

Faculty

Job Group: 45 - Mechanical Engineering

Factor	Weight	То	tal	Та	otal	Bl	ack	As	ian	Na	tive	Hisp	banic	Pac	ific	Tw	o or
		Fen	nale	Mind	orities					Ame	rican			Islar	nder	more	races
		<u>Avail</u>	Wtd	<u>Avail</u>	Wtd	<u>Avail</u>	Wtd	<u>Avail</u>	<u>Wtd</u>	<u>Avail</u>	Wtd	<u>Avail</u>	<u>Wtd</u>	<u>Avail</u>	<u>Wtd</u>	<u>Avail</u>	<u>Wtd</u>
Requisite skills in recruitment discpline	100.00	19.07	19.07	0.00	0.00	1.12	1.12	3.45	3.45	0.00	0.00	3.08	3.08	0.00	0.00	0.00	0.00
Total Weighted Availability			19.07		0.00		1.12		3.45		0.00		3.08		0.00		0.00
Current Utilization			8.33		50.00		0.00		50.00		0.00		0.00		0.00		0.00
Incumbents Total: 12			1		6		0		6		0		0		0		0
Binomial Probability Exact Binomial less than or equal to 0.0500			0.3023 No		1.0000 No		0.8741 No		1.0000 No		1.0000 No		0.6870 No		1.0000 No		1.0000 No

Faculty

Job Group: 46 - Industrial Engineering

Factor	Weight	To	tal	Тс	otal	Bl	ack	As	ian	Na	tive	Hisp	anic	Pac	ific	Two	o or
		Ferr	nale	Mind	orities					Ame	rican			Islar	nder	more	races
		<u>Avail</u>	Wtd	<u>Avail</u>	<u>Wtd</u>	<u>Avail</u>	Wtd	<u>Avail</u>	<u>Wtd</u>								
Requisite skills in recruitment discpline	100.00	34.07	34.07	0.00	0.00	2.70	2.70	1.96	1.96	0.00	0.00	1.23	1.23	0.00	0.00	0.00	0.00
Total Weighted Availability			34.07		0.00		2.70		1.96		0.00		1.23		0.00		0.00
Current Utilization			0.00		75.00		0.00		75.00		0.00		0.00		0.00		0.00
Incumbents Total: 4			0		3		0		3		0		0		0		0
Binomial Probability Exact Binomial less than or equal to 0.0500			0.1890 No		1.0000 No		0.8964 No		1.0000 No		1.0000 No		0.9519 No		1.0000 No		1.0000 No

Faculty

Job Group: 47 - Mechatronics & Robotics Engr

Factor	Weight	То	tal	Та	tal	Bl	ack	As	ian	Na	tive	Hisp	anic	Pac	ific	Two	oor
		Ferr	nale	Mino	orities					Ame	rican			Islar	der	more	races
		<u>Avail</u>	<u>Wtd</u>														
Requisite skills in recruitment discpline	100.00	8.20	8.20	0.00	0.00	1.64	1.64	1.64	1.64	0.00	0.00	4.92	4.92	0.00	0.00	0.00	0.00
Total Weighted Availability			8.20		0.00		1.64		1.64		0.00		4.92		0.00		0.00
Current Utilization			#N/A														
Incumbents #N/A			#N/A														
Binomial Probability			#N/A														
Exact Binomial less than or equal to 0.0500			#N/A														

Faculty

Job Group: 48 - Computer Science

Factor	Weight	То	tal	Та	tal	Bla	ack	As	ian	Na	tive	Hisp	panic	Pac	cific	Tw	o or
		Fen	nale	Mind	orities					Ame	rican			Islar	nder	more	races
		<u>Avail</u>	Wtd	<u>Avail</u>	Wtd	<u>Avail</u>	<u>Wtd</u>	Avail	<u>Wtd</u>	<u>Avail</u>	<u>Wtd</u>	Avail	<u>Wtd</u>	<u>Avail</u>	<u>Wtd</u>	<u>Avail</u>	<u>Wtd</u>
Requisite skills in recruitment discpline	100.00	22.10	22.10	0.07	0.07	3.00	3.00	4.93	4.93	0.07	0.07	2.06	2.06	0.13	0.13	0.00	0.00
Total Weighted Availability			22.10		0.07		3.00		4.93		0.07		2.06		0.13		0.00
Current Utilization			22.22		55.56		0.00		33.33		0.00		11.11		0.00		11.11
Incumbents Total: 9			2		5		0		3		0		1		0		1
Binomial Probability Exact Binomial less than or equal to 0.0500			0.6814 No		1.0000 No		0.7605 No		0.9994 No		0.9940 No		0.9861 No		0.9881 No		1.0000 No

Faculty

Job Group: 49 - Nursing, Admin, Rsrch, Clin

Factor	Weight	То	tal	Тс	otal	Bl	ack	As	ian	Na	tive	Hisp	anic	Pac	ific	Tw	o or
		Fen	nale	Mine	orities					Ame	rican			Islar	nder	more	races
		<u>Avail</u>	Wtd	<u>Avail</u>	Wtd	<u>Avail</u>	Wtd	Avail	Wtd	<u>Avail</u>	Wtd	<u>Avail</u>	Wtd	<u>Avail</u>	<u>Wtd</u>	<u>Avail</u>	Wtd
Requisite skills in recruitment discpline	100.00	88.84	88.84	0.32	0.32	2.10	2.10	0.89	0.89	0.08	0.08	0.89	0.89	0.16	0.16	0.00	0.00
Total Weighted Availability			88.84		0.32		2.10		0.89		0.08		0.89		0.16		0.00
Current Utilization			94.12		29.41		17.65		5.88		0.00		5.88		0.00		0.00
Incumbents Total: 17			16		5		3		1		0		1		0		0
Binomial Probability Exact Binomial less than or equal to 0.0500			0.8661 No		1.0000 No		0.9996 No		0.9902 No		0.9863 No		0.9902 No		0.9729 No		1.0000 No